





Reliable Solutions



Eaton Industrial Hose offers dependable parts and solutions to optimize Performance.

When you work with Eaton, you can count on a comprehensive range of products that are designed for harsh and hazardous operating environments that are part of the day-to-day requirements of your industry. Eaton delivers safe and reliable products to help sustain mission-critical systems working every hour of every day.

- Dependable Solutions to Drive Your Performance
- Innovation to Take on the Toughest Challenges









Reliable Solutions



Eaton Industrial Hose offers dependable parts and solutions to optimize Performance.

When you work with Eaton, you can count on a comprehensive range of products that are designed for harsh and hazardous operating environments that are part of the day-to-day requirements of your industry. Eaton delivers safe and reliable products to help sustain mission-critical systems working every hour of every day.

- Dependable Solutions to Drive Your Performance
- Innovation to Take on the Toughest Challenges



Reliable Solutions Service

Eaton Industrial Hose—Markets

Construction Industry



Chemical Plants



Mining



Oil & Gas Exploration



Steel Mill



Food and Beverage Industry



Tank Truck



Petrochemical



Applications

- Air transfer
- Cement transfer/ placement
- Chemical transfer
- Food transfer
- Beverage dispensing
- Washdown applications
- LPG transfer
- Nitrogen transfer
- Hot air blower
- Dry material & bulk transfer
- Mud suction & discharge
- Frac application
- Oil transfer
- Gasoline dispensing
- Steam transfer
- Hydrocarbon drain
- Water suction & discharge


...and many more!

Eaton Industrial Hose

Part Number Nomenclature

A hose part number is composed of several different elements, all combined to make the final number. The following is a diagram of an example hose part number and the elements that go into creating that number.

New Eaton Part Numbers



Hose Type

The hose number is simply the type of hose you wish to order. Hose numbers are found at the top of each page within the hose section of the catalog.

Hose Size

These are two digits after the base hose number. The hose size code follows industry standards.

Metric equivalents are found with the hose specification charts on each hose page within the hose section of the catalog.

Hose Length

The hose length is indicated in feet. Metric equivalents are found in the length section of the hose specification charts.

Old Eaton Part Numbers

	H 0 5 2 3	3 2	GN-XXX
Hose Type			
Hose Size			
Hose Color			
Hose Length M40 = 40 meters			
100 = 100 ft			

Eaton Industrial Hose Products

Air and Multipurpose High Pressure 8.5 -8.8 Medium Pressure 8.9 -8.11 Low Working Pressure 8.12 -8.18 General Air and Water 8.19 -8.22 Specialty 8.23 -8.24 Cement, Plaster and Grout Cement and Concrete C.4 -C.6 Dry Bulk C.7 -C.8 Chamical Suction and Discharge 0.6 -D.18 Discharge 0.19 -D.20 Specialty 0.21 -D.22 Food and Beverage Food Suction & Discharge E.4 -E.6 Beverage Suction & Discharge E.7 -E.9 Beverage Discharge E.7 -E.9 Beverage Discharge E.10 E.12 Dry Bulk Discharge E.10 E.12 Material Handling Full F.12 E.13 Glasseous LPG F.4 -F.5 Material Handling Surry and Abrasive Resistant G.4 -G.13 Sandblast G.16 G.17	Table of Contents	Section	Pages
Modium Pressure	Introduction		A-2 – A-12
Low Working Pressure B-12 - B-18 General Air and Water B-19 - B-22 Specialty B-23 - B-24 Specialty B-25 - B-26 Specialty B-26 - B-18 Specialty B-26 - B-26 Specialty B-26 -	Air and Multipurpose	High Pressure	B-5 - B-8
General Air and Water B-19 - B-22 B-2		Medium Pressure	B-9 - B-11
Specialty S-23 S-24 S-24 S-24 S-26 S-		Low Working Pressure	B-12 - B-18
Cement, Plaster and Grout Cement and Concrete C.4 C-6 Dry Bulk C.7 -C-8 Chemical Suction and Discharge D.6 -D-18 Discharge D.19 -D-20 Specialty D-21 -D-20 Food and Beverage Food Suction & Discharge E-4 -E-6 Beverage Suction & Discharge E-7 -E-9 Beverage Discharge E-10 -E-12 Dry Bulk Discharge E-13		General Air and Water	B-19 - B-22
Dry Bulk C.7 C-8		Specialty	B-23 - B-24
Chemical Suction and Discharge D-6 −D-18 Discharge D-19 −D-20 Specialty D-21 −D-22 Food and Beverage Food Suction & Discharge E-4 −E-6 Beverage Suction & Discharge E-7 −E-9 Beverage Discharge E-10 −E-12 Cleaning Service E-14 −E-17 Cleaning Service E-14 −E-17 Gaseous LPG F-4 −F-5 Meterial Handling Slurry and Abrasive Resistant G-4 −G-5 Dry Material G-6 −G-15 Dry Material G-6 −G-15 Suction and Discharge H-4 −H-5 Discharge H-9 −H-8 Potable Water H-10 −D-18 Petroleum Dock L-4 −H-8 Discharge H-6 −H-8 Speciality Fire Fighting J-4 Speciality Free Fighting J-4 Mater M-10 H-1	Cement, Plaster and Grout	Cement and Concrete	C-4 - C-6
Discharge D-19 D-20 D-		Dry Bulk	C-7 – C-8
Specialty D-21 D-22	Chemical	Suction and Discharge	D-6 – D-18
Food and Beverage Food Suction & Discharge E-4 −E-6 Beverage Suction & Discharge E-7 −E-9 Beverage Discharge E-10 −E-12 Dry Bulk Discharge E-13 □ Cleaning Service E-14 −E-17 Material Handling Slurry and Abrasive Resistant G-4 −F-5 Material Handling Slurry and Abrasive Resistant G-4 −G-5 Discharge H-4 −H-5 Sandblast G-16 −G-17 Discharge H-4 −H-5 Suction and Discharge H-6 −H-8 Discharge H-9 −H-9 Potable Water H-10 −H-10 Petroleum Dock L-4 Specialty Fire Fighting J-4 Specialty Fire Fighting J-4 Steel Mill J-5 −J-7 Road Construction J-8 −J-10 Steam Specialized J-1 −J-13 Steam Steam Hose		Discharge	D-19 – D-20
Beverage Suction & Discharge E-7 E-9 Beverage Discharge E-10 E-12 Dry Bulk Discharge E-13 Cleaning Service E-14 E-17 Gaseous LPG F-4 F-5 Material Handling Slurry and Abrasive Resistant G-4 G-5 Dry Material G-6 G-15 Sandblast G-16 G-17 Discharge H-4 H-5 Discharge H-6 H-8 Discharge H-6 H-8 Discharge H-10 Potable Water H-10 Discharge L-16 I-18 Specialty Fire Fighting J-4 Steel Mill J-5 Welding J-6 J-7 Road Construction J-8 J-10 Specialized J-11 J-13 Steam Steam Hose K-6 K-15 Nater Gaser Cleaning L-21 L-23 Couplings General Information General Hose		Specialty	D-21 – D-22
Beverage Discharge E-10 E-12	Food and Beverage	Food Suction & Discharge	E-4 – E-6
Dry Bulk Discharge E-13 Cleaning Service E-14 E-17		Beverage Suction & Discharge	E-7 – E-9
Cleaning Service E-14 E-17 E-18 E-14 E-17 E-18 E-14 E-17 E-18 E-		Beverage Discharge	E-10 – E-12
Gaseous LPG F-4 -F-5 Material Handling Slurry and Abrasive Resistant G-4 -G-5 Dry Material G-6 -G-15 Sandblast G-16 -G-17 Dil and Gas Exploration Frac and Well Service H-4 -H-5 Suction and Discharge H-6 -H-8 Discharge H-9		Dry Bulk Discharge	E-13
Material Handling Slurry and Abrasive Resistant G-4 G-5 G-6-15 Dry Material G-6 G-6-15 Sandblast G-16 G-77 Dil and Gas Exploration Frac and Well Service H-4 G-H-8 Discharge H-5 G-H-8 H-6 G-H-8 Potable Water H-10 G-15 G-15 G-15 G-15 G-15 G-15 G-15 G-15		Cleaning Service	E-14 – E-17
Dry Material G-6 G-15 Sandblast G-16 G-17 G-17	Gaseous	LPG	F-4 - F-5
Sandblast G-16 - G-17 Dil and Gas Exploration Frac and Well Service H-4 - H-5 Suction and Discharge H-6 - H-8 Discharge H-10 Potable Water H-10 Potable Water I-4 Section and Discharge I-5 - I-15 Discharge I-16 - I-18 Specialty Fire Fighting J-4 Steel Mill J-5 Welding J-6 - J-7 Road Construction J-8 - J-10 Specialized J-11 - J-13 Steam Steam Hose K-6 - K-15 Water Suction and Discharge L-5 - L-9 Discharge L-10 - L-17 Specialty L-18 - L-20 Specialty L-18 - L-20 Sewer Cleaning L-21 - L-23 Couplings General Information O-2 - O-19 Index O-20	Material Handling	Slurry and Abrasive Resistant	G-4 – G-5
Dil and Gas Exploration Frac and Well Service H-4 −H-5 Suction and Discharge H-6 −H-8 Discharge H-9 −H-10 Potable Water H-10 − Petroleum Dock I-4 − Suction and Discharge I-5 −I-15 − − Discharge I-16 −I-18 − <td></td> <td>Dry Material</td> <td>G-6 – G-15</td>		Dry Material	G-6 – G-15
Suction and Discharge H-6 -H-8		Sandblast	G-16 – G-17
Discharge	Oil and Gas Exploration	Frac and Well Service	H-4 – H-5
Potable Water		Suction and Discharge	H-6 – H-8
Petroleum Dock I-4 Suction and Discharge I-5 -I-15 Discharge I-16 -I-18 Specialty Fire Fighting J-4 Steel Mill J-5 Welding J-6 -J-7 Road Construction J-8 -J-10 Specialized J-11 -J-13 Steam Steam Hose K-6 -K-15 Water Suction and Discharge L-5 -L-9 Discharge L-10 -L-17 Specialty L-18 -L-20 Sewer Cleaning L-21 -L-23 Couplings General Information M-1 -M-8 Chemical Resistance N-1 -N-12 General Information General Hose Information O-2 -O-19 Index O-20 -O-19		Discharge	H-9
Suction and Discharge 1-5		Potable Water	H-10
Discharge I-16	Petroleum	Dock	I-4
Fire Fighting J-4 Steel Mill J-5 Welding J-6 -J-7 Road Construction J-8 -J-10 Specialized J-11 -J-13 Steam Steam Hose K-6 -K-15 Water Suction and Discharge L-5 -L-9 Discharge L-10 -L-17 Specialty L-18 -L-20 Sewer Cleaning L-21 -L-23 Couplings General Information M-1 -M-8 Chemical Resistance N-1 -N-12 General Information General Hose Information O-2 -O-19 Index O-20		Suction and Discharge	I-5 – I-15
Steel Mill J-5 Welding J-6 -J-7 Road Construction J-8 -J-10 Specialized J-11 -J-13 Steam Steam Hose K-6 -K-15 Water Suction and Discharge L-5 -L-9 Discharge L-10 -L-17 Specialty L-18 -L-20 Sewer Cleaning L-21 -L-23 Couplings General Information M-1 -M-8 Chemical Resistance N-1 -N-12 General Information General Hose Information O-2 -O-19 Index O-20		Discharge	I-16 – I-18
Welding J-6 - J-7 Road Construction J-8 - J-10 Specialized J-11 - J-13 Steam Steam Hose K-6 - K-15 Water Suction and Discharge L-5 - L-9 Discharge L-10 - L-17 Specialty L-18 - L-20 Sewer Cleaning L-21 - L-23 Couplings General Information M-1 - M-8 Chemical Resistance N-1 - N-12 General Information General Hose Information 0-2 - 0-19 Index 0-20	Specialty	Fire Fighting	J-4
Road Construction J-8 - J-10		Steel Mill	J-5
Specialized J-11 - J-13 Steam Steam Hose K-6 - K-15 Water Suction and Discharge L-5 - L-9 Discharge L-10 - L-17 Specialty L-18 - L-20 Sewer Cleaning L-21 - L-23 Couplings General Information M-1 - M-8 Chemical Resistance N-1 - N-12 General Information O-2 - O-19 Index O-20		Welding	J-6 – J-7
Steam Steam Hose K-6 - K-15 Water Suction and Discharge L-5 -L-9 Discharge L-10 -L-17 Specialty L-18 -L-20 Sewer Cleaning L-21 -L-23 Couplings General Information M-1 -M-8 Chemical Resistance N-1 -N-12 General Information O-2 -O-19 Index O-20		Road Construction	J-8 – J-10
Water Suction and Discharge L-5 -L-9 Discharge L-10 -L-17 Specialty L-18 -L-20 Sewer Cleaning L-21 -L-23 Couplings General Information M-1 -M-8 Chemical Resistance N-1 -N-12 General Information O-2 -O-19 Index O-20		Specialized	J-11 – J-13
Discharge	Steam	Steam Hose	K-6 – K-15
Specialty L-18 - L-20 Sewer Cleaning L-21 - L-23 Couplings General Information M-1 - M-8 Chemical Resistance N-1 - N-12 General Information General Hose Information O-2 - O-19 Index O-20	Water	Suction and Discharge	L-5 – L-9
Sewer Cleaning L-21 - L-23 Couplings General Information M-1 - M-8 Chemical Resistance N-1 - N-12 General Information General Hose Information O-2 - O-19 Index O-20		Discharge	L-10 –L-17
Couplings General Information M-1 - M-8 Chemical Resistance N-1 - N-12 General Information General Hose Information O-2 - O-19 Index O-20		Specialty	L-18 – L-20
Chemical Resistance N-1 - N-12 General Information General Hose Information O-2 - O-19 Index O-20 - O-20		Sewer Cleaning	L-21 – L-23
General Information General Hose Information O-2 - 0-19 Index O-20	Couplings General Information		M-1 – M-8
Index O-20	Chemical Resistance		N-1 – N-12
	General Information	General Hose Information	0-2 -0-19
Ferms and Conditions P-1		Index	O-20
	Terms and Conditions		P-1

Eaton Industrial Hose

Page	Hose	Description
Air and	d Multipurpose	
B-5	H6009	BULLDOG GOLD™
B-6	H6008	BULLDOG YELLOW JACK™
B-7	EHA500	High Pressure Air
B-8	H9622	Contractors Air
B-9	H6002	BULLDOG™ Air
B-10	EHA502	Heavy Duty Air
B-11	EHA501	Medium Duty Air
B-12	H9949	SHOCK-SAFE™
B-13	H1776 & H177	PERFECTION™ 300
B-14	H115 & H116	PERFORMER II™
B-15	H201	EASY COUPLE™
B-16	H265	ULTRAFORCE™
B-17	H275	POLYFORCE IITM
B-18	H1812	INDUSTRIAL AIR/WATER
B-19	H1981 & H1982	MARATHONER™ Non-Conductive
B-20	H0105	BOSFLEX™ A/W
B-21	H0106	BOSFLEX™ A/W
B-22	H1987	Contractors Water
B-23	EHW028	Heavy Duty MSHA Mine Spray
B-24	H1571	Mineforce
Cemer	nt, Plaster and Grou	t
C-4	EHK007	MARAUDER™ Heavy Duty Concrete Pumping
C-5	EHK007 Coupling	Concrete Pumping Couplings
C-6	EHK006	MARAUDER™ Heavy Duty Plaster & Grout Spraying
C-7	EHK002	Dry Bulk Suction & Discharge
		Dry Bank Gaotion & Diconargo
C-8	EHK016	Dry Bulk Discharge
C-8 Chemi		
Chemi	cal	Dry Bulk Discharge ARMORCAT™ Corrugated
Chemi D-6	cal H0060	Dry Bulk Discharge ARMORCAT™ Corrugated Petrochemical
Chemi D-6 D-7	cal H0060 H0554	Dry Bulk Discharge ARMORCAT™ Corrugated Petrochemical ARMORCAT™ Petrochemical
D-6 D-7 D-8	cal H0060 H0554 H0599	Dry Bulk Discharge ARMORCAT™ Corrugated Petrochemical ARMORCAT™ Petrochemical CHEMCAT™ Corrugated Petrochemical
D-6 D-7 D-8 D-9	H0060 H0554 H0599 H0523	Dry Bulk Discharge ARMORCAT™ Corrugated Petrochemical ARMORCAT™ Petrochemical CHEMCAT™ Corrugated Petrochemical CHEMCAT™ Petrochemical Corrugated UHMW-PE
D-6 D-7 D-8 D-9 D-10	H0060 H0554 H0599 H0523 EHC005	Dry Bulk Discharge ARMORCAT™ Corrugated Petrochemical ARMORCAT™ Petrochemical CHEMCAT™ Corrugated Petrochemical CHEMCAT™ Petrochemical Corrugated UHMW-PE Suction & Discharge
D-6 D-7 D-8 D-9 D-10 D-11	H0060 H0554 H0599 H0523 EHC005	Dry Bulk Discharge ARMORCAT™ Corrugated Petrochemical ARMORCAT™ Petrochemical CHEMCAT™ Corrugated Petrochemical CHEMCAT™ Petrochemical Corrugated UHMW-PE Suction & Discharge UHMW-PE Suction & Discharge
D-6 D-7 D-8 D-9 D-10 D-11 D-12	H0060 H0554 H0599 H0523 EHC005 EHC004	Dry Bulk Discharge ARMORCAT™ Corrugated Petrochemical ARMORCAT™ Petrochemical CHEMCAT™ Corrugated Petrochemical CHEMCAT™ Petrochemical Corrugated UHMW-PE Suction & Discharge UHMW-PE Suction & Discharge COUGAR™ Corrugated

Page	Hose	Description
D-16	EHC002	Flat Corrugated Chemical Suction & Discharge
D-17	EHC001	Chemical Suction & Discharge
D-18	H0345	TIGER™ Chemical Suction & Discharge
D-19	H9699	ALLEYCAT™ Hot Liquid
D-20	H0346	LEOPARD™ Chemical Discharge
D-21	H1941 & H1942	NYALL™
D-22	H1561	CHEMFORCE™
Food a	nd Beverage	
E-4	H0350	LION™ Food Transfer
E-5	H0384	Grey Food Transfer
E-6	EHF002	Liquid Food Suction & Discharge
E-7	EHF021	Flat Corrugated Alcohol Suction & Discharge
E-8	EHF020	Alcohol Suction & Discharge
E-9	EHB502 & EHB503	Medium Duty Beer/Wine Suction & Discharge
E-10	EHF006	Softwall Potable Water Discharge
E-11	H285	CLEARFORCE™ - R
E-12	H160	CLEARFORCE™ - NR
E-13	H0413	Dry Bulk Discharge
E-14	H1066	Creamery/Packaging Washdown
E-15	H9673	WASHDOWN™ 1250
E-16	H9610	WASHDOWN™ 1000
E-17	H1531	SUPRAFORCE™
Gaseou	ıs	
F-4	H900	UL LPG
F-5	EH920	2" UL LPG
Materia	al Handling	
G-4	EHM001-Coupling	Coupling and Gaskets
G-5	EHM001	Corrugated Dry Bulk Suction & Discharge
G-6	EHK004	Channeled Dry Bulk Suction & Discharge
G-7	EHK003	Corrugated Dry Bulk Suction & Discharge
G-8	EHK002	Dry Bulk Suction & Discharge
G-9	EHK010	Dry Bulk Suction & Discharge
G-10	EHK016	Dry Bulk Discharge
G-11	EHK001	Dry Bulk Flat Discharge
G-12	H0347	WILDCAT™ Dry Material
G-13	H0521	WILDCAT™ Heavy Duty Dry Material

Page	Hose	Description
G-14	H0319	WILDCAT™ Softwall Dry Material
G-15	H0349	WILDCAT™ Hot Air Transfer
G-16	H0034	WILDCAT™ Sandblast
G-17	EHC502	Sandblast 2-ply
	2110002	Gallablast 2 bly
Oil and	d Gas Exploration	
H-4	EHP001	BLACKCAT™ FRAC
H-5	H0377	Kelly Power Drilling
H-6	EHP007	Oilfield Suction
H-7	EHP009	Oilfield Vacuum
H-8	EHP002	Oilfield Mud Suction & Discharge
H-9	EHP003	Heavy Duty Liquid Mud Discharge
H-10	EHF006	Soft Wall Potable Water Discharge
Potrol	ouro.	
Petrole	eum	Light Duty Dock Oil
1-4	EHP506 & EHP507	Light Duty Dock Oil Suction & Discharge
I-5	H1193	ROYALFLEX™ Petroleum
I-6	EHP522	Heavy Duty Petroleum/Oil Suction & Discharge
I-7	H0327	JAGUAR™ Heavy Duty Petroleum Suction & Discharge
I-8	EHP502	High Pressure Petroleum/Oil Suction and Discharge
I-9	EHP521	PUMA™ Cold Temperature Suction and Discharge
I-10	EHP519	PUMA™ Flat Corrugated Suction and Discharge
I-11	H0363	PUMA™ Suction and Discharge
I-12	H0369	BOBCAT™ Corrugated Light Duty
I-13	EHP503	Flat Corrugated Tank Truck
I-14	EHP500	Petroleum/Oil Suction & Discharge
I-15	H0436	Light Duty Petroleum Suction & Discharge
I-16	EHP504	High Pressure Petroleum Discharge
I-17	EHP501	Petroleum/Oil Discharge
I-18	H901	BOSTON BULLDOG™ Fuel Oil
Specia	ilty	
J-4	H5751 & H5752	Chemical Booster
J-5	EHN004	Steel Mill Heavy Duty White Cooling Water Transfer
J-6	EHW505	Welding Rubberized Electrical Protection
J-7	EHW506	Welding Electrical Protection
J-8	H0372	BLACKCAT™ Hot Tar & Asphalt
J-9	H0616	BLACKCAT™ Corrugated Hot Tar & Asphalt

Page	Hose	Description
J-10	H9603	Hot Tar Pumping
J-11	EH066	Diesel Exhaust Fluid Dispensing
J-12	H969	Hydrocarbon Drain
J-13	H8811	Nitrogen
Steam		
K-6	EH084	STEAM SLAYER™
K-7	EH080 & EH081	STEAM SLAYER™
K-8	H0084	Concord Standard
K-9	H9568	Concord 250 Steam
K-10	H9682	Concord Steam Oil-Resistant
K-11	EHS001	Industrial Steam
K-12	H6027	200 L. L. Steam
K-13	H969	Hydrocarbon Drain
K-14	EJ Series Couplings	EJ Series Crimp Couplings
K-15	FK6496 & FK6500 Assemblies	Eaton Steam Hose Assemblies
Nater		
L-5	EHW030	OTTER™ PLUS Water Suction & Discharge
L-6	H0364	OTTER™ Water Suction & Discharge
L-7	EHW005	Flat Corrugated Water Suction & Discharge
L-8	EH360	Water Suction & Discharge
L-9	EHT005	Medium Duty Suction & Discharge
L-10	EHW029	OTTER™ Layflat Water Discharge
L-11	EHW003	Medium Duty Water Discharge
L-12	EHW001	Layflat Water Discharge
L-13	H0307 & H0379	LEADER™ Water Discharge
L-14	EHW012	Low Pressure Layflat Water Discharge
L-15	EHT305 & EHT306	Flame Resistant MSHA Flat Delivery
L-16	EHT303	Medium Duty Discharge
L-17	EHT301	Light Duty Discharge
L-18	H1196	ROYALFLEX™ Water
L-19	EHW028	Heavy Duty MSHA Mine Spray
L-20	H345	Pressure Washer
L-21	FC701	Eaton GATOR™ Hose
L-22	FC702	Eaton GATOR™ Hose
L-23	FC701 & FC702 Fittings	Permanent Fittings, Eaton GATOR™ Hose

New Hose Selection

Worksheet

Eaton recommends using the STAMPED process to aid in determining the correct hose and coupling for your application. This worksheet is designed to help you organize information for determining the best hose for a given application. The questions are based on the hose selection factors described in this catalog.

When selecting a hose, always use this worksheet

in conjunction with this catalog. Read all instructions concerning the hose you are selecting. If any questions arise contact Eaton Technical Support at 1-888-258-0222.

- S Size (I.D., O.D. and length)
- T Temperature of material conveyed and environmental
- A Application, the conditions of use
- M Material being conveyed, type and concentration
- P Pressure to which the assembly will be exposed
- **E Ends;** style, type, orientation, attachment methods, etc.
- D Delivery testing, quality, packaging, and delivery requirements

_	_	_	
4	c	:-	_
	-	ıZ	е

Flow (cubic feet per minute) requirements? See RMA Water Discharge table.	
Hose I.D. requirements given the flow requi	rements?
Pressure drop?	
Length requirements (excluding hose ends)?	
2. Temperature Temperature range of material to be transfe Min Max	rred? _ Average
	re range?
Cleaning temperature?	
3. Application If the application is new, what service is to be	pe performed?
4. Material: Compatibility & Environ	nent
Internal and external environment consideral being conveyed. External environment related Check all that apply. Abrasive materials (conveyants and external external external environment related Check all that apply. Abrasive materials (conveyants and external environment consideral external environment consideral external environment consideral external environment related external environment external environment consideral external environment consideral external environment consideral external environment related external environment external external external external external external external external environment external external external external environment external ext	tion. Internal environment relates to the material as to anything originating from outside the hose. Ozone Acids/caustics etc.) Animal fats (oils) Sparking or flames Cleaning with steam
Material to be transferred?	
Material concentration (%)?	
What hose cleaning solution(s) will be used?	

If you have any questions, please contact Eaton Technical Support at 1-888-258-0222.

S-	Size	5. Pressure & Suction								
_	(I.D., O.D. and length)	What working pressure is required?								
1 -	Temperature of material conveyed and environmental	Are pressure surges involved in this application? How high?								
A -	Application,	What safety factor is required?								
M -	the conditions of use Material being	Is this a suction application? What vacuum rating is required?								
	conveyed, type and concentration	6. Ends								
Р-	Pressure to which	End								
	the assembly will be exposed	Material								
E -	Ends; style, type, orientation, attachment	Attachment Method								
	methods, etc.	7. Delivery								
D -	Delivery testing, quality, packaging,	Oty. required Date required Pkg. requirements								
	and delivery requirements	Testing Required - No Yes If Yes, Type:								
		Certification Required - No Yes If Yes, Type:								
Spe	cial Requirements/Other	Information								
-	•	possess any of the following features:								
Brai	nding information needed o	n the hose?								
Cold	or coding?									
Any	special designations requir	ed by agencies or associations?								
Will	any regulatory agency appi	rovals be required? If yes, which one(s)?								
Nor	-conductive rubber needed	to prevent transmittal of electricity?								
Stat	ic wire or static-dissipating	tube to prevent static electricity buildup and discharge sparks?								
Pin-	pricked cover to resist blist	ering when transferring hot materials or air/gases under pressure?								
Abra	asion sleeve or guard?									
Hea	t shield?									
Sub	-zero exposure resistance?									
Spe	cial assembly requirements	.?								
Con	tinuous transfer service or	intermittent service?								
Flex	sibility: Do space restrictions	s exist where the hose will be used?								
Ben	d Radius: of the hose relati	ve to space in which hose will be used?								
	Extremely flexible	of the hose, how flexible will it need to be (check one)? Slightly flexible Not an issue handled during use, if all?								
	v important is the weight of Very important	f the hose going to be in this application (check one)? Slightly important Not an issue								
in th	sure to reference chemical co le Chemical Resistance Char ugh N-11.	ompatibility recommendations If you have any questions, please contact Eaton Technical Support at 1-888-258-0222.								

Application Data

Important Safety Information

Read this page before using any of the products/information in this catalog.

This catalog is designed to be used as a guide in selecting the proper hose for the applications listed herein. It contains many cautions, warnings, guidelines, and directions for the safe and proper use of Eaton Industrial hose. All these directions and footnotes should be read and understood before specifying or using any of these hoses.

Throughout this catalog, potentially harmful situations are highlighted with the following symbols.

This symbol is used to indicate imminently hazardous situations which, if not avoided, will result in serious injury or death.

This symbol is used to indicate potentially hazardous situations which, if not avoided, could result in serious injury or death.

This symbol is used to indicate potentially hazardous situations which, if not avoided, may result in property or equipment damage.

Some of the most common problems in the chemical hose industry result from improper hose and coupling selection, improper assembly techniques, failure to correctly inspect and test hose assemblies, and improper cleaning practices and hose assembly storage techniques.

In turn, these situations can lead to material leakage, spraying, spattering, end blow-offs, explosions, and other situations that may result in serious personal injury and property damage.

Personal injuries caused by improper hose assembly specification, installation, and usage could include cuts and abrasions, serious burns, irreparable eye damage, or even death. Therefore, for your safety and the safety of others working around you, Eaton strongly urges you to read and comply with all safety information printed in this publication.

warning: Failure to properly follow the manufacturer's recommended procedures for the care, maintenance and storage of a particular hose may result in its failure to perform in the manner intended and may result in serious injury, death, and damage to property.

warning: Testing can be dangerous and should be done only by trained personnel using proper tools and procedures. Failure to follow such procedures might result in serious injury, death, or damage to property.

Consult the coupling manufacturer to make sure you choose the correct coupling and proper assembly for the application, or contact Eaton Technical Support.

Before using any hose in this catalog, consult the safety section in this catalog and the guidelines on the Eaton web site for the most current information or contact for North America contact Eaton Technical Support 1-888-258-0222 for global support contact your local Eaton technical representative.

Selection of Hose

Selection of the proper Eaton Industrial hose for an application is essential to the proper operation and safe use of the hose and related equipment. Inappropriate hose selection may result in hose leakage, bursting, or other failure which may cause serious bodily injury or property damage from spraying fluids or flying projectiles. To avoid serious bodily injury or property damage resulting from selection of the wrong hose, you should carefully review the information in this catalog. Some of the factors to consider in proper hose selection are known as **STAMPED**:

- S Size (I.D., O.D. and length)
- **T Temperature** of material conveyed and environmental
- A Application, the conditions of use
- M Material being conveyed, type and concentration
- P Pressure to which the assembly will be exposed
- E Ends; style, type, orientation, attachment methods, etc.
- **D Delivery** testing, quality, packaging, and delivery requirements

These factors and the supplemental information contained in this catalog should be considered in selecting the proper hose for your application. If you have any questions regarding the proper hose for your application, please contact Eaton for North America contact Eaton Technical Support 1-888-258-0222 for global support contact your local Eaton technical representative.

Application Data

Important Safety Information

Proper Selection of Hose Ends

Selection of the proper Eaton Industrial hose end or coupling is essential to the proper operation and safe use of hose assemblies and related equipment. Inadequate attention to the selection of the end fittings may result in hose leakage, bursting, or other failure which may cause serious bodily injury or property damage from spraying fluids or flying projectiles. In order to avoid serious bodily injury or property damage resulting from selection of an incompatible hose end or coupling, you should carefully review the information in this catalog. Some of the factors which are involved in the selection of the proper hose couplings are:

- fluid compatibility
- temperature
- installation design
- hose size
- corrosion requirements
- fluid conveyed

The given hose and hose end selection factors and the other information contained in this catalog should be considered by you in selecting the proper hose end fitting for your application.

If you have any questions regarding the use of hose/ hose ends, for North America contact Eaton Technical Support 1-888-258-0222 for global support contact your local Eaton technical representative.

Hose Installation

Proper installation is essential to the proper operation and safe use of the hose assembly and related equipment.

Improper hose assembly installation may result in serious injury or property damage caused by spraying fluids or flying projectiles. In order to avoid serious bodily injury or property damage resulting from improper hose assembly installation carefully review the information in this catalog. Some of the factors to be considered when installing a hose assembly are:

- hose elongation or contraction
- proper bend radius/ hose routing under pressure
- elbows and adapters to relieve strain
- protection from rubbing or abrasion high temperature sources
- protection against excessive movement
- twisting from pressure spikes/surges

These hose assembly installation factors and the other information in this catalog should be considered by you before installing the hose assembly. If you have any questions regarding proper hose installation, for North America contact Eaton Technical Support 1-888-258-0222 for global support contact your local Eaton technical representative.

Hose Maintenance

Proper maintenance of the hose is essential to the safe use of the hose and related equipment. Hose should be stored in a dry place. Hose should also be visually inspected. Any hose that has a cut or gouge in the cover that exposes the reinforcement should be retired from service. Hoses should also be inspected for kinking or broken reinforcement. If the outside diameter of the hose is reduced by 20% or more, the hose should be repaired or removed from service. Inadequate attention to hose maintenance may result in hose leakage, bursting, or other failure which may cause serious bodily injury or property damage from spraying fluids, flying projectiles, or other substances.

WARNING: Eaton industrial hose. should be used only with compatible/ approved fittings and assembly equipment. Do not combine or use Aeroquip or Weatherhead fittings and assembly equipment with each other, i.e. Aeroquip fittings with Weatherhead assembly equipment, or with hose, hose fittings or assembly equipment supplied by another manufacturer. Eaton hereby disclaims any obligation or liability (including incidental and consequential damages) arising from breach or contract, warranty, or tort (under negligence or strict liability theories) should Aeroquip or Weatherhead hose fittings or assembly equipment be used interchangeably or with any fittings or assembly equipment supplied by another manufacturer, or in the event that product instructions for each specified hose assembly are not followed.

Important — User Responsibility

The user should carefully observe the precautions listed in this catalog or brochure, including the recommendations on the selection of hose and fittings on the relevant pages on fluid compatibility. In addition, care should be taken not to exceed the minimum bend radius listed for each hose size and type in the hose section. Maximum operating pressure should not exceed pressures listed in the hose data. Instructions for assembling fittings to different hose should be followed carefully to ensure the performance of the completed assembly.

warning Application considerations must be observed in selecting appropriate components for the application of these products contained herein. The failure to follow the recommendations set forth in this catalog may result in an unstable application which may result in serious personal injury or property damage.

warning Eaton or any of its affiliates or subsidiaries shall not be subject to and disclaims any obligations or liabilities (including but not limited to all consequential, incidental and contingent damages) arising from tort claims (including without limitation negligence and strict liability) or other theories of law.

Failure to follow these processes and product instructions and limitations could lead to premature hose assembly failures resulting in property damage, serious injury or death.

Product Warranty

The Eaton Hydraulics warranty policy is located at www.hydraulics.eaton.com/warranty

High Pressure
H6009 BULLDOG GOLD™
H6008 BULLDOG YELLOW JACK™B-
EHA500 High Pressure Air
H9622 Contractors Air
Medium Pressure
H6002 BULLDOG™ Air
EHA502 Heavy Duty Air
EHA501 Medium Duty Air
Low Working Pressure
H9949 SHOCK-SAFE™
H1776 & H1777 PERFECTION™ 300
H115 & H116 PERFORMER II™
H201 EASY COUPLE™B-1
H265 ULTRAFORCE™
H275 POLYFORCE II™B-1
H1812 Industrial Air/ WaterB-18

General Air and Water

H1981 & H1982 MARATHONER™, Non-Conductive	B-19
H0105 BOSFLEX™ A/W	B-20
H0106 BOSFLEX™ A/W	B-21
H1987 Contractors Water	B-22
Specialty	
EHW028 Heavy Duty MSHA Mine Spray	B-23
H1571 Mineforce	B-24



High Pressure

H6009 BULLDOG GOLD™



Application: Air-operated equipment, boring and mining

Tube: Nitrile (RMA Class A)

Reinforcement: 1-, 2- and 3-wire braid

Cover: Pin-picked Carboxylated nitrile

Temp: -40°C to +121°C (-40°F to +250°F)

Pressure: 35-70 bar / 500-1000 psi

H6008 BULLDOG YELLOW JACK™



Application: Power drills, boring, mining and air-operated equipment

Tube: Vinyl nitrile, (RMA Class A)
Reinforcement: 1-, 2- & 3-wire braid
Cover: Neoprene MSHA approved
Temp: -40°C to +93°C, (-40°F to +200°F)
Pressure: 28-103 bar / 400-1500 psi

EHA500 High Pressure Air



Application: High-pressure air Tube: Oil-resistant nitrile blend Reinforcement: High-tensile steel wire Cover: Synthetic rubber Temp: -40°C to +93°C, (-40°F to +200°F)

Pressure: 41 bar / 600 psi

H9622 Contractors Air



Application: Power drills, boring, mining and air-operated equipment

Tube: Nitrile (RMA Class A)
Reinforcement: 1- & 2-wire braid
Cover: Neoprene

Temp: -40°C to +93°C, (-40°F to +200°F) **Pressure:** 35-70 bar / 500-1000 psi

Medium Pressure

H6002 BULLDOG™ Air



Application: Power drills, boring, mining and air-operated equipment

Tube: Nitrile

Reinforcement: 2-fiber braid or fiber ply Cover: Neoprene or vinyl nitrile Temp: -40°C to +93°C, (-40°F to +200°F) Pressure: 13,8-28,0 bar / 200-400 psi

EHA502 Heavy Duty Air



Application: Heavy-duty air **Tube:** Synthetic rubber

Reinforcement: High-tensile synthetic textile

Cover: Synthetic rubber

Temp: -25°C to +70°C, (13°F to +158°F)

Pressure: 28 bar / 400 psi

EHA501 Medium Duty Air



Application: Medium-duty air service

Tube: Synthetic rubber

Reinforcement: High-tensile synthetic textile

Cover: Synthetic rubber

Temp: -25°C to +70°C, (13°F to +158°F)

Pressure: 20,7 bar / 300 psi

Low Working Pressure

H9949 SHOCK-SAFE™



Application: Air and water transfer where hose must be non-conductive

Tube: Nitrile (non-conductive)
Reinforcement: 2-fiber braid
Cover: Vinyl nitrile (non-conductive)
Temp: -40°C to +82°C, (-40°F to +180°F)

Pressure: 19 bar / 275 psi

H1776 & H1777 PERFECTION™ 300



Application: Air and water transfer, air tools

Tube: Nitrile (RMA Class A)
Reinforcement: 2-fiber braid
Cover: Vinyl nitrile

Temp: -40°C to +82°C, (-40°F to +180°F)

Pressure: 22,4 bar / 325 psi

H115 & H116 PERFORMER II™



Application: Air and water transfer, air-operated tools and

pneumatic tools on production line **Tube:** Nitrile (RMA Class B) **Reinforcement:** 1- & 2-fiber braid

Cover: Vinyl nitrile

Temp: -40°C to +82°C, (-40°F to +180°F) **Pressure:** 15,5-20,7 bar / 225-300 psi

H201 EASY COUPLE™



Application: Air and water transfer, power for air-operated and

pneumatic tools

Tube: Vinyl Nitrile (RMA Class A)
Reinforcement: 1-braid fiber
Cover: Neoprene or Vinyl nitrile

Temp: -40°C to +100°C, (-40°F to +212°F) **Pressure:** 14-21 bar / 200-300 psi

H265 ULTRAFORCE™



Application: Air and water transfer, power for air-operated tools

and lubricated air **Tube:** Modified vinyl **Reinforcement:** 2 spiral fiber **Cover:** Pin-pricked modified rubber **Temp:** -23°C to +65°C, (-10°F to +150°F) **Pressure:** 8,5-24 bar / 125-350 psi

H275 POLYFORCE II™



Application: Air and water transfer, air-operated tools and lubricated air

Tube: PVC

Reinforcement: 2 spiral fiber Cover: Pin-pricked PVC

Temp: -23°C to +65°C, (-10°F to +150°F) **Pressure:** 8,5-17,2 bar / 125-250 psi

H1812 Industrial Air/ Water



Application: Air and water transfer, pneumatic tools and spraying

water-based fertilizers and pesticides

Tube: EPDM rubber **Reinforcement:** 2-fiber braid **Cover:** EPDM rubber

Temp: -40°C to +82°C, (-40°F to +180°F) **Pressure:** 17,2-19 bar / 250-275 psi

General Air & Water

H1981 & H1982 MARATHONER™- Non-Conductive



Application: Medium oil-resistance, air and water transfer

Tube: Nitrile blend

Reinforcement: 2- or 4-fiber spiral Cover: Pin-pricked nitrile blend Temp: -40°C to +82°C, (-40°F to +180°F) Pressure: 13,8-20,7 bar / 200-300 psi

H0105 BOSFLEX™ A/W



Application: Air and water transfer, and spraying and conveying

water-based liquid fertilizers and pesticides

Tube: EPDM

Reinforcement: 4-fiber spiral and 2-fiber braid

Cover: EPDM

Temp: -40°C to +82°C, (-40°F to +180°F) **Pressure:** 13,8-20,7 bar / 200-300 psi

H0106 BOSFLEX™ A/W



Application: Air and water transfer, and spraying and conveying

water-based liquid fertilizers and pesticides

Tube: EPDM

Reinforcement: 2-spiral fiber

Cover: EPDM

Temp: -40°C to +82°C, (-40°F to +180°F) **Pressure:** 13,8-20,7 bar / 200-300 psi

H1987 Contractors Water



Application: For transfer of water

Tube: EPDM rubber

Reinforcement: 2-fiber spiral Cover: Pin-pricked EPDM rubber Temp: -34°C to +71°C, (-30°F to +160°F)

Pressure: 10,5 bar / 150 psi

Specialty

EHW028 Heavy Duty MSHA Mine Spray



Application: High pressure air in mines Tube: Oil-mist resistant nitrile blend Reinforcement: High-tensile steel wire Cover: MSHA pin-pricked neoprene Temp: -35°C to +100°C, (-31°F to +212°F)

Pressure: 70 bar / 1000 psi

H1571 Mineforce



Application: Air and water transfer and high pressure air tools

Tube: Modified vinyl
Reinforcement: 4-fiber spiral
Cover: PVC/pitrile blend

Cover: PVC/nitrile blend Temp: -28°C to +66°C, (-20°F to +150°F)

Pressure: 28 bar / 400 psi

Introduction and Safety Information



Every Hose is Easily Identified

 Every foot of hose is easily identified by means of permanent branding. This makes hose selection on the job quicker, easier and safer, and buying hose is easier too—because you can tell at a glance that you're getting exactly the hose you ordered.

Multi-Purpose Hose for Specialized Uses

 Eaton calls them "Multipurpose" hoses, meaning they'll do a tremendous variety of jobs. In many cases one Eaton hose can replace several different "special purpose" styles. This helps keep expenses low.

Brand Name Identity (and the quality that goes behind it)

 With the Eaton brand name on the hose you buy, you are assured maximum value and consistent quality. With over 100 years worth of reputation at stake, we wouldn't have it any other way.

Air and Multipurpose Hose Safety Information

Important!

WARNING: Testing can be dangerous and should be done only by trained personnel using proper tools and procedures. Failure to follow such procedures might result in serious injury, death, or damage to property.

WARNING: Failure to properly follow the manufacturer's recommended procedures for the care, maintenance, and storage of a particular hose may result in its failure to perform in the manner intended and may result in serious injury, death, or damage to property.

WARNING: Consult with the Coupling Manufacturer to make sure you choose the correct coupling and proper assembly for the application. Such matching of hose and couplings, and assembling of couplings, should be performed only by trained personnel using proper tools and procedures. Failure to follow manufacturer's instructions or failure to use trained personnel may result in serious bodily injury and/or property damage.

WARNING: Never use a hose to transfer material it is not specifically meant to transfer. Doing so could deteriorate the hose and result in leaking, hose bursting, or end blow-offs. This could lead to serious personal injury or death. Always transfer material in a hose that is designed specifically to transfer that material. This information is listed in this catalog.

warning: Consider both working pressure and pressure surges when determining "maximum" pressure. Failure to select a hose that meets both these requirements could lead to end blow-offs, hose leakage, and hose bursting. The result could be serious injury or death. The Eaton hose you choose must meet or exceed the required working pressure, and must have a safety factor to allow for surge pressure.

WARNING: Be aware that if you replace a hose with one having a different I.D. than the original hose, material velocity could increase or decrease, possibly creating static electricity. This could lead to an explosion causing serious injury or death.

WARNING: Selection of the proper hose for the application is essential to the proper operation and safe use of the hose and related equipment. Inadequate attention to selection of hose for the application can result in serious bodily injury or property damage. In order to avoid serious bodily injury or property damage resulting from selection of the wrong hose, you should carefully review the information in this catalog.

High Pressure

Refer to warnings and safety information on pages 0-1-0-16.

Use of damaged hose or improper use may result in bodily injury or property damage. Please consult Eaton catalog or Technical Support for proper application.

H6009

BULLDOG GOLD™



Construction:

Tube: Nitrile (RMA Class A)

Reinforcement:

1.00" - 1.25" 1-wire braid 1.50" - 3.00" 2-wire braid 4.00" 3-wire braid

Cover: Pin-pricked carboxylated nitrile

Operating Temperature:

-40°C to +121°C $(-40^{\circ}F \text{ to } +250^{\circ}F)$

Application:

- Provide power to air-operated construction equipment
- · Power air-operated drills, boring, and mining equipment

Markets:

- Construction
- Mining
- Oil and gas exploration
- Water drilling
- Ship building

Type of Couplings:

- Eaton "U" Series
- TTC
- Union
- Boss male
- Ground joint female
- Air hammer
- · Air king
- Eaton quick disconnect

#				1(Ď.)	(9		<u>C</u>	Ā	<u> </u>	 -	\rightarrow
Part No	art No.			Hose	I.D.	Hose	Max Oper Hose O.D. Pressu			Burst Pressure		Weight		Length	
	mtr	ft	DN	mm	in	mm	in	bar	psi	bar	psi	kg/m	lbs/ft	mtr	ft
H600916-		50	25	25,4	1.00	38,1	1.50	70,0	1000	275	4000	0,96	0.64		50
H600916-		100	25	25,4	1.00	38,1	1.50	70,0	1000	275	4000	0,96	0.64		100
H600920-		50	31	31,8	1.25	46,0	1.81	55,0	800	220	3200	1,80	1.20		50
H600924		50	38	38,1	1.50	54,0	2.12	41,0	600	165	2400	2,01	1.34		50
H600924-		100	38	38,1	1.50	54,0	2.12	41,0	600	165	2400	2,01	1.34		100
H600932-		50	51	50,8	2.00	67,5	2.66	41,0	600	165	2400	2,95	1.97		50
H600932-		100	51	50,8	2.00	67,5	2.66	41,0	600	165	2400	2,95	1.97		100
H600932-		150	51	50,8	2.00	67,5	2.66	41,0	600	165	2400	2,95	1.97		150
H600940-		50	60	63,5	2.50	80,2	3.16	41,0	600	165	2400	3,75	2.50		50
H600940-		100	60	63,5	2.50	80,2	3.16	41,0	600	165	2400	3,75	2.50		100
H600948-		40	80	76,2	3.00	94,5	3.72	41,0	600	165	2400	4,72	3.15		50
H600948-		100	80	76,2	3.00	94,5	3.72	41,0	600	165	2400	4,72	3.15		100
H600964-		50	102	101,6	4.00	127,0	5.00	35,0	500	138	2000	7,97	5.32		50
H600964-		100	102	101,6	4.00	127,0	5.00	35,0	500	138	2000	7,97	5.32		100
H600964-		150	102	101,6	4.00	127,0	5.00	35,0	500	138	2000	7,97	5.32		150

High Pressure

Refer to warnings and safety information on pages 0-1 – 0-16.

Use of damaged hose or improper use may result in bodily injury or property damage. Please consult Eaton catalog or Technical Support for proper application.

H6008

BULLDOG YELLOW JACK™



Construction:

Tube: Vinyl nitrile (RMA Class A)

Reinforcement:

0.50" - 1.25" 1-wire braid 1.50" - 3.00" 2-wire braid 4.00" 3-wire braid

Cover: Pin-pricked neoprene MSHA approved

Operating Temperature:

-40°C to +93°C (-40°F to +200°F)

Application:

- Power operated drills, boring, and mining equipment
- Provide power to air-operated equipment

Markets:

- Oil and gas exploration
- Metal working
- Construction
- Mining

Type of Couplings:

- Eaton "U" Series
- Eaton "Z" Series
- Boss
- Ground joint
- Air hammer
- Air king
- Eaton quick disconnect

#				10	Ď.)		9		C	4	À	-	→
Part No	ο.			Hose	e I.D.	Hose	O.D.	Max Op Pres		Bu Pres		Wei	ght	Ler	ngth
	mtr	ft	DN	mm	in	mm	in	bar	psi	bar	psi	kg/m	lbs/ft	mtr	ft
H600808		50	12	12,7	0.50	24,6	0.97	103,0	1500	420	6000	0,60	0.40		50
H600808-100		100	12	12,7	0.50	24,6	0.97	103,0	1500	420	6000	0,60	0.40		100
H600812-100		100	19	19,0	0.75	31,8	1.25	83,0	1200	335	4800	1,00	0.67		100
H600816		50	25	25,4	1.00	38,1	1.50	69,0	1000	280	4000	1,27	0.85		50
H600816-100		100	25	25,4	1.00	38,1	1.50	69,0	1000	280	4000	1,27	0.85		100
H600820		50	31	31,8	1.25	46,0	1.81	45,0	650	182	2600	1,87	1.25		50
H600824		50	38	38,1	1.50	54,0	2.12	42,0	600	168	2400	2,49	1.66		50
H600824-100		100	38	38,1	1.50	54,0	2.12	42,0	600	168	2400	2,49	1.66		100
H600832		50	51	50,8	2.00	67,4	2.66	42,0	600	168	2400	3,09	2.06		50
H600832-100*		100	51	50,8	2.00	67,4	2.66	42,0	600	168	2400	3,09	2.06		100
H600840		50	60	63,5	2.50	80,2	3.16	28,0	400	112	1600	3,66	2.44		50
H600840-100*		100	60	63,5	2.50	80,2	3.16	28,0	400	112	1600	3,66	2.44		100
H600848		50	80	76,2	3.00	94,5	3.72	28,0	400	112	1600	4,15	2.77		50
H600848-100		100	80	76,2	3.00	94,5	3.72	28,0	400	112	1600	4,15	2.77		100
H600864		50	102	101,6	4.00	126,9	4.99	28,0	400	112	1600	6,43	4.29		50

^{* 150} ft. length available

High Pressure

Refer to warnings and safety information on pages 0-1 – 0-16.

Use of damaged hose or improper use may result in bodily injury or property damage. Please consult Eaton catalog or Technical Support for proper application.

EHA500

High Pressure Air



Construction:

Tube: Oil-resistant nitrile blend

Reinforcement: High-tensile

steel wire

Cover: Pin-pricked, abrasion, ozone, and weather resistant

synthetic rubber

Operating Temperature:

-40°C to +93°C (-40°F to +200°F)

Application:

• High-pressure air service

Markets:

- Construction
- Oil field equipment
- Drilling equipment
- Mining
- Rental industry
- Steel
- Paper

Type of Couplings:

- Boss
- Ground joint
- Air hammer
- Air king
- Eaton quick disconnect

#				Ţ <u>(</u>	Ĵ)	10)		<u></u>	* (A)	<u> </u>	├	→
Part No				Hose	I.D.	Hose	O.D.		perating sure		ırst ssure	Wei	ight	Lenç	gth
	mtr	ft	DN	mm	in	mm	in	bar	psi	bar	psi	kg/m	lbs/ft	mtr	ft
EHA500-08YW-	MXX	100	12	12,7	0.50	23,0	0.91	41,0	600	165	2400	0,51	0.34	40-61	100
EHA500-12YW-	MXX	100	19	19,0	0.75	29,5	1.16	41,0	600	165	2400	0,62	0.42	40-61	100
EHA500-16YW-	MXX	100	25	25,4	1.00	36,0	1.42	41,0	600	165	2400	0,88	0.59	40-61	100
EHA500-20YW-	MXX	100	31	31,8	1.25	43,0	1.69	41,0	600	165	2400	1,12	0.75	40-61	100
EHA500-24YW-	MXX	100	38	38,1	1.50	50,0	1.97	41,0	600	165	2400	1,55	1.04	40-61	100
EHA500-32YW-	MXX	100	51	50,8	2.00	66,0	2.60	41,0	600	165	2400	2,51	1.69	40-61	100
EHA500-40YW-	MXX	100	60	63,5	2.50	80,0	3.15	41,0	600	165	2400	3,36	2.26	40-61	100
EHA500-48YW-	MXX	100	80	76,2	3.00	93,9	3.70	41,0	600	165	2400	4,49	3.02	40-61	100
EHA500-64YW-	MXX	100	102	101,6	4.00	122,0	4.80	41,0	600	165	2400	6,77	4.55	40-61	100

^{**50} ft. length also available and black cover available on a MTO basis

High Pressure

A Refer to warnings and safety information on pages 0-1-0-16.

Use of damaged hose or improper use may result in bodily injury or property damage. Please consult Eaton catalog or Technical Support for proper application.

H9622

Contractors Air

EATON CONTRACTORS AIR HOSE H962216



Construction:

Tube: Nitrile (RMA Class A)

Reinforcement:

0.50" - 1.25" 1-wire braid 1.50" - 3.00" 2-wire braid

Cover: Pin-pricked neoprene

Operating Temperature:

-40°C to +93°C (-40°F to +200°F)

Application:

- Power operated drills, boring, and mining equipment
- Provide power to air-operated equipment

Markets:

- Oil and gas exploration
- Metal working
- Construction
- Mining

Type of Couplings:

- Eaton "U" Series
- Eaton "Z" Series
- Boss
- Ground joint
- Air hammer
- Air king
- Eaton quick disconnect

#				1.0	Ď.	10)		9		<u> </u>	4	<u> </u>	 	\rightarrow
Part No) .			Hose	e I.D.	Hose	O.D.	Max Op Pres		Bu Pres	rst sure	Wei	ght	Len	igth
	mtr	ft	DN	mm	in	mm	in	bar	psi	bar	psi	kg/m	lbs/ft	mtr	ft
H962208		50	12	12,7	0.50	23,8	0.94	70,0	1000	275	4000	0,51	0.34		50
H962208-		100	12	12,7	0.50	23,8	0.94	70,0	1000	275	4000	0,51	0.34		100
H962212		50	19	19,0	0.75	30,2	1.19	70,0	1000	275	4000	0,65	0.44		50
H962212-*		100	19	19,0	0.75	30,2	1.19	70,0	1000	275	4000	0,65	0.44		100
H962216		50	25	25,4	1.00	38,1	1.50	60,0	850	235	3400	0,91	0.61		50
H962216-*		100	25	25,4	1.00	38,1	1.50	60,0	850	235	3400	0,91	0.61		100
H962220		50	31	31,8	1.25	43,7	1.72	35,0	500	138	2000	1,20	0.81		50
H962220-*		100	31	31,8	1.25	43,7	1.72	35,0	500	138	2000	1,20	0.81		100
H962224		50	38	38,1	1.50	53,9	2.12	35,0	500	138	2000	2,23	1.50		50
H962224-		100	38	38,1	1.50	53,9	2.12	35,0	500	138	2000	2,23	1.50		100
H962232		50	51	50,8	2.00	67,4	2.65	35,0	500	138	2000	3,03	2.04		50
H962232-*		100	51	50,8	2.00	67,4	2.65	35,0	500	138	2000	3,03	2.04		100

^{* 150} ft. length available

Medium Pressure

Refer to warnings and safety information on pages 0-1 – 0-16.

Use of damaged hose or improper use may result in bodily injury or property damage. Please consult Eaton catalog or Technical Support for proper application.

H6002

BULLDOG™ Air



Construction:

Tube: Nitrile

Reinforcement:

.50" - 1.00" 2-fiber braid 1.25" - 3.00" 2-fiber ply

Cover:

.50" - 1.00" pin-pricked neoprene 1.25" - 3.00" pin-pricked vinyl nitrile

Operating Temperature:

-40°C to +93°C

Application:

- · Power operated drills, boring and mining equipment
- Provide power to air-operated equipment

Markets:

- Metal working
- Construction
- Mining
- Forest industry

Type of Couplings:

- Eaton "U" Series
- Eaton "Z" Series
- Boss
- Ground joint
- Air hammer
- Air king
- Eaton quick disconnect

Contact coupling manufacturer for attachment procedure and other coupling recommendations

$(-40^{\circ}F \text{ to } +200^{\circ}F)$

#				1	<u> </u>	10	<u> </u>		2	* C)	4	<u> </u>	 -	→
Part No	ο.			Hose	e I.D.	Hose	O.D.	Max Op Press			rst sure	Wei	ght	Len	gth
	mtr	ft	DN	mm	in	mm	in	bar	psi	bar	psi	kg/m	lbs/ft	mtr	ft
H600208		50	12	12,7	0.50	23,0	0.91	28,0	400	110	1600	0,46	0.31		50
H600208-*		100	12	12,7	0.50	23,0	0.91	28,0	400	110	1600	0,46	0.31		100
H600212		50	19	19,0	0.75	30,2	1.19	28,0	400	110	1600	0,68	0.46		50
H600212-		100	19	19,0	0.75	30,2	1.19	28,0	400	110	1600	0,68	0.46		100
H600216		50	25	25,4	1.00	38,1	1.50	28,0	400	110	1600	1,00	0.67		50
H600216-		100	25	25,4	1.00	38,1	1.50	28,0	400	110	1600	1,00	0.67		100
H600220		50	31	31,8	1.25	46,0	1.81	28,0	400	110	1600	1,28	0.86		50
H600220-		100	31	31,8	1.25	46,0	1.81	28,0	400	110	1600	1,28	0.86		100
H600224		50	38	38,1	1.50	52,4	2.06	28,0	400	110	1600	1,47	0.99		50
H600224-		100	38	38,1	1.50	52,4	2.06	28,0	400	110	1600	1,47	0.99		100
H600232		50	51	50,8	2.00	66,7	2.63	20,7	300	83	1200	1,89	1.27		50
H600232-		100	51	50,8	2.00	66,7	2.63	20,7	300	83	1200	1,89	1.27		100
H600248-		150	80	76,2	3.00	90,5	3.56	13,8	200	55	800	2,86	1.92		150

^{* 150} ft. length available

Medium Pressure

Refer to warnings and safety information on pages 0-1 – 0-16.

Use of damaged hose or improper use may result in bodily injury or property damage. Please consult Eaton catalog or Technical Support for proper application.

EHA502

Heavy Duty Air



Construction:

Tube: Oil-mist resistant synthetic rubber

Reinforcement: High-tensile

synthetic textile

Cover: Abrasion, ozone, and weather resistant synthetic rubber

Operating Temperature:

-25°C to +70°C $(-13^{\circ}F \text{ to } +158^{\circ}F)$

Application:

• Heavy-duty air service

Markets:

- Construction
- Mining
- Oil and gas exploration
- Drilling equipment
- Rental industry
- Steel
- Quarries

Type of Couplings:

- Boss male
- Ground joint female
- Air hammer
- Air king
- Eaton quick disconnect

#				1.0	<u>Ç</u>]($\overline{\bigcirc}$		7		<u> </u>	4	<u> </u>	-	*
Part No	ο.			Hose	ı.D.	Hose	O.D.	Max Op Pres		Bu Pres	rst sure	We	ight	Leng	jth
	mtr	ft	DN	mm	in	mm	in	bar	psi	bar	psi	kg/m	lbs/ft	mtr	ft
EHA502-08YW-	MXX	100	12	12,7	0.50	23,0	0.91	28,0	400	83,0	1200	0,38	0.26	40-61	100
EHA502-10YW-	MXX	100	16	15,9	0.62	26,0	1.02	28,0	400	83,0	1200	0,45	0.30	40-61	100
EHA502-12YW-	MXX	100	19	19,0	0.75	30,0	1.18	28,0	400	83,0	1200	0,57	0.38	40-61	100
EHA502-16YW-	MXX	100	25	25,4	1.00	37,0	1.46	28,0	400	83,0	1200	0,72	0.48	40-61	100
EHA502-20YW-	MXX	100	31	31,8	1.25	44,0	1.73	28,0	400	83,0	1200	0,95	0.64	40-61	100
EHA502-24YW-	MXX	100	38	38,1	1.50	51,0	2.01	28,0	400	83,0	1200	1,21	0.81	40-61	100
EHA502-28YW-	MXX	100	45	44,5	1.75	60,0	2.36	28,0	400	83,0	1200	1,66	1.12	40-61	100
EHA502-32YW-	MXX	100	51	50,8	2.00	66,0	2.60	28,0	400	83,0	1200	1,83	1.23	40-61	100
EHA502-40YW-	MXX	100	60	63,5	2.50	80,0	3.15	28,0	400	83,0	1200	2,51	1.68	40-61	100
EHA502-48YW-	MXX	100	80	76,2	3.00	92,0	3.62	28,0	400	83,0	1200	2,79	1.87	40-61	100
EHA502-64YW-	MXX	100	102	101,6	4.00	118,0	4.65	28,0	400	83,0	1200	3,53	2.37	40-61	100

^{*} Product also available in BK Black

Medium Pressure

Refer to warnings and safety information on pages 0-1 – 0-16.

Use of damaged hose or improper use may result in bodily injury or property damage. Please consult Eaton catalog or Technical Support for proper application.

EHA501

Medium Duty Air

TS 745 - EN ISO 2398 Type 4 Class A



Construction:

Tube: Oil-mist resistant synthetic rubber

Reinforcement: High-tensile

synthetic textile

Cover: Abrasion, ozone, and weather resistant synthetic rubber

Operating Temperature:

-25°C to +70°C (-13°F to +158°F)

Application:

• Medium duty air service

Markets:

- Construction
- Mining
- Oil and gas exploration
- Drilling equipment
- Rental industry
- Steel
- Quarries

Type of Couplings:

- Boss male
- Ground joint female
- Air hammer
- Air king
- Eaton quick disconnect

=	#);]($\overline{\bigcirc}$	(<u> </u>	₩.)	Æ,	À	 	+
Part No) .			Hose	I.D.	Hose	O.D.		perating ssure		ırst ssure	Wei	ight	Leng	th
	mtr	ft	DN	mm	in	mm	in	bar	psi	bar	psi	kg/m	lbs/ft	mtr	ft
EHA501-08YW-	MXX	100	12	12,7	0.50	22,0	0.87	20,7	300	62,0	900	0,33	0.22	40-61	100
EHA501-10YW-	MXX	100	16	15,9	0.62	25,0	0.98	20,7	300	62,0	900	0,37	0.25	40-61	100
EHA501-12YW-	MXX	100	19	19,0	0.75	29,0	1.14	20,7	300	62,0	900	0,50	0.33	40-61	100
EHA501-16YW-	MXX	100	25	25,4	1.00	36,0	1.42	20,7	300	62,0	900	0,67	0.45	40-61	100
EHA501-20YW-	MXX	100	31	31,8	1.25	44,0	1.73	20,7	300	62,0	900	0,96	0.64	40-61	100
EHA501-24YW-	MXX	100	38	38,1	1.50	51,0	2.01	20,7	300	62,0	900	1,18	0.79	40-61	100
EHA501-28YW-	MXX	100	45	44,5	1.75	60,0	2.36	20,7	300	62,0	900	1,63	1.10	40-61	100
EHA501-32YW-	MXX	100	51	50,8	2.00	65,0	2.56	20,7	300	62,0	900	1,66	1.11	40-61	100
EHA501-40YW-	MXX	100	60	63,5	2.50	80,0	3.15	20,7	300	62,0	900	2,45	1.65	40-61	100
EHA501-48YW-	MXX	100	80	76,2	3.00	92,0	3.62	20,7	300	62,0	900	2,65	1.78	40-61	100
EHA501-64YW-	MXX	100	102	101,6	4.00	118,0	4.65	20,7	300	62,0	900	3,81	2.56	40-61	100

^{*} Product also available in BK Black

Low Working Pressure

Refer to warnings and safety information on pages 0-1 – 0-16.

Use of damaged hose or improper use may result in bodily injury or property damage. Please consult Eaton catalog or Technical Support for proper application.

H9949

SHOCK-SAFE™



Construction:

Tube: Nitrile (non-conductive) **Reinforcement:** 2-fiber braid

Cover: Vinyl nitrile (non-conductive)

Operating Temperature:

-40°C to +82°C (-40°F to +180°F)

Application:

 Air and water transfer where hose must be non-conductive

Markets:

- Oil and gas exploration
- Steel and metal
- Mining
- In-plant service

Type of Couplings:

- Eaton "U" Series
- Eaton "Z" Series
- TTC
- Eaton quick disconnect

#				<u> </u>	Ō)	10		Max Or	Derating	₩ Bu		4	A	 	\rightarrow
Part No	о.			Hose	I.D.	Hose	O.D.	Pres		Pres		Wei	ight	Ler	ngth
	mtr	ft	DN	mm	in	mm	in	bar	psi	bar	psi	kg/m	lbs/ft	mtr	ft
H994904-		500R	6	6,4	0.25	15,1	0.59	19,0	275	75,0	1100	0,22	0.15		500
H994906-		500R	10	9,5	0.38	18,3	0.72	19,0	275	75,0	1100	0,28	0.19		500
H994908-		500R	12	12,7	0.50	22,2	0.88	19,0	275	75,0	1100	0,40	0.27		500
H994912-		500R	19	19,0	0.75	29,4	1.16	19,0	275	75,0	1100	0,61	0.41		500
H994916-		300R	25	25,4	1.00	36,5	1.44	19,0	275	75,0	1100	0,95	0.64		300

Low Working Pressure

Refer to warnings and safety information on pages 0-1 – 0-16.

Use of damaged hose or improper use may result in bodily injury or property damage. Please consult Eaton catalog or Technical Support for proper application.

H1776 & H1777 PERFECTION™ 300



Construction:

Tube: Nitrile (RMA Class A)

Reinforcement:

H1777 1-fiber braidH1776 2-fiber braidCover: Vinyl nitrile

Operating Temperature:

-40°C to +82°C (-40°F to +180°F)

Application:

- For air and water transfer
- Air tools

Markets:

- Construction
- Mining
- General industry
- In-plant air service
- Food processing

Type of Couplings:

- Eaton "U" Series
- Eaton "Z" Series
- Long shank
- · Eaton quick disconnect

#				I	_	10)	Max Op	erating	∭ Bu	ırst	Ą	_	 	-
Part N	lo.			Hose	I.D.	Hose	O.D.	Pres	sure	Pres	sure	Wei	ght	Ler	ngth
H1777	mtr	ft	DN	mm	in	mm	in	bar	psi	bar	psi	kg/m	lbs/ft	mtr	ft
H177704-		500R	6	6,4	0.25	12,7	0.50	22,4	325	90,0	1300	0,16	0.11		500
H177705-		500R	8	7,9	0.31	15,9	0.63	22,4	325	90,0	1300	0,25	0.17		500
H177706-		500R	10	9,5	0.38	16,7	0.66	22,4	325	90,0	1300	0,25	0.17		500
H177708-		500R	12	12,7	0.50	20,6	0.81	22,4	325	90,0	1300	0,36	0.24		500
H1776															
H177604-		500R	6	6,4	0.25	15,1	0.59	22,4	325	90,0	1300	0,22	0.15		500

H177604-	500R	6	6,4	0.25	15,1	0.59	22,4	325	90,0	1300	0,22	0.15	500
H177606-	500R	10	9,5	0.38	18,3	0.72	22,4	325	90,0	1300	0,30	0.20	500
H177608-	500R	12	12,7	0.50	22,2	0.87	22,4	325	90,0	1300	0,46	0.31	500
H177610-	500R	16	15,9	0.62	25,4	1.00	22,4	325	90,0	1300	0,54	0.36	500
H177612-	500R	19	19,0	0.75	29,4	1.16	22,4	325	90,0	1300	0,65	0.44	500
H177616-	300R	25	25,4	1.00	36,5	1.44	22,4	325	90,0	1300	0,89	0.46	300
H177620-	300R	31	31,8	1.25	44,5	1.75	22,4	325	90,0	1300	0,97	0.65	300
H177624-	300R	38	38,1	1.50	50,8	2.00	22,4	325	90,0	1300	1,22	0.82	300

Low Working Pressure

Refer to warnings and safety information on pages 0-1 – 0-16.

Use of damaged hose or improper use may result in bodily injury or property damage. Please consult Eaton catalog or Technical Support for proper application.

H115 & H116

PERFORMER II™



Construction:

Tube: Nitrile (RMA Class B)

Reinforcement:

H115 - 2-fiber braid H116 - 1-fiber braid

Cover: Vinyl nitrile

Operating Temperature:

-40°C to +82°C (-40°F to +180°F)

Application:

- High oil-resistant
- Air and water transfer
- Provide power to air-operated equipment
- Pneumatic tools on production line

Markets:

- Construction
- Forest industry
- Metal working
- Oil and gas exploration
- In-plant service
- Plastic molding
- Ship building

Type of Couplings:

- Eaton "U" Series
- Eaton "Z" Series
- TTC
- Boss
- Ground joint
- Eaton quick disconnect

#				1.0	<u> </u>	10			2)	4	<u> </u>	+	→
Part I	No.			Hose	e I.D.	Hose	O.D.	Max Op Pres		Bu Pres		Wei	ight	Lei	ngth
H115	mtr	ft	DN	mm	in	mm	in	bar	psi	bar	psi	kg/m	lbs/ft	mtr	ft
H11504-		550R	6	6,4	0.25	14,8	0.58	20,7	300	83,0	1200	0,15	0.10		550
H11505-*		550R	8	7,9	0.31	16,7	0.66	20,7	300	83,0	1200	0,21	0.14		550
H11506-*		550R	10	9,5	0.38	18,1	0.71	20,7	300	83,0	1200	0,28	0.19		550
H11508-*		550R	12	12,7	0.50	22,2	0.88	20,7	300	83,0	1200	0,40	0.27		550
H11512-*		550R	19	19,0	0.75	29,4	1.16	20,7	300	83,0	1200	0,61	0.41		550
H11516-*		300R	25	25,4	1.00	36,5	1.44	15,5	225	62,0	900	0,68	0.46		300
H11520-*		300R	31	31,8	1.25	44,5	1.75	15,5	225	62,0	900	0,97	0.65		300
H11524-*		300R	38	38,1	1.50	50,8	2.00	15,5	225	62,0	900	1,22	0.82		300
H116	·														
H11604-		550R	6	6,4	0.25	12,7	0.50	15,5	225	62,0	900	0,12	0.08		550
H11605-		550R	8	7,9	0.31	15,9	0.63	15,5	225	62,0	900	0,19	0.13		550
H11606-		550R	10	9,5	0.38	16,7	0.66	15,5	225	62,0	900	0,19	0.13		550
H11608-		550R	12	12,7	0.50	20,6	0.81	15,5	225	62,0	900	0,25	0.17		550

^{* 50} ft. length available

^{**} Maximum three cut lengths on each reel and product packaging will vary +/- 10 %

Low Working Pressure

Refer to warnings and safety information on pages 0-1 – 0-16.

Use of damaged hose or improper use may result in bodily injury or property damage. Please consult Eaton catalog or Technical Support for proper application.

H201

EASY COUPLE™

EATON EASY COUPLE™ HOSE H20108



Construction:

Tube: Vinyl Nitrile (RMA Class A)

Reinforcement:

1-braid fiber

Cover: (BK) Neoprene (MSHA Approved) (BU,GN, GY, RD,YW) Vinyl nitrile

Operating Temperature:

-40°C to +100°C (-40°F to +212°F)

Application:

- Air and water transfer
- Pneumatic tools
- Air tools

Markets:

- Oil and gas exploration
- Construction
- Mining
- Plastic molding

Type of Couplings:

- Aeroquip[®] socketless
- Push-on couplings
- Eaton "B" Series
- Eaton quick disconnect

#					Ď,	1	\bigcirc		9	*			<u> </u>	 	\rightarrow
Part No.	-			Hose	e I.D.	Hose	O.D.	Max Op Pres		Bu Pres	rst sure	Wei	ight	Ler	ngth
	mtr	ft	DN	mm	in	mm	in	bar	psi	bar	psi	kg/m	lbs/ft	mtr	ft
H20104XX		50	6	6,4	0.25	12,7	0.50	21,0	300	84,0	1200	0,13	0.09		50
H20104XX-**		250R	6	6,4	0.25	12,7	0.50	21,0	300	84,0	1200	0,13	0.09		250
H20104XX-		500R	6	6,4	0.25	12,7	0.50	21,0	300	84,0	1200	0,13	0.09		500
H20106XX		50	10	9,5	0.38	16,7	0.66	21,0	300	84,0	1200	0,19	0.13		50
H20106XX-**		250R	10	9,5	0.38	16,7	0.66	21,0	300	84,0	1200	0,19	0.13		250
H20106XX		500R	10	9,5	0.38	16,7	0.66	21,0	300	84,0	1200	0,19	0.13		500
H20108XX		50	12	12,7	0.50	19,2	0.76	21,0	300	84,0	1200	0,22	0.15		50
H20108XX-**		250R	12	12,7	0.50	19,2	0.76	21,0	300	84,0	1200	0,22	0.15		250
H20108XX-		500R	12	12,7	0.50	19,2	0.76	21,0	300	84,0	1200	0,22	0.15		500
H20110XX		50	16	15,9	0.62	23,6	0.93	21,0	300	84,0	1200	0,34	0.23		50
H20110XX-		250R	16	15,9	0.62	23,6	0.93	21,0	300	84,0	1200	0,34	0.23		250
H20112XX		50	19	19,0	0.75	26,3	1.04	21,0	300	84,0	1200	0,39	0.26		50
H20112XX-		250R	19	19,0	0.75	26,3	1.04	21,0	300	84,0	1200	0,39	0.26		250
H20116XX		50	25	25,4	1.00	34,9	1.38	14,0	200	55,0	800	0,57	0.38		50
H20116XX-		250R	25	25,4	1.00	34,9	1.38	14,0	200	55,0	800	0,57	0.38		250

Low Working Pressure

Refer to warnings and safety ■ information on pages 0-1 — 0-16.

Use of damaged hose or improper use may result in bodily injury or property damage. Please consult Eaton catalog or Technical Support for proper application.

H265

ULTRAFORCE™

EATON ULTRAFORCE™ HOSE H26508

Construction:

Tube: Modified vinyl Reinforcement: 2-spiral fiber

Cover: Pin-pricked modified rubber

Operating Temperature:

-23°C to +65°C $(-10^{\circ}F \text{ to } +150^{\circ}F)$

Application:

- For transfer of air and water
- Air tools
- Lubricated air

Markets:

- Construction
- Mining
- General industry
- In-plant air service
- Food processing

Type of Couplings:

- Eaton "E" Series
- Eaton "P" Series
- Eaton "Z" Series
- Barbed inserts
- Quick acting or long shank
- Eaton quick disconnect

#				ĮĆ	Ď)]()		ð	* C		4	À		→
Part No.				Hose	e I.D.	Hose	O.D.	Max Op Pres	erating sure	Pres	rst sure	Wei	ight	Ler	ngth
	mtr	ft	DN	mm	in	mm	in	bar	psi	bar	psi	kg/m	lbs/ft	mtr	ft
H26504BU-		600R	6	6,4	0.25	12,7	0.50	24,0	350	97,0	1400	0,13	0.09		600
H26506BU-		600R	10	9,5	0.38	16,3	0.64	24,0	350	97,0	1400	0,18	0.12		600
H26508BU-		500R	12	12,7	0.50	19,8	0.78	20,7	300	83,0	1200	0,25	0.17		500
H26510BU-		500R	16	15,9	0.62	22,2	0.87	17,2	250	70,0	1000	0,30	0.20		500
H26512BU-		500R	19	19,0	0.75	26,9	1.06	17,2	250	70,0	1000	0,39	0.26		500
H26516BU-		200R	25	25,4	1.00	33,3	1.31	13,8	200	55,0	800	0,52	0.35		200
H26520BU-		100	31	31,8	1.25	42,9	1.69	10,5	150	41,0	600	0,91	0.61		100
H26524BU-		100	38	38,1	1.50	49,2	1.94	10,5	150	41,0	600	1,09	0.73		100
H26532BU-		100	51	50,8	2.00	63,5	2.50	8,5	125	35,0	500	1,56	1.05		100

^{*}Additional colors available ** Additional lengths available on select items

Low Working Pressure

Refer to warnings and safety information on pages 0-1 – 0-16.

Use of damaged hose or improper use may result in bodily injury or property damage. Please consult Eaton catalog or Technical Support for proper application.

H275

POLYFORCE II™



Construction:

Tube: PVC

Reinforcement: 2-spiral fiber

Cover: Pin-pricked PVC

Operating Temperature:

-23°C to +65°C (-10°F to +150°F)

Application:

- For transfer of air and water
- Air tools
- Lubricated air

Markets:

- Construction
- Mining
- General industry
- In-plant air service
- Food processing

Type of Couplings:

- Eaton "E" Series
- Eaton "P" Series
- Eaton "Z" Series
- Barbed inserts
- Quick acting or long shank
- Eaton quick disconnect

#			IO					Ø		10		△ ¶A		$ \leftarrow $	
Part No.		Hose I.D.		Hose O.D.		Max Operating Pressure		Burst Pressure		Weight		Ler	ngth		
	mtr	ft	DN	mm	in	mm	in	bar	psi	bar	psi	kg/m	lbs/ft	mtr	ft
H27504RD-*		600R	6	6,4	0.25	12,7	0.50	17,2	250	70,0	1000	0,10	0.07		600
H27506RD-*		600R	10	9,5	0.38	15,9	0.62	17,2	250	70,0	1000	0,18	0.12		600
H27508RD-*		500R	12	12,7	0.50	19,1	0.75	17,2	250	70,0	1000	0,22	0.15		500
H27510RD-		500R	16	15,9	0.62	22,6	0.89	17,2	250	70,0	1000	0,28	0.19		500
H27512RD-		500R	19	19,0	0.75	26,2	1.03	17,2	250	70,0	1000	0,34	0.23		500
H27516RD-		200R	25	25,4	1.00	33,3	1.31	13,8	200	55,0	800	0,51	0.34		200
H27520RD-		100	31	31,8	1.25	42,9	1.69	13,8	200	55,0	800	0,77	0.52		100
H27524RD-		100	38	38,1	1.50	49,2	1.94	13,8	200	55,0	800	0,91	0.61		100
H27532RD-		100	51	50,8	2.00	63,5	2.50	8,5	125	26,0	375	1,35	0.91		100

^{*} Additional colors available ** Additional lengths available on select items

Low Working Pressure

Refer to warnings and safety information on pages 0-1 – 0-16.

Use of damaged hose or improper use may result in bodily injury or property damage. Please consult Eaton catalog or Technical Support for proper application.

H1812

Industrial Air/Water



Construction:

Tube: EPDM rubber **Reinforcement:** 2-fiber braid

Cover: EPDM rubber

Operating Temperature:

-40°C to +82°C (-40°F to +180°F)

Application:

- For transfer of air and water
- Pneumatic tools
- For spraying water-based fertilizers and pesticides

Markets:

- Metal working
- Construction
- Mining
- Oil and gas exploration
- In-plant service
- Agriculture

Type of Couplings:

- Eaton "U" Series
- Eaton "Z" Series
- Barbed inserts
- Eaton quick disconnect

#		TO:						*		A		├			
Part No.		Hose I.D.		Hose O.D.		Max Operating Pressure		Burst Pressure		Weight		Ler	ngth		
	mtr	ft	DN	mm	in	mm	in	bar	psi	bar	psi	kg/m	lbs/ft	mtr	ft
H181204-		500R	6	6,4	0.25	15,1	0.59	19,0	275	75,0	1100	0,18	0.12		500
H181206-		500R	10	9,5	0.38	18,3	0.72	19,0	275	75,0	1100	0,27	0.18		500
H181208-		500R	12	12,7	0.50	22,2	0.87	17,2	250	70,0	1000	0,34	0.23		500
H181210-		500R	16	15,9	0.62	25,4	1.00	17,2	250	70,0	1000	0,42	0.28		500
H181212-		500R	19	19,0	0.75	29,4	1.16	17,2	250	70,0	1000	0,49	0.33		500
H181216-		300R	25	25,4	1.00	36,5	1.44	17,2	250	70,0	1000	0,68	0.46		300
H181220-		300R	31	31,8	1.25	44,5	1.75	17,2	250	70,0	1000	0,89	0.60		300
H181224-		300R	38	38,1	1.50	50,8	2.00	17,2	250	70,0	1000	1,08	0.73		300

General Air and Water

Refer to warnings and safety information on pages 0-1 – 0-16.

Use of damaged hose or improper use may result in bodily injury or property damage. Please consult Eaton catalog or Technical Support for proper application.

H1981 & H1982

MARATHONER™ - Non-Conductive



Construction:

Tube: Nitrile blend

Reinforcement: 2- or 4-fiber

spiral

Cover: Pin-pricked nitrile blend

Operating Temperature:

-40°C to +82°C (-40°F to +180°F)

Application:

- Medium duty oil-resistant
- Air and water transfer

Markets:

- Construction
- Mining
- Paper industry
- Oil and gas exploration
- In-plant service

Type of Couplings:

- Eaton "U" Series
- Eaton "Z" Series
- TTC
- Boss
- Ground joint
- Air hammer
- Air king
- Eaton quick disconnect

Contact coupling manufacturer for attachment procedure and other coupling recommendations

# Part No.			Hose I.D.			Hose O.D.		Max Operating Pressure		Burst Pressure		Weight		← → Length	
H1981	mtr	ft	DN	mm	in	mm	in	bar	psi	bar	psi	kg/m	lbs/ft	mtr	ft
H198104RD-		600R	6	6,4	0.25	12,7	0.50	13,8	200	55,0	800	0,15	0.10	183	600
H198106RD-		600R	10	9,5	0.38	17,3	0.68	13,8	200	55,0	800	0,22	0.15	183	600
H198108RD-		600R	12	12,7	0.50	20,6	0.81	13,8	200	55,0	800	0,28	0.19	183	600
H198112RD-*		600R	19	19,0	0.75	30,2	1.19	16,0	225	62,0	900	0,55	0.37	183	600

H1982

H198204RD-	600R	6	6,4	0.25	15,9	0.62	20,7	300	83,0	1200	0,19	0.13	183	600
H198206RD-**	600R	10	9,5	0.38	18,3	0.72	20,7	300	83,0	1200	0,27	0.18	183	600
H198208RD-**	600R	12	12,7	0.50	25,4	1.00	20,7	300	83,0	1200	0,34	0.23	183	600
H198210RD-**	600R	16	15,9	0.62	26,2	1.03	20,7	300	83,0	1200	0,37	0.25	183	600
H198212RD-**	600R	19	19,0	0.75	30,2	1.19	20,7	300	83,0	1200	0,55	0.37	183	600
H198216RD-**	400R	25	25,4	1.00	36,5	1.44	20,7	300	83,0	1200	0,96	0.64	183	600

^{*}Additional packaging available ** Additional colors available

General Air and Water

Refer to warnings and safety information on pages 0-1 – 0-16.

Use of damaged hose or improper use may result in bodily injury or property damage. Please consult Eaton catalog or Technical Support for proper application.

H0105

BOSFLEX™ A/W

EATON BOSFLEX™ HOSE H010508

Construction:

Tube: EPDM

Reinforcement: 4-fiber spiral,

-20 & -24 2-fiber braid

Cover: EPDM

Operating Temperature:

-40°C to +82°C (-40°F to +180°F)

Application:

- Air and water transfer
- Spraying and conveying water based liquid fertilizers and pesticides

Markets:

- Construction
- Mining
- Rental industry
- Oil and gas exploration
- In-plant air service
- Agriculture
- Assembly/manufacturers
- Paper/pulp
- Ship building

Type of Couplings:

- Eaton "U" Series
- Barbed inserts
- Quick disconnect
- Eaton quick disconnect

#			IO					\bigcirc		10		41/2		 ←→	
Part No.	Part No.		Hose I.D.		Hose O.D.		Max Operating Pressure		Burst Pressure		Weight		Length		
	mtr	ft	DN	mm	in	mm	in	bar	psi	bar	psi	kg/m	lbs/ft	mtr	ft
H010504RD		50	6	6,4	0.25	15,6	0.62	20,7	300	83,0	1200	0,16	0.14		50
H010504RD-		600R	6	6,4	0.25	15,6	0.62	20,7	300	83,0	1200	0,16	0.14		600
H010506RD		50	10	9,5	0.38	18,0	0.71	20,7	300	83,0	1200	0,27	0.18		50
H010506RD-		600R	10	9,5	0.38	18,0	0.71	20,7	300	83,0	1200	0,27	0.18		600
H010508RD		50	12	12,7	0.50	22,1	0.87	20,7	300	83,0	1200	0,34	0.23		50
H010508RD-		600R	12	12,7	0.50	22,1	0.87	20,7	300	83,0	1200	0,34	0.23		600
H010510RD-		600R	16	15,9	0.62	25,3	1.00	20,7	300	83,0	1200	0,45	0.30		600
H010512RD *		50	19	19,0	0.75	29,1	1.15	15,5	225	62,0	900	0,55	0.37		50
H010512RD-*		600R	19	19,0	0.75	29,1	1.15	15,5	225	62,0	900	0,55	0.37		600
H010516RD *		50	25	25,4	1.00	34,7	1.37	13,8	200	55,0	800	0,89	0.60		50
H010516RD-*		600R	25	25,4	1.00	34,7	1.37	13,8	200	55,0	800	0,89	0.60		600
H010520BK-		300R	31	31,8	1.25	44,5	1.75	13,8	200	55,0	800	0,97	0.65		300
H010524BK-		300R	38	38,1	1.50	50,8	2.00	13,8	200	55,0	800	1,22	0.82		300

^{*}Product also available in BK-Black

General Air and Water

A Refer to warnings and safety information on pages 0-1 – 0-16.

Use of damaged hose or improper use may result in bodily injury or property damage. Please consult Eaton catalog or Technical Support for proper application.

H0106

BOSFLEX™ A/W



Construction:

Tube: EPDM

Reinforcement: 2-spiral fiber

Cover: EPDM

Operating Temperature:

-40°C to +82°C (-40°F to +180°F)

Application:

- Air and water transfer
- Spraying and conveying water-based liquid fertilizers and pesticides

Markets:

- Construction
- Mining
- Rental industry
- Oil and gas exploration
- In-plant air service
- Agriculture
- Assembly/manufacturers
- Paper/pulp
- Ship building

Type of Couplings:

- Eaton "U" Series
- · Barbed inserts
- Daibed Iliseits
- Quick disconnect
- Contact coupling manufacturer for

• Eaton quick disconnect

attachment procedure and other

coupling recommendations

IO *****(*) **Max Operating** Burst Part No. Hose I.D. Hose O.D. Weight Length mtr ft DN mm in mm in bar psi bar psi kg/m lbs/ft mtr ft 600R H010604BK-6 6,4 0.25 12,4 0.49 13,8 200 55,0 800 0,15 0.10 600 H010604RD 50 6 6,4 0.25 12,4 0.49 13,8 200 55,0 800 0,15 0.10 50 H010604RD-600R 6 6,4 0.25 12,4 0.49 13,8 200 5,05 800 0,15 0.10 600 H010606BK-600R 10 9,5 0.38 17,2 0.68 13,8 200 55,0 800 0,22 0.15 600 H010606RD 50 10 9,5 0.38 17,2 0.68 13,8 200 55,0 800 0,22 0.15 50 H010606RD-600R 9,5 0.68 55,0 0,22 600 10 0.38 17,2 13,8 200 800 0.15 H010608BK-600R 12 12,7 0.50 20,6 0.81 13,8 200 55,0 800 0,28 0.19 600 H010608RD 50 12 12,7 0.50 20,6 0.81 13,8 200 55,0 800 0,28 0.19 50 H010608RD-600R 12 12.7 0.50 20.6 0.81 13.8 200 55.0 0.28 600 800 0.19 H010610BK-600R 16 15,9 0.62 23,6 0.93 13,8 200 55,0 800 0,42 0.28 600 H010612RD-600R 19 19,0 0.75 29.1 1.15 20.7 300 83,0 1200 0,60 0.40 600

General Air and Water

Refer to warnings and safety information on pages 0-1 – 0-16.

Use of damaged hose or improper use may result in bodily injury or property damage. Please consult Eaton catalog or Technical Support for proper application.

H1987

Contractors Water

EATON CONTRACTORS WATER HOSE H198712

Construction:

Tube: EPDM rubber

Reinforcement: 2-fiber spiral

Cover: Pin-pricked EPDM rubber

Operating Temperature:

-34°C to +71°C (-30°F to +160°F)

Application:

• For transfer of water

Markets:

- Construction
- Agriculture
- Turf care

Type of Couplings:

- Barbed inserts
- Eaton quick disconnect

# Part No.		Hose I.D.		Hose O.D.		Max Operating Pressure		Burst Pressure		Weight		←→ Length			
	mtr	ft	DN	mm	in	mm	in	bar	psi	bar	psi	kg/m	lbs/ft	mtr	ft
H198710-		50	16	15,9	0.62	24,6	0.97	10,5	150	31,0	450	0,34	0.23		50
H198710-		50C	16	15,9	0.62	24,6	0.97	10,5	150	31,0	450	0,34	0.23		50C
H198710-		600R	16	15,9	0.62	24,6	0.97	10,5	150	31,0	450	0,34	0.23		600
H198712		50	19	19,0	0.75	28,6	1.13	10,5	150	31,0	450	0,45	0.30		50
H198712-		50C	19	19,0	0.75	28,6	1.13	10,5	150	31,0	450	0,45	0.30		50C
H198712-		600R	19	19,0	0.75	28,6	1.13	10,5	150	31,0	450	0,45	0.30		600

Air and Multipurpose

Specialty

Refer to warnings and safety ■ information on pages 0-1 — 0-16.

Use of damaged hose or improper use may result in bodily injury or property damage. Please consult Eaton catalog or Technical Support for proper application.

EHW028

Heavy Duty MSHA Mine Spray



Construction:

Tube: Oil-mist resistant nitrile blend

Reinforcement: High-tensile

steel wire

Cover: Pin-pricked neoprene

blend

Operating Temperature:

-35°C to +100°C $(-31^{\circ}F \text{ to } +212^{\circ}F)$

Application:

· High pressure air in mines

Markets:

- Mining
- Construction
- Equipment rental

Type of Couplings:

- Male NPT
- Eaton quick disconnect

Contact coupling manufacturer for attachment procedure and other coupling recommendations

#				<u> </u>	<u> </u>	10	$\overline{\mathbb{C}}$		9	¾ (<u> </u>	ſ	<u>a</u>	4	<u> </u>	ŀ	\rightarrow
Part N	lo.			Hose	e I.D.	Hose	O.D.		erating sure		ırst sure		mum Radius	We	ight	Le	ngth
	mtr	ft	DN	mm	in	mm	in	bar	psi	bar	psi	mm	in	kg/m	lbs/ft	mtr	ft
EHW028-08-	MXX	100	12	12,7	0.50	24,4	0.94	70,0	1000	207	3000	150	5.91	0,60	0.40	40-61	50, 100
EHW028-12-	MXX	100	19	19,0	0.75	28,0	1.10	70,0	1000	207	3000	203	9.06	0,61	0.41	40-61	50, 100
EHW028-16-	MXX	100	25	25,4	1.00	34,3	1.35	70,0	1000	207	3000	305	12.01	0,82	0.55	40-61	50, 100
EHW028-20-	MXX	100	31	31,8	1.25	41,4	1.63	70,0	1000	207	3000	385	15.16	1,10	0.74	40-61	50, 100
EHW028-24-	MXX	100	38	38,1	1.50	48,0	1.89	70,0	1000	207	3000	455	17.91	1,41	0.95	40-61	50, 100
EHW028-32-	MXX	100	51	50,8	2.00	62,0	2.44	70,0	1000	207	3000	610	24.02	2,19	1.47	40-61	50, 100
EHW028-40-	MXX	100	60	63,5	2.50	82,0	3.23	70,0	1000	207	3000	765	30.12	3,93	2.64	40-61	50, 100

Air and Multipurpose

Specialty

Refer to warnings and safety information on pages 0-1 – 0-16.

Use of damaged hose or improper use may result in bodily injury or property damage. Please consult Eaton catalog or Technical Support for proper application.

H1571

Mineforce



Construction:

Tube: Modified vinyl **Reinforcement:** 4-fiber spiral

Cover: PVC/nitrile blend

Operating Temperature:

-28°C to +66°C (-20°F to +150°F)

Application:

- For transfer of air and water
- For high pressure air tools

Markets:

- Construction
- Mining
- Food processing

Type of Couplings:

- Eaton "U" Series
- Eaton "Z" Series
- Long shank
- Eaton quick disconnect

Contact coupling manufacturer for attachment procedure and other coupling recommendations

# Part No.				Hose	الِ	Hose	O.D.	Max Op Pres		Bu Pres	rst	∆ ¶ Wei	 ight	- Len	→ ngth
	mtr	ft	DN	mm	in	mm	in	bar	psi	bar	psi	kg/m	lbs/ft	mtr	ft
H157112		50	19	19,0	0.75	30,2	1.19	28	400	110	1600	0,60	0.40		50
H157112-100		100	19	19,0	0.75	30,2	1.19	28	400	110	1600	0,60	0.40		100

Cement and Concrete

	EHK007 MAURAUDER™ Heavy Duty Concrete Pumping	C-4
	EHK007 Concrete Pumping Couplings	C-5
	$EHK006\;MAURAUDER^{\mathsf{TM}}\;Heavy\;Duty\;Plaster\;\&\;Grout\;Spraying.\;.$	C-6
D	ry Bulk	
	EHK002 Dry Bulk Suction & Discharge	C-7
	EHK016 Dry Bulk Discharge	C_8



Cement and Concrete

EHK007 MAURAUDER™ Heavy Duty Concrete Pumping



Application: High-pressure concrete pumping **Tube:** Abrasion resistant synthetic rubber **Reinforcement:** High-tensile steel cords **Cover:** Pin-pricked synthetic rubber **Temp:** -40°C to +70°C, (-40°F to +158°F)

Pressure: 85 bar / 1230 psi

EHK007 Concrete Pumping Couplings



EHK006 MAURAUDER™ HD Plaster and Grout Spraying



Application: High-pressure spraying plaster, grout, sand, gypsum, and

ready-mixed concrete **Tube:** Abrasion resistant synthetic rubber

Reinforcement: High-tensile synthetic textile and anti-static copper wire

Cover: Pin-pricked synthetic rubber **Temp:** -40°C to +70°C, (-40°F to +158°F)

Pressure: 85 bar / 1230 psi

Dry Bulk

EHK002 Dry Bulk Suction & Discharge



Application: Suction and discharge of dry bulk materials, sand, gravel and

dry cement

Tube: Abrasion resistant synthetic rubber

Reinforcement: High-tensile synthetic textile with helical wire and anti-static

copper wire

Cover: Pin-picked synthetic rubber **Temp:** -40°C to +70°C, (-40°F to +158°F)

Pressure: 10,5 bar / 150 psi

EHK016 Dry Bulk Discharge



Application: Suction and discharge of dry bulk materials, sand, gravel and dry cement

Tube: Abrasion resistant synthetic rubber

Reinforcement: High-tensile synthetic textile with anti-static copper wire

Cover: Pin-pricked synthetic rubber **Temp:** -40°C to +70°C, (-40°F to +158°F)

Pressure: 10,5 bar / 150 psi

Introduction and Safety Information



Environmental Resistance

• The tube and cover materials of the Eaton industrial hose are designed to assure maximum life and top value. They are sophisticated hoses for demanding jobs.

Built to Make Work Faster, Easier and Safer

 Moving and connecting hose several times a day isn't easy work. Each of the industrial hose is designed to be as easy to handle as safety and job performance will allow.

Honest Value

 There is only one way to make hose cost less — build it cheaper. You won't find compromises in the industrial hose. That's why we put the Eaton brand name on them.

Job Related Construction Service

 Eaton makes a variety of hose styles for material handling applications. Each product is manufactured utilizing the components and construction which make it best suited for the job to be performed.

Cement, Plaster and Grout Hose Safety Information

Important!

WARNING: Testing can be dangerous and should be done only by trained personnel using proper tools and procedures. Failure to follow such procedures might result in serious injury, death, or damage to property.

WARNING: Failure to properly follow the manufacturer's recommended procedures for the care, maintenance, and storage of a particular hose may result in its failure to perform in the manner intended and may result in serious injury, death, or damage to property.

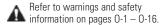
warning: Consult with the Coupling Manufacturer to make sure you choose the correct coupling and proper assembly for the application. Such matching of hose and couplings, and assembling of couplings, should be performed only by trained personnel using proper tools and procedures. Failure to follow manufacturer's instructions or failure to use trained personnel may result in serious bodily injury and/or property damage.

WARNING: Never use a hose to transfer material it is not specifically meant to transfer. Doing so could deteriorate the hose and result in leaking, hose bursting, or end blow-offs. This could lead to serious personal injury or death. Always transfer material in a hose that is designed specifically to transfer that material. This information is listed in this catalog.

warning: Consider both working pressure and pressure surges when determining "maximum" pressure. Failure to select a hose that meets both these requirements could lead to end blowoffs, hose leakage, and hose bursting. The result could be serious injury or death. The Eaton hose you choose must meet or exceed the required working pressure, and must have a safety factor to allow for surge pressure.

WARNING: Do not use hose at temperatures that exceed the hose temperature rating. Doing so could deteriorate the hose, leading to leaks, hose bursting, and end blow-offs. This could result in serious personal injury, or death.

Cement and Concrete



Use of damaged hose or improper use may result in bodily injury or property damage. Please consult Eaton catalog or Technical Support for proper application.

EHK007

MARAUDER™ Heavy Duty Concrete Pumping



Construction:

Tube: Abrasion resistant synthetic rubber

Reinforcement: High-tensile

steel cords

Cover: Pin-pricked synthetic rubber

Operating Temperature:

-40°C to +70°C (-40°F to +158°F)

Application:

• High-pressure concrete pumping

Markets:

- Construction
- Cement placement

Type of Couplings:

Victaulic male NPT

Contact coupling manufacturer for attachment procedure and other coupling recommendations

#				10	Ç)	10	$\overline{)}$	(<u></u>	¾ (<u> </u>	ſ	<u>a</u>	Ą	<u> </u>	4	+
Part I	No.			Hose	e I.D.	Hose	O.D.		Oper ssure		ırst ssure		mum Radius	Wei	ght	Leng	th
	mtr	ft	DN	mm	in	mm	in	bar	psi	bar	psi	mm	in	kg/m	lbs/ft	mtr	ft
EHK007-32-	MXX	100	51	50,8	2.00	70,0	2.76	85	1230	200	2900	275	10.83	3,03	2.04	40-61	100
EHK007-40-	MXX	100	60	63,5	2.50	88,0	3.46	85	1230	200	2900	300	11.81	4,48	3.01	40-61	100
EHK007-48-	MXX	100	80	76,2	3.00	102,0	4.02	85	1230	200	2900	350	13.78	5,46	3.67	40-61	100
EHK007-64-	MXX	100	102	101,6	4.00	130,0	5.12	85	1230	200	2900	400	15.75	8,46	5.69	40-61	100
EHK007-80-	MXX	100	130	127,0	5.00	155,0	6.10	85	1230	200	2900	500	19.69	9,63	6.47	40-61	100
EHK007-96-	MXX	100	150	152,4	6.00	180,0	7.09	85	1230	140	2030	650	25.59	10,99	7.39	40-61	100

^{*} Abrasion loss value acc. DIN53516 ≤60mm³

Cement and Concrete

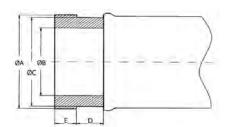
Refer to warnings and safety

information on pages 0-1 – 0-16.

Use of damaged hose or improper use may result in bodily injury or property damage. Please consult Eaton catalog or Technical Support for proper application.

EHK007 Coupling

Concrete Pumping Couplings



	2-1/	'2 in	3	in	4	in	4-1/	'2 in	5	in	5-1/	'2 in	6	in
	mm	in	mm	in	mm	in	mm	in	mm	in	mm	in	mm	in
ØΑ	89,0	3.50	90,0	3.54	114,3	4.50	127,5	5.02	142,0	5.59	148,0	5.83	175,0	6.89
ØВ	64,4	2.54	77,0	3.03	98,0	3.86	98,0	3.86	124,0	4.88	124,0	4.88	147,0	5.79
ØС	84,0	3.31	64,5	2.54	108,0	4.25	114,0	4.49	133,0	5.24	139,0	5.47	102,0	4.02
D	20,0	0.79	18,0	0.71	18,0	0.71	18,0	0.71	18,0	0.71	18,0	0.71	18,0	0.71
Е	16,0	0.63	16,5	0.65	17,0	0.67	17,0	0.67	17,0	0.67	17,0	0.67	17,0	0.67

Cement and Concrete

Refer to warnings and safety information on pages 0-1 – 0-16.

Use of damaged hose or improper use may result in bodily injury or property damage. Please consult Eaton catalog or Technical Support for proper application.

EHK006

MARAUDER™ Heavy Duty Plaster & Grout Spraying



Construction:

Tube: Abrasion resistant synthetic rubber

Reinforcement: High-tensile synthetic textile and anti-static copper wire

Cover: Pin-pricked, abrasion, ozone, and weather resistant synthetic rubber

Operating Temperature:

-40°C to +70°C (-40°F to +158°F)

Application:

 For high-pressure spraying plaster, grout, sand, gypsum, and ready mixed concrete

Markets:

- Construction
- Cement
- Swimming pool

Type of Couplings:

Victaulic male NPT

Contact coupling manufacturer for attachment procedure and other coupling recommendations

#				ĬĆ)))		7)	¾ (<u> </u>	Ą	<u> </u>	├	-
Part	No.			Hose	I.D.	Hose	O.D.		perating ssure		ırst sure	Wei	ight	Lengt	th
	mtr	ft	DN	mm	in	mm	in	bar	psi	bar	psi	kg/m	lbs/ft	mtr	ft
EHK006-16-	MXX	100	25	25,4	1.00	43,0	1.69	85	1230	178	2580	1,08	0.72	40-61	100
EHK006-20-	MXX	100	31	31,8	1.25	48,0	1.89	85	1230	178	2580	1,15	0.77	40-61	100
EHK006-24-	MXX	100	38	38,1	1.50	56,0	2.20	85	1230	178	2580	1,59	1.07	40-61	100
EHK006-32-	MXX	100	51	50,8	2.00	70,0	2.76	85	1230	178	2580	2,13	1.43	40-61	100
EHK006-40-	MXX	100	60	63,5	2.50	84,0	3.31	85	1230	178	2580	2,58	1.73	40-61	100
EHK006-48-	MXX	100	80	76,2	3.00	102,0	4.02	85	1230	178	2580	4,05	2.72	40-61	100
EHK006-56-	MXX	100	90	88,9	3.50	118,0	4.65	85	1230	178	2580	5,22	3.51	40-61	100
EHK006-64	MXX	100	102	101,6	4.00	130,0	5.12	85	1230	178	2580	5,90	3.96	40-61	100
EHK006-80-	MXX	100	130	127,0	5.00	155,0	6.10	85	1230	178	2580	6,93	4.66	40-61	100

^{*} Abrasion loss value acc. DIN53516 ≤60mm³

Dry Bulk

Refer to warnings and safety ■ information on pages 0-1 — 0-16.

Use of damaged hose or improper use may result in bodily injury or property damage. Please consult Eaton catalog or Technical Support for proper application.

EHK002

Dry Bulk Suction & Discharge*



Construction:

Tube: Abrasion resistant synthetic rubber

Reinforcement: High-tensile synthetic textile with helical wire and anti-static copper wire

Cover: Pin-pricked, abrasion, ozone, and weather resistant synthetic rubber

Operating Temperature:

-40°C to +70°C (-40°F to +158°F)

Application:

• For suction and discharge of dry bulk materials, sand, gravel and dry cement

Markets:

- Construction
- Cement
- Swimming pool

Type of Couplings:

- Cam and groove
- Combination nipple

Contact coupling manufacturer for attachment procedure and other coupling recommendations

#	‡			<u></u>	Ō)	* (ſ	_)(€	4	<u> </u>	├	→
Part N	lo.			Hose	e I.D.	Hose	O.D.	Max Pres			ırst ssure		mum Radius	Vac	uum	Wei	ight	Leng	jth
	mtr	ft	DN	mm	in	mm	in	bar	psi	bar	psi	mm	in	kPa	in/Hg	kg/m	lbs/ft	mtr	ft
EHK002-16-*	MXX	100	25	25,4	1.00	39,0	1.54	10,5	150	31	450	125	4.92	94,8	28	0,88	0.59	40-61	100
EHK002-20-*	MXX	100	31	31,8	1.25	45,0	1.77	10,5	150	31	450	160	6.30	94,8	28	1,05	0.71	40-61	100
EHK002-24-*	MXX	100	38	38,1	1.50	52,0	2.05	10,5	150	31	450	190	7.48	94,8	28	1,40	0.94	40-61	100
EHK002-32-*	MXX	100	51	50,8	2.00	66,0	2.60	10,5	150	31	450	250	9.84	94,8	28	1,98	1.33	40-61	100
EHK002-40-*	MXX	100	60	63,5	2.50	78,5	3.09	10,5	150	31	450	315	12.40	94,8	28	2,31	1.55	40-61	100
EHK002-48-*	MXX	100	80	76,2	3.00	92,0	3.62	10,5	150	31	450	380	14.96	94,8	28	3,11	2.09	40-61	100
EHK002-56-*	MXX	100	90	88,9	3.50	107,0	4.21	10,5	150	31	450	450	17.72	94,8	28	3,76	2.53	40-61	100
EHK002-64-*	MXX	100	102	101,6	4.00	120,0	4.72	10,5	150	31	450	550	21.65	94,8	28	4,55	3.06	40-61	100
EHK002-80-*	MXX	100	130	127,0	5.00	149,0	5.87	10,5	150	31	450	700	27.56	94,8	28	6,70	4.50	40-61	100
EHK002-96-*	MXX	100	150	152,4	6.00	174,5	6.87	10,5	150	31	450	850	33.46	94,8	28	8,81	5.92	40-61	100
EHK002-128-*	M20	20	200	203,2	8.00	229,0	9.02	10,5	150	31	450	1200	47.24	80,0	24	13,69	9.20	20	20
EHK002-160-*	M20	20	250	254,0	10.00	281,0	11.06	10,5	150	31	450	1600	62.99	80,0	24	17,16	11.54	20	20

^{*} Product is not stocked and only available as an MTO item. Abrasion loss value acc. DIN53516 ≤60mm³

Dry Bulk

Refer to warnings and safety information on pages 0-1 – 0-16.

Use of damaged hose or improper use may result in bodily injury or property damage. Please consult Eaton catalog or Technical Support for proper application.

EHK016

Dry Bulk Discharge



Construction:

Tube: Abrasion resistant synthetic rubber

Reinforcement: High-tensile synthetic textile with anti-static copper wire

Cover: Pin-pricked, abrasion, ozone, and weather resistant

synthetic rubber

Operating Temperature:

-40°C to +70°C (-40°F to +158°F)

Application:

 For suction and discharge of dry bulk materials, sand, gravel and dry cement

Markets:

- Construction
- Cement
- Swimming pool

Type of Couplings:

- Cam and groove
- Combination nipple

Contact coupling manufacturer for attachment procedure and other coupling recommendations

#				Į(C);	10		(9		<u> </u>	<u> </u>	<u> </u>	 	→
Part I	No.			Hose	e I.D.	Hose	O.D.	Max Pres			rst sure	Wei	ight	Len	gth
	mtr	ft	DN	mm	in	mm	in	bar	psi	bar	psi	kg/m	lbs/ft	mtr	ft
EHK016-16-	MXX	100	25	25,4	1.00	37,0	1.46	10,5	150	31,0	450	0,62	0.42	40-61	100
EHK016-20-	MXX	100	31	31,8	1.25	44,0	1.73	10,5	150	31,0	450	0,82	0.55	40-61	100
EHK016-24-	MXX	100	38	38,1	1.50	50,0	1.97	10,5	150	31,0	450	0,95	0.64	40-61	100
EHK016-28-	MXX	100	45	44,5	1.75	58,0	2.28	10,5	150	31,0	450	1,27	0.85	40-61	100
EHK016-32-	MXX	100	51	50,8	2.00	64,5	2.54	10,5	150	31,0	450	1,42	0.95	40-61	100
EHK016-40-	MXX	100	60	63,5	2.50	77,0	3.03	10,5	150	31,0	450	1,73	1.16	40-61	100
EHK016-48-	MXX	100	80	76,2	3.00	90,0	3.54	10,5	150	31,0	450	2,09	1.41	40-61	100
EHK016-56-	MXX	100	90	88,9	3.50	104,0	4.09	10,5	150	31,0	450	2,56	1.72	40-61	100
EHK016-64-	MXX	100	102	101,6	4.00	118,0	4.65	10,5	150	31,0	450	3,25	2.18	40-61	100
EHK016-80-	MXX	100	130	127,0	5.00	146,0	5.75	10,5	150	31,0	450	4,84	3.25	40-61	100
EHK016-96-	MXX	100	150	152,4	6.00	172,0	6.77	10,5	150	31,0	450	6,00	4.03	40-61	100
EHK016-128-	MXX	20	200	203,2	8.00	225,0	8.86	10,5	150	31,0	450	8,71	5.86	20-40	20
EHK016-160-	M20	20	250	254,0	10.00	276,0	10.87	10,5	150	31,0	450	11,40	7.66	20	20

^{*} Abrasion loss value acc. DIN53516 ≤60mm³

Suction & Discharge
H0060 ARMORCAT™ Corrugated Petrochemical D-6
H0554 ARMORCAT™ Petrochemical D-7
H0599 CHEMCAT™ Corrugated Petrochemical D-8
H0523 CHEMCAT™ Petrochemical D-9
EHC005 Corrugated UHMW-PE S & D
EHC004 UHMW-PE S & D
H0661 COUGAR™ Corrugated D-12
H8359 PANTHER™ Chemical D-13
H0615 Corrugated Green CROSS-LINKED™ D-14

EHC002 Flat Corrugated Chemical S & D D-16

Discharge

Tiodoo / LEEE TO/ (Tiot Elquid :	
H0346 LEOPARD™ Chemical Discharge	D-20
pecialty	
H1941 & H1942 NYALL™	D-21
H1561 CHEMEORCE™	D-22



Suction & Discharge

H0060 ARMORCAT™ Corrugated Petrochemical



Application: Transfer of acids, chemicals, solvents, and petroleum products;

Loading and unloading, pumping, suction, or gravity flow discharge

Tube: UHMW-PE FDA-approved material

Reinforcement: 2-wire braid, dual stainless steel static wire

Cover: Corrugated EPDM

Temp: -40°C to +121°C, (-40°F to +250°F) *Intermittent

Pressure: 35 bar / 500 psi

H0554 ARMORCAT™ Petrochemical



Application: Transfer of acids, chemicals, solvents, and petroleum products;

Loading and unloading, pumping, suction, or gravity flow discharge

Tube: UHMW-PE FDA-approved material

Reinforcement: 2-wire braid, dual stainless steel static wire,

and helical wire Cover: EPDM

Temp: -40°C to +121°C, (-40°F to +250°F) *Intermittent **Pressure:** 35 bar / 500 psi

H0599 CHEMCAT™ Corrugated Petrochemical



Application: Transfer of acids, chemicals, solvents, and petroleum products;

Loading and unloading, pumping, suction, or gravity flow discharge

Tube: UHMW-PE FDA-approved material Reinforcement: 2-ply fiber with dual helical wire

Cover: Corrugated EPDM

Temp: -40°C to +121°C, (-40°F to +250°F) *Intermittent

Pressure: 12,1-20,7 bar / 175-300 psi

H0523 CHEMCAT™ Petrochemical



Application: Transfer of acids, chemicals, solvents, and petroleum products,

and food transfer


Tube: UHMW-PE FDA-approved material Reinforcement: 2-ply fiber and dual helical wires

Cover: EPDM

Temp: -40°C to +121°C, (-40°F to +250°F) *Intermittent

Pressure: 12,1-20,7 bar / 175-300 psi

EHC005 Corrugated UHMW-PE S & D



Application: Transfer of acids, chemicals, solvents and petroleum products

Tube: UHMW-PE F DA-approved material

Reinforcement: High-tensile synthetic textile, steel helical wire

and anti-static copper wire Cover: Corrugated EPDM

Temp: -40°C to +80°C, (-40°F to +176°F) **Pressure:** 10,5 bar / 150 psi

EHC004 UHMW-PE S & D



Application: Suction and discharge of chemicals, and solvents

Tube: UHMW-PE FDA-approved material

Reinforcement: High-tensile synthetic textile, steel helical wire

and anti-static copper wire Cover: EPDM rubber

Temp: -40°C to +80°C, (-40°F to +176°F)

Pressure: 10,5 bar / 150 psi

H0661 COUGAR™ Corrugated



Application: In-plant transfer of chemicals, alcohols, acids and petroleum

Tube: CPF

Reinforcement: 2-ply fiber with helical wire Cover: EPDM Temp: -43°C to +135°C, (-45°F to +275°F)

Pressure: 12,1 bar / 175 psi

H8359 PANTHER™ Chemical



Application: Transfer of acids, chemicals, solvents and petroleum products

Tube: XLPE

Reinforcement: 2-ply fiber with helical wire

Cover: EPDM

Temp: -43°C to +66°C, (-45°F to +150°F) Pressure: 12,1-17,2 bar / 175-250 psi

H0615 Corrugated Green CROSS-LINKED™



Application: Transfer of acids, chemicals, solvents, and petroleum products;

loading and unloading, pumping, suction, or gravity flow discharge

Tube: XLPE

Reinforcement: 2-ply fiber with helical wire

Cover: Corrugated EPDM

Temp: -43°C to +66°C, (-45°F to +150°F) Pressure: 12,1-17,2 bar / 175-250 psi

H0378 Green CROSS-LINKED™



Application: Transfer of acids, chemicals, solvents, and petroleum products;

Loading and unloading, pumping, suction, or gravity flow discharge

Tube: XLPE

Reinforcement: 2-ply fiber, with helical wire

Cover: EPDM

Temp: -43°C to +66°C, (-45°F to +150°F) Pressure: 12,1-17,2 bar / 175-250 psi

EHC002 Flat Corrugated Chemical S & D



Application: Transfer of acids, chemicals, solvents and petroleum products

Tube: PE blend

Reinforcement: High-tensile synthetic textile, dual steel helical wire and anti-static copper wire

Cover: Flat corrugated EPDM

Temp: -40°C to +80°C, (-40°F to +176°F)

Pressure: 10,5 bar / 150 psi

EHC001 Chemical S & D



Application: Transfer of acids, chemicals, solvents and petroleum products

Tube: PE blend

Reinforcement: High-tensile synthetic textile, dual steel helical wire

and anti-static copper wire

Cover: EPDM

Temp: -40°C to +80°C, (-40°F to +176°F)

Pressure: 10,5 bar / 150 psi

H0345 TIGER™ Chemical S & D



Application: Transfer of acids, chemicals, solvents, and petroleum products;

loading and unloading, pumping, suction, or gravity flow discharge

Tube: EPDM

Reinforcement: 2-ply fiber with helical wire **Cover:** EPDM

Temp: -43°C to +82°C, (-45°F to +180°F)

Pressure: 10,5 bar / 150 psi

Discharge

H9699 ALLEYCAT™ Hot Liquid



Application: For inplant transfer of cleaning solutions

Tube: EPDM

Reinforcement: 2-wire braid with anti-static wire

Cover: EPDM

Temp: -40°C to +149°C, (-40°F to +300°F)

Pressure: 41 bar / 600 psi

H0346 LEOPARD™ Chemical Discharge



Application: Transfer of acids, chemicals, solvents, and petroleum products; loading and unloading, pumping, suction, or gravity flow discharge

Tube: EPDM

Reinforcement: 2-ply fiber

Cover: EPDM

Temp: -43°C to +82°C, (-45°F to +180°F) **Pressure:** 7,0-10,5 bar / 100-150 psi

Specialty

H1941 & H1942 NYALL™



Application: Spray pesticides, fertilizers and paint

Tube: Nylon

Reinforcement: 1- or 2-fiber braid Cover: Neoprene or Vinyl Nitrile Temp: -34°C to +71°C, (+30°F to +160°F) Pressure: 35-52 bar / 500-750 psi

H1561 CHEMFORCE™



Application: Spray pesticides, fertilizers and paint

Tube: PVC/Polyurethane blend **Reinforcement:** 4-spiral fiber

Cover: PVC

Temp: -9°C to +71°C, (+15°F to +160°F)

Pressure: 41 bar / 600 psi

Introduction and Safety Information



Remove the Guesswork from Selecting, Buying and Using Critical Application Hose

• When you're handling easily contaminated or hazardous material it is critical to select the proper hose. The high visibility branding and color coding removes the guess work for hose selection.

Environmental Resistance

• The tube and cover materials of Eaton Industrial hose products are designed to assure maximum hose life at a superior value to the customer. Specialty service Eaton hoses are sophisticated transfer products for demanding jobs. Exceptional aging, weathering and heat resistant properties keep the hose flexible and easy to use.

Variety and Selection

Eaton offers a variety of choices to meet all of your chemical needs. Whether
you need a color coded system, flexibility, or wide chemical tolerances, Eaton
can meet your needs.

Chemical Hose Safety Information

Important!

WARNING: A failure of chemical hose in service can result in serious injury, death, or damage to property.

All chemical hose manufacturers recommend specific hose constructions to handle various chemicals.

IF AFTER CAREFUL REVIEW OF THE CHEMICAL RESISTANCE CHART FOUND IN THIS CATALOG, YOU HAVE ANY QUESTIONS ABOUT PROPER SELECTION OF THE HOSE, DO NOT USE OR RECOMMEND THE HOSE WITHOUT FIRST CONSULTING EATON FOR TECHNICAL ASSISTANCE. IF YOU DO NOT HAVE A MOST RECENT COPY, CONTACT CUSTOMER SUPPORT AT 1-888-258-0222. FOR GLOBAL SUPPORT, CONTACT YOUR LOCAL EATON REPRESENTATIVE.

The chemical resistance chart lists the more commonly used materials, chemicals, solvents, oils, etc. The recommendations are based on room temperature and pressure conditions normally recommended for the particular type of hose being used. Where conditions beyond this can be met readily, they have been so indicated; where conditions are not normal and cannot be readily met, Eaton should always be consulted. The chart does not imply conformance to the Food & Drug Administration requirements or Federal or State Laws when handling food products. The list of chemicals is offered as a guide to the chemical resistance properties of the tube material of the hoses shown. It should be used as a guide only, as the degree of resistance of any elastomer with a particular fluid depends upon such variables

as temperature, concentration, pressure conditions, velocity of flow, duration of exposure, aeration, stability of the fluid, etc. Therefore, when in doubt, it is advisable not to use the hose and you should contact your Eaton representative for assistance. Do not use chemical hose at temperatures or pressures above those recommended by the manufacturer. All operators must be thoroughly trained in the care and use of this hose and must at all times wear protective clothing. A hose or system failure could cause the release of a poisonous, corrosive or flammable material.

warning: If cover blisters exist, be careful not to pop them. If the hose was damaged in such a way that material was allowed to leak between the cover and inner tube, the blisters may contain this material. If the material is hazardous and splatters when the blisters are popped, it could cause serious physical injury.

WARNING: Failure to properly follow the manufacturer's recommended procedures for the care, maintenance, and storage of a particular hose may result in its failure to perform in the manner intended and may result in serious injury, death, or damage to property.

WARNING: Testing can be dangerous and should be done only by trained personnel using proper tools and procedures. Failure to follow such procedures might result in serious injury, death, or damage to property.

Introduction and Safety Information

Chemical Service Hose Maintenance, Testing and Inspection

Foreword

The object of the following procedures is to detect any weakness in a hose assembly before the weakness causes failure of a hose in service. While these testing and inspection procedures may be applied to any hose, the periodic testing and inspection procedures outlined herein are mandatory for all hoses.

Rules for proper selection, handling, use and storage of hose are to be carefully followed. It is imperative that hose, while in storage or in service, not be subjected to any form of abuse such as kinking, exposure to an environment involving extremes of temperature, corrosive or oxidizing fumes or liquids, oils and solvents, ozone, etc. The procedures outlined in the ARPM Hose Handbook, Chapter IX, Care, Maintenance and Storage of Hose should be followed carefully.

Scope

This procedure is intended as a guide for the inspection, maintenance, and testing of chemical hose. It covers hose containing carcass reinforcements of woven fiber fabric; fiber cords; fiber or wire braids; flat, oval or round wire helix; spiral wire or cable; or any combinations of these reinforcements. Chemical hose is available with various types of ends or, where specified, suitable metal fittings.

Handling

Crushing or kinking of the hose can cause severe damage to the reinforcement. Care should be exercised to prevent mishandling.

Do not drag the hose or lift large bore hose from the middle of its length with the ends hanging down. Limit the curvature of the hose to the bend radius recommended by the manufacturer and avoid sharp bends at the end fittings and at manifold connections.

Operation

Important: Personnel involved in an operation using chemical hose must use safety precautions such as wearing eye or face protection, rubber gloves, boots, and other types of protective clothing.

Pressures and temperatures are to be monitored to see that the hose is not exposed to conditions above specified limits. Exceeding specified limits could injure the hose and result in damage to property and serious bodily harm.

Never allow chemicals to drip on the exterior of a hose or allow hose to lay in a pool of chemicals since the hose cover may not have the chemical resistance of the tube. Should a corrosive material come in contact with the reinforcing material, early failure could result.

If kinking or crushing occurs, examine the hose carefully, and, if the outside diameter is reduced 5% to 20%, the hose must be immediately subjected to the Hydrostatic Pressure Test and Examination. If the reduction in diameter is more than 20%, retire the hose from service.

Care must be taken when different chemicals are conveyed in the same hose; the chemicals may react and shorten the service life of the hose. When it is impractical to disconnect the hose line after use, drain any remaining chemical from the hose.

Storage

Before placing chemical hose in storage, the hose must be completely drained and any potentially explosive vapors or corrosive residues flushed out.

WARNING: EXTREME CARE MUST BE TAKEN WHEN FLUSHING OUT A CHEMICAL HOSE WITH WATER; SOME CHEMICALS, SUCH AS CONCENTRATED ACIDS, MAY REACT WITH WATER AND CAUSE SPATTERING WHICH COULD RESULT IN SERIOUS INJURY TO EYES OR OTHER AREAS OF THE BODY.

When flushing a hose, disposal of the effluent must be made in such a manner that environmental problems are not created.

Chemical hose should be stored so that air can circulate through it. This procedure helps extend the life of the hose. Hose should be stored in a cool, dark, dry place at a temperature less than 100°F (38°C).

Frequency of Inspection and Pressure Testing When chemical hose is used in bulk transfer service, it shall be visually inspected daily and hydrostatically tested every 90 days. The details of the examination and testing are listed in this catalog. An inspection card and recording system should be adopted for chemical hose used in dock applications.

WARNING: Consult with the coupling manufacturer to make sure you choose the correct coupling and proper assembly for the application. Such matching of hose and couplings, and assembling of couplings, should be performed only by trained personnel using proper tools and procedures. Failure to follow manufacturer's instructions or failure to use trained personnel may result in serious bodily injury and/or property damage.

WARNING: Never use a hose to transfer material it is not specifically meant to transfer. Doing so could deteriorate the hose and result in leaking, hose bursting, or end blow-offs. This could lead to serious personal injury or death. Always transfer material in a hose that is designed specifically to transfer that material. This information is listed in this catalog.

WARNING: Kinks can cause hose to burst, leading to bodily harm.

This information taken from the ARPM, Hose Technical Information Sub Committee, IP-11-7 Chemical Hose, Copyright 1979, Revised 1987. (202) 682-1338

Suction & Discharge

Refer to warnings and safety information on pages 0-1 — 0-16.

Use of damaged hose or improper use may result in bodily injury or property damage. Please consult Eaton catalog or Technical Support for proper application.

H0060

ARMORCAT™ Corrugated Petrochemical



Construction:

Tube: UHMW–PE FDA-approved material

Reinforcement: 2-wire braid, dual stainless steel anti-static wire

Cover: Corrugated EPDM

Operating Temperature:

-40°C to +121°C (-40°F to +250°F) WARNING: Intermittent

Application:

- For transfer of acids, chemicals, solvents, and petroleum products
- Loading and unloading, pumping, suction, or gravity flow discharge

Markets:

- Chemical petroleum industry
- In-plant transfers
- Tank truck
- Paper/pulp industry
- Bulk hauling
- Oil and gas exploration

Type of Couplings:

- Cam and groove
- Combination nipple
- Male NPT

Contact coupling manufacturer for other coupling recommendations including proper metal selection (stainless, aluminium, brass etc.) and attachment procedure with crimp specifications.

# Part N	о.			∭	Ō	Hose)	Max Op Pres			urst ssure	Minii Bend I	mum	Vaci		∆ 1 Wei	 ight	- -	→ ngth
	mtr	ft	DN	mm	in	mm	in	bar	psi	bar	psi	mm	in	kPa	in/Hg	kg/m	lbs/ft	mtr	ft
H006032-		100	51	50,8	2.00	65,9	2.59	35	500	138	2000	254,0	10.00	94,8	28	2,31	1.55		100
H006032-		150	51	50,8	2.00	65,9	2.59	35	500	138	2000	254,0	10.00	94,8	28	2,31	1.55		150

Suction & Discharge

Refer to warnings and safety \blacksquare information on pages 0-1 – 0-16.

Use of damaged hose or improper use may result in bodily injury or property damage. Please consult Eaton catalog or Technical Support for proper application.

H0554

ARMORCAT™ Petrochemical



Construction:

Tube: UHMW-PE FDA-approved material

Reinforcement: 2-wire braid, dual stainless steel anti-static wire, 3.00" and 4.00" helical wire

Cover: EPDM

Operating Temperature:

-40°C to +121°C $(-40^{\circ}F to +250^{\circ}F)$ WARNING: Intermittent

Application:

- For transfer of acids, chemicals, solvents, and petroleum products
- · Loading and unloading, pumping, suction, or gravity flow discharge

Markets:

- Chemical petroleum industry
- In-plant transfers
- Tank truck
- Paper/pulp industry
- Bulk hauling
- Oil and gas exploration

Type of Couplings:

- Cam and groove
- Combination nipple
- Male NPT

Contact coupling manufacturer for other coupling recommendations including proper metal selection (stainless, aluminium, brass etc.) and attachment procedure with crimp specifications.

#	:			1	Ó	10			0		O		7	Э	\in	4	2		\rightarrow
Part N	lo.			Hose	ı.D.	Hose	O.D.	Max Op Pres			urst ssure	Minii Bend I	mum Radius	Vacu	ıum	Wei	ight	Ler	ngth
	mtr	ft	DN	mm	in	mm	in	bar	psi	bar	psi	mm	in	kPa	in/Hg	kg/m	lbs/ft	mtr	ft
H055416		50	25	25,4	1.00	38,7	1.52	35	500	138	2000	152,4	6.00	94,8	28	0,82	0.55		50
H055416-		150	25	25,4	1.00	38,7	1.52	35	500	138	2000	152,4	6.00	94,8	28	0,82	0.55		150
H055424-		150	38	38,1	1.50	50,0	1.97	35	500	138	2000	203,2	8.00	94,8	28	1,44	0.97		150
H055432		50	51	50,8	2.00	65,9	2.59	35	500	138	2000	254,0	10.00	94,8	28	2,31	1.55		50
H055432-		100	51	50,8	2.00	65,9	2.59	35	500	138	2000	254,0	10.00	94,8	28	2,31	1.55		100
H055448		50	80	76,2	3.00	95,3	3.75	35	500	138	2000	558,8	22.00	94,8	28	3,44	2.31		50
H055448-		150	80	76,2	3.00	95,3	3.75	35	500	138	2000	558,8	22.00	94,8	28	3,44	2.31		150
H055464-		150	102	101,6	4.00	121,2	4.77	35	500	138	2000	558,8	22.00	94,8	28	6,28	4.22		150

Suction & Discharge

Refer to warnings and safety information on pages 0-1 – 0-16.

Use of damaged hose or improper use may result in bodily injury or property damage. Please consult Eaton catalog or Technical Support for proper application.

H0599

CHEMCAT™ Corrugated Petrochemical



Construction:

Tube: UHMW–PE FDA-approved material

Reinforcement: 2-ply fiber with dual helical wire

Cover: Corrugated EPDM

Operating Temperature:

-40°C to +121°C (-40°F to +250°F) WARNING: Intermittent

Application:

- For transfer of acids, chemicals, solvents, and petroleum products
- Loading and unloading, pumping, suction, or gravity flow discharge

Markets:

- Chemical petroleum industry
- In-plant transfers
- Tank truck
- Paper/pulp industry
- Bulk hauling
- Oil and gas exploration

Type of Couplings:

- Cam and groove
- Combination nipple
- Male NPT

Contact coupling manufacturer for other coupling recommendations including proper metal selection (stainless, aluminium, brass etc.) and attachment procedure with crimp specifications.

#				Ţ	(Ö)	10	\supset		<u></u>	Ą		ſ	7		()∈	A	<u> </u>	ŀ	→
Part N	lo.			Hose	e I.D.	Hose		Max Op Pres			ırst ssure	Minir Bend F		Vac	uum	Wei	ght	Le	ength
	mtr	ft	DN	mm	in	mm	in	bar	psi	bar	psi	mm	in	kPa	in/Hg	kg/m	lbs/ft	mtr	ft
H059916-		150	25	25,4	1.00	38,9	1.53	20,7	300	83	1200	76,2	3.00	94,8	28	0,82	0.55		150
H059920-		150	31	31,8	1.25	47,6	1.87	20,7	300	83	1200	101,6	4.00	94,8	28	1,00	0.67		150
H059924-		100	38	38,1	1.50	54,0	2.13	20,7	300	83	1200	101,6	4.00	94,8	28	1,32	0.89		50, 100
H059932-		100	51	50,8	2.00	67,0	2.64	20,7	300	83	1200	127,0	5.00	94,8	28	1,73	1.16		50, 100
H059948-		100	80	76,2	3.00	92,2	3.63	20,7	250	70	1000	165,1	6.50	94,8	28	2,50	1.68		50, 100
H059964-		150	102	101,6	4.00	118,7	4.67	12,1	175	48	700	241,3	9.50	94,8	28	3,36	2.26		150

Suction & Discharge

Refer to warnings and safety \blacktriangle information on pages 0-1 – 0-16.

Use of damaged hose or improper use may result in bodily injury or property damage. Please consult Eaton catalog or Technical Support for proper application.

H0523

CHEMCAT™ Petrochemical



Construction:

Tube: UHMW-PE FDA-approved material

Reinforcement: 2-ply fiber and dual helical wires

Cover: EPDM

Operating Temperature:

-40°C to +121°C (-40°F to +250°F) WARNING: Intermittent

Application:

- For transfer of acids, chemicals, solvents, and petroleum products
- Food transfer

Markets:

- Chemical petroleum industry
- In-plant transfers
- Tank truck
- Paper/pulp industry
- Bulk hauling
- Ship building
- Forest products

Type of Couplings:

- Cam and groove
- Combination nipple
- Male NPT

Contact coupling manufacturer for other coupling recommendations including proper metal selection (stainless, aluminium, brass etc.) and attachment procedure with crimp specifications.

#		ĮĆ	Ď.		\supset	Manual)			r	-)	\in	4	<u> </u>		→
Part No.		Hose	I.D.	Hose	O.D.		perating sure		irst sure	Minir Bend F		Vacı	ıum	Wei	ight	Leng	gth
	DN	mm	in	mm	in	bar	psi	bar	psi	mm	in	kPa	in/Hg	kg/m	lbs/ft	mtr	ft
H052312XX-100	19	19,0	0.75	30,6	1.20	20,7	300	83	1200	101,6	4.00	94,8	28	0,46	0.31	30,5	100
H052316XX-100	25	25,4	1.00	38,9	1.53	20,7	300	83	1200	139,7	5.50	94,8	28	0,82	0.55	30,5	100
H052320XX-100	31	31,8	1.25	47,8	1.88	20,7	300	83	1200	152,4	6.00	94,8	28	1,00	0.67	30,5	100
H052324XX-100	38	38,1	1.50	54,1	2.13	20,7	300	83	1200	190,5	7.50	94,8	28	1,33	0.89	30,5	100
H052332XX-100	51	50,8	2.00	66,8	2.63	20,7	300	83	1200	203,2	8.00	94,8	28	1,74	1.16	30,5	100
H052340XX-100	60	63,5	2.50	79,5	3.13	20,7	300	83	1200	203,2	8.00	94,8	28	2,13	1.42	30,5	100
H052348XX-100	80	76,2	3.00	92,2	3.63	17,2	250	70	1000	228,6	9.00	94,8	28	2,52	1.68	30,5	100
H052364XX-100	102	101,6	4.00	118,6	4.67	12,1	175	48	700	381,0	15.00	94,8	28	3,39	2.26	30,5	100

^{*} Additional lengths available on select items

^{**} XX notes color; GN for green, PR for purple

ChemicalSuction & Discharge

Refer to warnings and safety information on pages 0-1 – 0-16.

Use of damaged hose or improper use may result in bodily injury or property damage. Please consult Eaton catalog or Technical Support for proper application.

EHC005

Corrugated UHMW-PE Suction & Discharge



Construction:

Tube: UHMW-PE FDA Approved

Reinforcement: High-tensile synthetic textile, steel helical wire and anti-static copper

wire

Cover: Corrugated EPDM

Operating Temperature:

-40°C to +80°C (-40°F to +176°F)

Application:

 For transfer of acids, chemicals, solvents, and petroleum products

Markets:

- Chemical petroleum industry
- In-plant transfers
- Tank truck
- Paper/pulp industry
- Bulk hauling
- Oil and gas exploration

Type of Couplings:

- Cam and groove
- Combination nipple
- Male MPT

Contact coupling manufacturer for other coupling recommendations including proper metal selection (stainless, aluminium, brass etc.) and attachment procedure with crimp specifications.

#				IÇ	Ď.	C)	(7) Max			ırst		mum)(4		├	-
Part No	D		DN	Hose	l.D.	Hose	O.D.	Pres	sure	Pres	sure	Bend	Radius	Vac	uum	Wei	ght	Leng	gth
	mtr	ft	DN	mm	in	mm	in	bar	psi	bar	psi	mm	in	kPa	in/Hg	kg/m	lbs/ft	mtr	ft
EHC005-12GN-	MXX	100	19	19,0	0.75	29,0	1.14	10,5	150	41	600	90	3.54	94,8	28	0,57	0.38	40-61	100
EHC005-16GN-	MXX	100	25	25,4	1.00	36,0	1.42	10,5	150	41	600	110	4.33	94,8	28	0,76	0.51	40-61	100
EHC005-20GN-	MXX	100	31	31,8	1.25	44,0	1.69	10,5	150	41	600	150	5.91	94,8	28	1,08	0.73	40-61	100
EHC005-24GN-	MXX	100	38	38,1	1.50	50,0	1.97	10,5	150	41	600	175	6.89	94,8	28	1,24	0.83	40-61	100
EHC005-32GN-	MXX	100	51	50,8	2.00	65,0	2.56	10,5	150	41	600	250	9.84	94,8	28	1,96	1.32	40-61	100
EHC005-40GN-	MXX	100	60	63,5	2.50	78,0	3.07	10,5	150	41	600	325	12.80	94,8	28	2,33	1.57	40-61	100
EHC005-48GN-	MXX	100	80	76,2	3.00	91,0	3.58	10,5	150	41	600	450	17.72	94,8	28	2,99	2.01	40-61	100
EHC005-64GN-	MXX	100	102	101,6	4.00	118,0	4.69	10,5	150	41	600	650	25.59	94,8	28	4,28	2.87	40-61	100

^{*}Product available in additional colors on a MTO basis

Suction & Discharge

Refer to warnings and safety ■ information on pages 0-1 — 0-16.

Use of damaged hose or improper use may result in bodily injury or property damage. Please consult Eaton catalog or Technical Support for proper application.

EHC004

UHMW-PE Suction & Discharge*



Construction:

Tube: UHMW-PE FDA Approved

Reinforcement: High-tensile synthetic textile, steel helical wire and anti-static copper wire

Cover: EPDM rubber

Operating Temperature:

-40°C to +80°C $(-40^{\circ}F \text{ to } +176^{\circ}F)$

Application:

• For suction and discharge of chemicals and solvents

Markets:

- Chemical petroleum industry
- In-plant transfers
- Tank truck
- Paper/pulp industry
- Bulk hauling
- Oil and gas exploration

Type of Couplings:

- Cam and groove
- Combination nipple
- Male NPT

Contact coupling manufacturer for other coupling recommendations including proper metal selection (stainless, aluminium, brass etc.) and attachment procedure with crimp specifications.

#				IC	Ď,)	0	,				7)) (4	<u> </u>	├	*
Part No.				Hose	I.D.	Hose	O.D.	Max (rst sure		imum Radius	Vac	uum	Wei	ight	Leng	yth
	mtr	ft	DN	mm	in	mm	in	bar	psi	bar	psi	mm	in	kPa	in/Hg	kg/m	lbs/ft	mtr	ft
EHC004-12GN-*	MXX	100	19	19,0	0.75	31	1.22	10,5	150	41,0	600	80	3.15	94,8	28	0,69	0.46	40-61	100
EHC004-16GN-*	MXX	100	25	25,4	1.00	37	1.46	10,5	150	41,0	600	110	4.33	94,8	28	0,82	0.55	40-61	100
EHC004-20GN-*	MXX	100	31	31,8	1.25	45	1.77	10,5	150	41,0	600	165	6.50	94,8	28	1,12	0.75	40-61	100
EHC004-24GN-*	MXX	100	38	38,1	1.50	52	2.05	10,5	150	41,0	600	225	8.86	94,8	28	1,50	1.01	40-61	100
EHC004-28GN-*	MXX	100	45	44,5	1.75	59	2.32	10,5	150	41,0	600	285	11.22	94,8	28	1,82	1.22	40-61	100
EHC004-32GN-*	MXX	100	51	50,8	2.00	67	2.64	10,5	150	41,0	600	350	13.78	94,8	28	2,28	1.53	40-61	100
EHC004-40GN-*	MXX	100	60	63,5	2.50	80	3.15	10,5	150	41,0	600	450	17.72	94,8	28	2,78	1.87	40-61	100
EHC004-44GN-*	MXX	100	70	70,0	2.75	87	3.43	10,5	150	41,0	600	550	21.65	94,8	28	3,18	2.14	40-61	100
EHC004-48GN-*	MXX	100	80	76,2	3.00	93	3.66	10,5	150	41,0	600	800	31.50	94,8	28	3,32	2.23	40-61	100
EHC004-64GN-*	MXX	100	102	101,6	4.00	120	4.72	10,5	150	41,0	600	1200	47.24	94,8	28	4,88	3.28	40-61	100

^{*}Product is not stocked and only available as an MTO item. Product also available in BK-Black and BU-Blue

Suction & Discharge

Refer to warnings and safety information on pages 0-1 – 0-16.

Use of damaged hose or improper use may result in bodily injury or property damage. Please consult Eaton catalog or Technical Support for proper application.

H0661

COUGAR™ Corrugated



Construction:

Tube: CPE

Reinforcement: 2-ply fiber

with helical wire Cover: EPDM

Operating Temperature:

-43°C to +135°C $(-45^{\circ}F \text{ to } +275^{\circ}F)$

Application:

• For in-plant transfer of chemicals, alcohols, acids and petroleum products

Markets:

- In-plant transfers
- Tank truck
- Paper/pulp industry

Type of Couplings:

- Cam and groove
- Combination nipple
- Male NPT

Contact coupling manufacturer for other coupling recommendations including proper metal selection (stainless, aluminium, brass etc.) and attachment procedure with crimp specifications.

#				<u> </u>	Ō)	Max Or	erating	∭ Bu	S)	(7 Minir)	\in	45	2	 -	→
Part N	lo.			Hose	l.D.	Hose	O.D.	Pres	sure	Pres	ssure	Bend F	Radius	Vacu	uum	We	ight	Len	gth
	mtr	ft	DN	mm	in	mm	in	bar	psi	bar	psi	mm	in	kPa	in/Hg	kg/m	lbs/ft	mtr	ft
H066132-		150	51	50,8	2.00	67,0	2.64	12,1	175	48	700	152,4	6.00	94,8	28	1,73	1.16		150
H066148-		150	80	76,2	3.00	92,2	3.63	12,1	175	48	700	229,0	9.00	94,8	28	2,50	1.68		150

Suction & Discharge

Refer to warnings and safety information on pages 0-1 – 0-16.

Use of damaged hose or improper use may result in bodily injury or property damage. Please consult Eaton catalog or Technical Support for proper application.

H8359

PANTHER™ Chemical



Construction:

Tube: XLPE

Reinforcement: 2-ply fiber

with helical wire Cover: EPDM

Operating Temperature:

-43°C to +66°C $(-45^{\circ}F \text{ to } +150^{\circ}F)$

Application:

• For transfer of acids, chemicals, solvents, and petroleum products

Markets:

- Chemical petroleum industry
- In-plant transfers
- Tank truck
- Paper/pulp industry
- Bulk hauling

Type of Couplings:

- Cam and groove
- Combination nipple
- Male NPT

Contact coupling manufacturer for other coupling recommendations including proper metal selection (stainless, aluminium, brass etc.) and attachment procedure with crimp specifications.

#				1	Ö		\supset		7	\$		ſ	J)(4	A	 	$\rightarrow $
Part N	lo.			Hose	e I.D.	Hose	O.D.	Max Op Pres			ırst ssure	Minir Bend F		Vac	uum	We	ight	Len	gth
	mtr	ft	DN	mm	in	mm	in	bar	psi	bar	psi	mm	in	kPa	in/Hg	kg/m	lbs/ft	mtr	ft
H835916-		150	25	25,4	1.00	38,9	1.53	17,2	250	70	1000	127,0	5.00	94,8	28	1,07	0.72		150
H835920-		150	31	31,8	1.25	47,6	1.87	17,2	250	70	1000	203,2	8.00	94,8	28	1,28	0.86		150
H835924-		150	38	38,1	1.50	54,0	2.13	17,2	250	70	1000	203,2	8.00	94,8	28	1,32	0.89		150
H835932-		150	51	50,8	2.00	66,7	2.63	17,2	250	70	1000	228,6	9.00	94,8	28	1,68	1.13		150
H835940-		150	60	63,5	2.50	79,4	3.13	12,1	175	48	700	304,8	12.00	94,8	28	2,08	1.40		150
H835948-		150	80	76,2	3.00	92,1	3.63	12,1	175	48	700	406,4	16.00	94,8	28	2,44	1.64		150
H835964-		150	102	101,6	4.00	119,1	4.69	12,1	175	48	700	533,4	21.00	94,8	28	3,56	2.39		150

Suction & Discharge

Refer to warnings and safety information on pages 0-1 – 0-16.

Use of damaged hose or improper use may result in bodily injury or property damage. Please consult Eaton catalog or Technical Support for proper application.

H0615

Corrugated Green CROSS-LINKED™



Construction:

Tube: XLPE

Reinforcement: 2-ply fiber

with helical wire

Cover: Corrugated EPDM

Operating Temperature:

-43°C to +66°C (-45°F to +150°F)

Application:

- For transfer of acids, chemicals, solvents, and petroleum products
- Loading and unloading, pumping, suction, or gravity flow discharge

Markets:

- Chemical petroleum industry
- In-plant transfers
- Tank truck
- Paper/pulp industry
- Bulk hauling
- Oil and gas exploration

Type of Couplings:

- Cam and groove
- Combination nipple
- Male NPT

Contact coupling manufacturer for other coupling recommendations including proper metal selection (stainless, aluminium, brass etc.) and attachment procedure with crimp specifications.

# Part N	lo.			Hose	Ö e I.D.	() Hose	O.D.	Max Op Pres			urst ssure	Minii Bend I	num	Vacu	Jum	∆] Wei	<u></u>	← Len	→
	mtr	ft	DN	mm	in	mm	in	bar	psi	bar	psi	mm	in	kPa	in/Hg	kg/m	lbs/ft	mtr	ft
H061532-		150	51	50,8	2.00	66,7	2.63	17,2	250	70	1000	152,4	7.00	94,8	28	1,68	1.13		150
H061548-		150	80	76,2	3.00	92,1	3.63	12,1	175	48	700	304,8	12.00	94,8	28	2,44	1.64		150

Suction & Discharge

Refer to warnings and safety ■ information on pages 0-1 — 0-16.

Use of damaged hose or improper use may result in bodily injury or property damage. Please consult Eaton catalog or Technical Support for proper application.

H0378

Green CROSS-LINKED™



Construction:

Tube: XLPE

Reinforcement: 2-ply fiber

with helical wire Cover: EPDM

Operating Temperature:

-43°C to +66°C $(-45^{\circ}F \text{ to } +150^{\circ}F)$

Application:

- For transfer of acids, chemicals, solvents, and petroleum products
- · Loading and unloading, pumping, suction, or gravity flow discharge

Markets:

- · Chemical petroleum industry
- In-plant transfers
- Tank truck
- Paper/pulp industry
- Bulk hauling
- Oil and gas exploration

Type of Couplings:

- Cam and groove
- Combination nipple
- Male NPT

Contact coupling manufacturer for other coupling recommendations including proper metal selection (stainless, aluminium, brass etc.) and attachment procedure with crimp specifications.

#	•				IO	Ţ		(Max Op) perating	∭ Ri	urst	(7 Minir	_	Э	\in	4	<u> </u>	 	→
Part N	lo.			Hose	I.D.	Hose	O.D.	Pres			ssure	Bend F		Vac	uum	Wei	ght	Len	gth
	mtr	ft	DN	mm	in	mm	in	bar	psi	bar	psi	mm	in	kPa	in/Hg	kg/m	lbs/ft	mtr	ft
H037816-		150	25	25,4	1.00	38,9	1.53	17,2	250	70	1000	127,0	5.00	94,8	28	1,07	0.72		150
H037820-		150	31	31,8	1.25	47,6	1.87	17,2	250	70	1000	203,2	8.00	94,8	28	1,28	0.86		150
H037824-		150	38	38,1	1.50	54,0	2.13	17,2	250	70	1000	203,2	8.00	94,8	28	1,32	0.89		150
H037832-		150	51	50,8	2.00	66,7	2.63	17,2	250	70	1000	228,6	9.00	94,8	28	1,68	1.13		150
H037848-		150	80	76,2	3.00	92,1	3.63	12,1	175	48	700	406,4	16.00	94,8	28	2,44	1.64		150
H037864-		150	102	101,6	4.00	119,1	4.67	12,1	175	48	700	533,4	21.00	94,8	28	3,56	2.39		150

Chemical Suction & Discharge

Refer to warnings and safety ■ information on pages 0-1 — 0-16.

Use of damaged hose or improper use may result in bodily injury or property damage. Please consult Eaton catalog or Technical Support for proper application.

EHC002

Flat Corrugated Chemical Suction & Discharge



Construction:

Tube: PE blend

Reinforcement: High-tensile synthetic textile, dual steel helical wire and anti-static

copper wire

Cover: Flat corrugated EPDM

rubber

Operating Temperature:

-40°C to +80°C (-40°F to +176°F)

Application:

• For transfer of acids, chemicals, solvents, and petroleum products

Markets:

- Chemical petroleum industry
- In-plant transfers
- Tank truck
- Paper/pulp industry
- Bulk hauling
- Oil and gas exploration

Type of Couplings:

- Cam and groove
- Combination nipple
- Male NPT

Contact coupling manufacturer for other coupling recommendations including proper metal selection (stainless, aluminium, brass etc.) and attachment procedure with crimp specifications.

#				IÇ)))	C				_	7	\ni	\in	45	<u> </u>	-	→
Part No	o		DN	Hose	I.D.	Hose	O.D.	Max Op Press			rst sure		imum Radius	Vacu	ıum	We	ight	Leng	ıth
	mtr	ft	DN	mm	in	mm	in	bar	psi	bar	psi	mm	in	kPa	in/Hg	kg/m	lbs/ft	mtr	ft
EHC002-12GN-	MXX	100	19	19,0	0.75	29,0	1.14	10,5	150	31	450	70	2.76	94,8	28	0,49	0.33	40-61	100
EHC002-16GN-	MXX	100	25	25,4	1.00	36,0	1.42	10,5	150	31	450	100	3.94	94,8	28	0,64	0.43	40-61	100
EHC002-20GN-	MXX	100	31	31,8	1.25	43,0	1.69	10,5	150	31	450	130	5.12	94,8	28	0,96	0.65	40-61	100
EHC002-24GN-	MXX	100	38	38,1	1.50	50,0	1.97	10,5	150	31	450	160	6.30	94,8	28	1,11	0.75	40-61	100
EHC002-32GN-	MXX	100	51	50,8	2.00	64,0	2.52	10,5	150	31	450	250	9.84	94,8	28	1,60	1.08	40-61	100
EHC002-40GN-	MXX	100	60	63,5	2.50	78,0	3.07	10,5	150	31	450	350	13.78	94,8	28	2,26	1.52	40-61	100
EHC002-48GN-	MXX	100	80	76,2	3.00	91,0	3.58	10,5	150	31	450	450	17.72	94,8	28	2,60	1.75	40-61	100
EHC002-64GN-	MXX	100	102	101,6	4.00	119,0	4.69	10,5	150	31	450	700	27.56	94,8	28	4,33	2.91	40-61	100
EHC002-80GN-	MXX	100	130	127,0	5.00	148,0	5.83	10,5	150	31	450	900	35.43	94,8	28	6,75	4.54	40-61	100

^{*}Product also available in BK-black

Suction & Discharge

Refer to warnings and safety ■ information on pages 0-1 — 0-16.

Use of damaged hose or improper use may result in bodily injury or property damage. Please consult Eaton catalog or Technical Support for proper application.

EHC001

Chemical Suction & Discharge



Construction:

Tube: PE blend

Reinforcement: High-tensile synthetic textile, dual steel helical wire and anti-static

copper wire Cover: EPDM rubber

Operating Temperature:

-40°C to +80°C $(-40^{\circ}F \text{ to } +176^{\circ}F)$

Application:

• For transfer of acids, chemicals, solvents, and petroleum products

Markets:

- Chemical petroleum industry
- In-plant transfers
- Tank truck
- Paper/pulp industry
- Bulk hauling

Type of Couplings:

- Cam and groove
- Combination nipple
- Male NPT

Contact coupling manufacturer for other coupling recommendations including proper metal selection (stainless, aluminium, brass etc.) and attachment procedure with crimp specifications.

# Part No	0.			↓((D.	Hose	O.D.	Max Op			rst ssure	Minin Bend I	-		E Jum	∆ ¶	ight	← Leng	→
	mtr	ft	DN	mm	in	mm	in	bar	psi	bar	psi	mm	in			kg/m	lbs/ft	mtr	ft
EHC001-12GN-	MXX	100	19	19,0	0.75	31	1.22	10,5	150	41	600	80	3.15	94,8	28	0,67	0.45	40-61	100
EHC001-16GN-	MXX	100	25	25,4	1.00	37	1.46	10,5	150	41	600	110	4.33	94,8	28	0,82	0.55	40-61	100
EHC001-20GN-	MXX	100	31	31,8	1.25	45	1.77	10,5	150	41	600	165	6.50	94,8	28	1,13	0.76	40-61	100
EHC001-24GN-	MXX	100	38	38,1	1.50	52	2.05	10,5	150	41	600	225	8.86	94,8	28	1,46	0.98	40-61	100
EHC001-28GN-	MXX	100	45	44,5	1.75	59	2.32	10,5	150	41	600	285	11.22	94,8	28	1,78	1.20	40-61	100
EHC001-32GN-	MXX	100	51	50,8	2.00	67	2.64	10,5	150	41	600	350	13.78	94,8	28	2,26	1.52	40-61	100
EHC001-40GN-	MXX	100	60	63,5	2.50	80	3.15	10,5	150	41	600	450	17.72	94,8	28	2,82	1.90	40-61	100
EHC001-44GN-	MXX	100	70	70,0	2.75	87	3.43	10,5	150	41	600	550	21.65	94,8	28	3,19	2.14	40-61	100
EHC001-48GN-	MXX	100	80	76,2	3.00	93	3.66	10,5	150	41	600	800	31.50	94,8	28	3,43	2.31	40-61	100
EHC001-64GN-	MXX	100	102	101,6	4.00	120	4.72	10,5	150	41	600	1200	47.24	94,8	28	5,29	3.56	40-61	100

^{*}Product also available in BK-black

Suction & Discharge

Refer to warnings and safety information on pages 0-1 – 0-16.

Use of damaged hose or improper use may result in bodily injury or property damage. Please consult Eaton catalog or Technical Support for proper application.

H0345

TIGER™ Chemical Suction & Discharge



Construction:

Tube: EPDM

Reinforcement:

2-ply fiber with helical wire

Cover: EPDM

Operating Temperature:

-43°C to +82°C (-45°F to +180°F)

Application:

- For transfer of acids, chemicals, solvents, and petroleum products
- Loading and unloading, pumping, suction, or gravity flow discharge

Markets:

- Chemical petroleum industry
- In-plant transfers
- Tank truck
- Paper/pulp industry
- Bulk hauling
- Oil and gas exploration

Type of Couplings:

- Cam and groove
- Combination nipple
- Male NPT

Contact coupling manufacturer for other coupling recommendations including proper metal selection (stainless, aluminium, brass etc.) and attachment procedure with crimp specifications.

# Part N				Hose	O I.D.	[(Hose		Max Op Pres		Βι	irst ssure	Minii Bend I	num)(- uum	ے Wei	<u>a</u>	∗ Len	—- ngth
	mtr	ft	DN	mm	in	mm	in	bar	psi	bar	psi	mm	in	kPa	in/Hg	kg/m	lbs/ft	mtr	ft
H034524-		100	38	38,1	1.50	60,3	2.37	10,5	150	41	600	101,6	4.00	94,8	28	2,31	1.55		100
H034532-		100	51	50,8	2.00	73,0	2.87	10,5	150	41	600	127,0	5.00	94,8	28	2,86	1.92		100
H034548-		100	80	76,2	3.00	100,0	3.94	10,5	150	41	600	228,6	9.00	94,8	28	4,25	2.86		100
H034564-		150	102	101,6	4.00	125,4	4.94	10,5	150	41	600	279,4	11.00	94,8	28	5,49	3.69		150
H034596		150	150	152,4	6.00	183,4	7.22	10,5	150	41	600	762,0	30.00	94,8	28	11,63	7.82		150

Discharge

Refer to warnings and safety information on pages 0-1 – 0-16.

Use of damaged hose or improper use may result in bodily injury or property damage. Please consult Eaton catalog or Technical Support for proper application.

H9699

ALLEYCAT™ Hot Liquid



Construction:

Tube: EPDM

Reinforcement: 2-wire braid

with anti-static wire

Cover: EPDM

Operating Temperature:

-40°C to +149°C (-40°F to +300°F)

Application:

• For in-plant transfer of liquors and cleaning solutions

Markets:

- In-plant transfers
- Tank truck
- Paper/pulp industry

Type of Couplings:

- Cam and groove
- Combination nipple
- Male NPT

Contact coupling manufacturer for other coupling recommendations including proper metal selection (stainless, aluminium, brass etc.) and attachment procedure with crimp specifications.

‡ Part N				Ŭ.Ć Hose	ٞڔٛ	Hose	O.D.	Max Op Press		Bu Pres	rst	Minin Bend I	mum	ණි_ Wei		← Le	→ ength
	mtr	ft	DN	mm	in	mm	in	bar	psi	bar	psi	mm	in	kg/m	lbs/ft	mtr	ft
H969924-		50	38	38,1	1.50	55,6	2.19	41,0	600	165	2400	203,2	8.00	2,23	1.50		50, 150
H969932-		50	51	50,8	2.00	68,3	2.69	41,0	600	165	2400	406,4	16.00	2,63	1.77		50

Discharge

Refer to warnings and safety information on pages 0-1 – 0-16.

Use of damaged hose or improper use may result in bodily injury or property damage. Please consult Eaton catalog or Technical Support for proper application.

H0346

LEOPARD™ Chemical Discharge



Construction:

Tube: EPDM **Reinforcement:** 2-ply fiber

Cover: EPDM

Operating Temperature:

-43°C to +82°C (-45°F to +180°F)

Application:

- For transfer of acids, chemicals, solvents, and petroleum products
- Loading and unloading, pumping, suction, or gravity flow discharge

Markets:

- Chemical petroleum industry
- In-plant transfers
- Tank truck
- Paper/pulp industry
- Bulk hauling
- Oil and gas exploration

Type of Couplings:

- Cam and groove
- Combination nipple
- Male NPT

Contact coupling manufacturer for other coupling recommendations including proper metal selection (stainless, aluminium, brass etc.) and attachment procedure with crimp specifications.

# Part No.			Hose I.D.		Hose O.D.		Max Operating Pressure		Burst Pressure		Minimum Bend Radius		s Weight		├ Length		
	mtr	ft	DN	mm	in	mm	in	bar	psi	bar	psi	mm	in	kg/m	lbs/ft	mtr	ft
H034624-		100	38	38,1	1.50	57,4	2.26	10,5	150	41,0	600	152,4	6.00	1,79	1.20		100
H034632-		100	51	50,8	2.00	69,9	2.75	10,5	150	41,0	600	228,6	9.00	2,23	1.50		100
H034648-		100	80	76,2	3.00	98,0	3.86	7,0	100	28,0	400	508,0	20.00	3,12	2.10		100
H034664		50	102	101,6	4.00	123,4	4.86	7,0	100	28,0	400	762,0	30.00	3,87	2.60		50

Refer to warnings and safety \triangle information on pages 0-1 – 0-16.

Use of damaged hose or improper use may result in bodily injury or property damage. Please consult Eaton catalog or Technical Support for proper application.

H1941 & H1942 **NYALL™** Hose



Construction:

Tube: Nylon Reinforcement:

H1941 1-fiber braid H1942 2-fiber braid

Cover: (BK) Neoprene (RD) Vinyl Nitrile and RMA Class B oil resistant

Operating Temperature:

-34°C to +71°C $(-30^{\circ}F \text{ to } +160^{\circ}F)$

H194212RD-

H194216RD-

500R

300R

19

25

19,0

25,4

0.75

1.00

30,2

38,1

Application:

- Spraying pesticides and fertilizers
- Paint spray

Markets:

• Agriculture

Type of Couplings:

• Barbed inserts

Contact coupling manufacturer for attachment procedure and other coupling recommendations

#			IO				\bigcirc		10		AT A				
Part No).			Hose	e I.D.	Hose	O.D.	Max Op Pres	erating sure	Bu Pres	rst sure	Wei	Weight Len		
H1941	mtr	ft	DN	mm	in	mm	in	bar	psi	bar	psi	kg/m	lbs/ft	mtr	ft
H194104BK-		500R	6	6,4	0.25	12,7	0.50	35,0	500	138	2000	0,12	0.08		500
H194104RD-		500R	6	6,4	0.25	12,7	0.50	35,0	500	138	2000	0,12	0.08		500
H194105BK-		500R	8	7,9	0.31	14,3	0.56	35,0	500	138	2000	0,16	0.11		500
H194106BK-		500R	10	9,7	0.38	17,5	0.69	35,0	500	138	2000	0,22	0.15		500
H194106RD-		500R	10	9,7	0.38	17,5	0.69	35,0	500	138	2000	0,22	0.15		500
H194108RD-		500R	12	12,7	0.50	19,9	0.78	35,0	500	138	2000	0,22	0.15		500
H1942															
H194208BK-		500R	12	12,7	0.50	22,2	0.88	52,0	750	207	3000	0,31	0.21		500
H194208RD-		500R	12	12,7	0.50	22,2	0.88	52,0	750	207	3000	0,31	0.21		500
		1											i		

1.19

1.50

52,0

35,0

750

500

207

138

▲ Elevated temperatures can change chemical resistance ratings. Please refer to the Chemical Compatibility information prior to use. Factors such as concentration, fluid contamination, and extreme temperatures may affect these performance specification. Please consult Eaton catalog or Technical Support for proper application.

3000

2000

0,59

0,83

0.40

0.56

500

300

Chemical Speciality

Refer to warnings and safety information on pages 0-1 – 0-16.

Use of damaged hose or improper use may result in bodily injury or property damage. Please consult Eaton catalog or Technical Support for proper application.

H1561

CHEMFORCE™

CHEMFORCE" HOSE EATON*

Construction:

Tube: PVC / Polyurethane

blend

Reinforcement: 4-spiral fiber

Cover: PVC

Operating Temperature:

-9°C to +71°C $(+15^{\circ}F \text{ to } +160^{\circ}F)$

Application:

- Spraying pesticides and fertilizers
- Paint spray

Markets:

• Agriculture

Type of Couplings:

• Barbed inserts

Contact coupling manufacturer for attachment procedure and other coupling recommendations

# Part No.		Hose I.D.			Hose O.D.		Max Operating Pressure		Burst Pressure		Weight		├ Length		
	mtr	ft	DN	mm	in	mm	in	bar	psi	bar	psi	kg/m	lbs/ft	mtr	ft
H156106-		300R	10	9,7	0.38	16,5	0.65	41,0	600	165	2400	0,20	0.13		300
H156108-		300R	12	12,7	0.50	21,3	0.84	41,0	600	165	2400	0,27	0.17		300
H156112-		300R	19	19,0	0.75	29,0	1.14	41,0	600	165	2400	0,53	0.35		300

^{*}Additional pressures and colors available on a MTO basis

Food Suction & Discharge	Beverage Discharge
H0350 LION™ Food Transfer E-4	EHF006 Softwall Potable Water Discharge E-
H0384 Grey Food Transfer E-5	H285 CLEARFORCE™ – R E-
EHF002 Liquid Food Suction & Discharge E-6	H160 CLEARFORCE™ – NR E-1
Beverage Suction & Discharge	Dry Bulk Discharge
EHF021 Flat Corrugated Alcohol Suction & Discharge E-7	H0413 Dry Bulk Discharge
EHF020 Alcohol Suction & Discharge E-8	Cleaning Service
EHB502 & EHB503 Medium Duty Beer/Wine S & D E-9	H1066 Creamery/Packing Washdown E-1
	H9673 WASHDOWN™ 1250 E-1
	H9610 WASHDOWN™ 1000 E-1



Food Suction & Discharge

H0350 LION™ Food Transfer



Application: Suction and discharge of non-dairy food products

Reinforcement: 2-ply fiber helical wire Cover: Vinyl nitrile

Temp: -40°C to +82°C, (-40°F to +180°F)

Pressure: 17,5 bar / 250 psi

H0384 Grey Food Transfer



Application: Suction and discharge of bulk abrasive material for food industry **Tube:** Vinyl nitrile **Reinforcement:** 2-ply fiber helical wire **Cover:** Vinyl nitrile

Temp: -40°C to +82°C, (-40°F to +180°F)

Pressure: 10,5 bar / 150 psi

EHF002 Liquid Food Suction & Discharge



Application: Suction and discharge of milk, vegetable oil and beverages

Tube: Vegetable oil resistant NBR

Reinforcement: High-tensile synthetic textile with a single steel helical wire

Cover: Synthetic rubber

Temp: -40°C to +80°C, (-40°F to +176°F)

Pressure: 10,5 bar / 150 psi

Beverage Suction & Discharge

EHF021 Flat Corrugated Alcohol Suction & Discharge



Application: S & D of food containing high percentage of alcohol

Reinforcement: High-tensile synthetic textile with steel helical wire

Cover: Flat corrugated EPDM rubber Temp: -40°C to +80°C, (-40°F to +176°F)

Pressure: 10,5 bar / 150 psi

EHF020 Alcohol Suction & Discharge



Application: S & D of food containing high percentage of alcohol

Tube: UHMW-PE

Reinforcement: High-tensile synthetic textile with steel helical wire

Cover: EPDM rubber

Temp: -40°C to +80°C, (-40°F to +176°F)

Pressure: 10,5 bar / 150 psi

EHB502 & EHB503 Medium Duty Beer/Wine S & D



Application: S & D of beverages; mineral water, beer, fruit juices, wine & liquor **Tube:** EPDM rubber **Reinforcement:** High-tensile synthetic textile with

steel helical wire Cover: EPDM rubber **Temp:** -40°C to +120°C, (-40°F to +248°F) **Pressure:** 7,0-10,5 bar / 100-150 psi

Beverage Suction & Discharge

EHF006 Softwall Potable Water Discharge



Application: Discharge of potable water

Tube: SBR blend Reinforcement: High-tensile synthetic textile

Cover: EPDM rubber

Temp: -30°C to +70°C, (-22°F to +158°F) Pressure: 8,0-10,0 bar / 115-145 psi

H285 CLEARFORCE™-R



Application: For food and beverage dispensing; and spraying and conveying

fertilizer and pesticides

Tube: Clear PVC Reinforcement: 2-spiral fiber Cover: Clear PVC

Temp: -26°C to +66°C, (-15°F to +150°F) Pressure: 5,0-17,2 bar / 75-250 psi

H160 CLEARFORCE™ - NR



Application: Food and beverage dispensing Tube: Clear PVC Cover: Clear PVC **Temp:** -10°C to +66°C, (-15°F to +150°F) Pressure: 1,3-4,5 bar / 20-65 psi

Dry Bulk Discharge

H0413 Dry Bulk Discharge



Application: Discharge of bulk abrasive material for food industry

Tube: Natural rubber

Reinforcement: High-tensile synthetic textile and anti-static copper wire

Cover: Natural/SBR blend rubber Temp: -29°C to +71°C, (-20°F to +160°F)

Pressure: 3,5 bar / 50 psi

Cleaning Service

H1066 Creamery/Packing Washdown



Application: Washdown food processing facilities & equipment, not for milk

Tube: Nitrile

Reinforcement: 2-braid fiber Cover: Pin-pricked vinyl nitrile

Temp: -40°C to +82°C, (-40°F to +180°F)

Pressure: 13,8 bar / 200 psi

H9673 WASHDOWN™ 1250



Application: Washdown of food processing facilities & equipment

Tube: Nitrile

Reinforcement: 1- and 2-braid fiber Cover: Vinyl nitrile

Temp: -40°C to +82°C, (-40°F to +180°F)

Pressure: 86 bar / 1250 psi

H9610 WASHDOWN™ 1000



Application: Washdown of food processing facilities & equipment Tube: Nitrile Reinforcement: 1-braid fiber Cover: Vinyl nitrile

Temp: -40°C to +82°C, (-40°F to +180°F)

Pressure: 70 bar / 1000 psi

H1531 SUPRAFORCE™



Application: High pressure spray or washdown

Tube: Rubber modified thermoplastic

Reinforcement: 2-spiral fiber Cover: Rubber modified thermoplastic Temp: -12°C to +82°C, (-10°F to +180°F)

Pressure: 20,7-28,0 bar / 300-400 psi

Introduction and Safety Information



Remove the Guesswork from Selecting, Buying and Using Critical Application Hose

 When you are handling easily contaminated or hazardous material it is critical to select the proper hose. The high visibility branding and color coding removes the guesswork from hose selection.

Environmental Resistance

 The tube and cover materials of the Eaton Industrial Hose are designed to assure maximum life and top value. They are sophisticated hoses for demanding jobs.

Built to Make Work Faster, Easier and Safer

 Moving and connecting hose several times a day isn't easy work. Each of the Industrial Hose is designed to be easy to handle as safety and job performance will allow.

Honest Value

 There is only one way to make hose cost less — build it cheaper. You won't find compromises in the Industrial Hose. That's why we put the Eaton brand name on them.

Food Hose Sanification

 Max 120°C for 15 min. with steam -or- Max 50°C for 15 min. with 5% caustic soda.

Food and Beverage Hose Safety Information

Important!

WARNING: Testing can be dangerous and should be done only by trained personnel using proper tools and procedures. Failure to follow such procedures might result in serious injury, death, or damage to property.

WARNING: Failure to properly follow the manufacturer's recommended procedures for the care, maintenance, and storage of a particular hose may result in its failure to perform in the manner intended and may result in serious injury, death, or damage to property.

WARNING: Consult with the coupling manufacturer to make sure you choose the correct coupling and proper assembly for the application. Such matching of hose and couplings, and assembling of couplings, should be performed only by trained personnel using proper tools and procedures. Failure to follow manufacturer's instructions or failure to use trained personnel may result in serious bodily injury and/or property damage.

WARNING: Consider both working pressure and pressure surges when determining "maximum" pressure. Failure to select a hose that meets both these requirements could lead to end blow-offs, hose leakage, and hose bursting. The result could be serious injury or death. The Eaton hose you choose must meet or exceed the required working pressure, and must have a safety factor to allow for surge pressure.

WARNING: Do not use hose at temperatures that exceed the hose temperature rating. Doing so could deteriorate the hose, leading to leaks, hose bursting, and end blow-offs. This could result in serious personal injury or death.

WARNING: Selection of the proper hose for the application is essential to the proper operation and safe use of the hose and related equipment. Inadequate attention to selection of hose for the application can result in serious bodily injury or property damage. In order to avoid serious bodily injury or property damage resulting from selection of the wrong hose, you should carefully review the information in this catalog.

Food Suction & Discharge

Refer to warnings and safety information on pages 0-1 – 0-16.

Use of damaged hose or improper use may result in bodily injury or property damage. Please consult Eaton catalog or Technical Support for proper application.

H0350

LION™ Food Transfer



Construction:

Tube: Vinyl nitrile FDA approved material

Reinforcement: 2-ply fiber

with helical wire Cover: Vinyl nitrile

Operating Temperature:

-40°C to +82°C $(-40^{\circ}F \text{ to } +180^{\circ}F)$

Application:

• For suction and discharge of non-dairy food products

Markets:

- Food processing
- Tank truck
- Rail car

Type of Couplings:

- Cam and groove
- Combination nipple

Contact coupling manufacturer for attachment procedure and other coupling recommendations

#		10				\bigcirc						€				$ \longleftarrow $			
Part No.			Hose I.D.									Minimum Bend Radius		Vacuum		ight Lengt		gth	
	mtr	ft	DN	mm	in	mm	in	bar	psi	bar	psi	mm	in	kPa	in/Hg	kg/m	lbs/ft	mtr	ft
H035032-		100	51	50,8	2.00	66,7	2.63	17,2	250	70	1000	127,0	5.00	94,8	28	2,38	1.60		100
H035032-		150	51	50,8	2.00	66,7	2.63	17,2	250	70	1000	127,0	5.00	94,8	28	2,38	1.60		150
H035048-		100	80	76,2	3.00	92,1	3.63	17,2	250	70	1000	317,5	12.50	94,8	28	3,17	2.13		100
H035064-		150	102	101,6	4.00	118,3	4.66	17,2	250	70	1000	317,5	12.50	94,8	28	5,24	3.52		150

Food Suction & Discharge

Refer to warnings and safety information on pages 0-1 – 0-16.

Use of damaged hose or improper use may result in bodily injury or property damage. Please consult Eaton catalog or Technical Support for proper application.

H0384

Grey Food Transfer



Construction:

Tube: Vinyl nitrile FDA approved material

Reinforcement: 2-ply fiber

with helical wire Cover: Vinyl nitrile

Operating Temperature:

-40°C to +82°C $(-40^{\circ}F \text{ to } +180^{\circ}F)$

Application:

• For suction and discharge of bulk abrasive material for food industry

Markets:

- Food processing
- Tank truck
- Plastic industry

Type of Couplings:

- Cam and groove
- Combination nipple

# Part No	o .			₩	Ö I.D.	Hose) O.D.	Max Pres		-	irst ssure	Minin Bend R	num	_	uum		<u>a</u>	← Len	→ gth
	mtr	ft	DN	mm	in	mm	in	bar	psi	bar	psi	mm	in	kPa	in/Hg	kg/m	lbs/ft	mtr	ft
H038432-		100	51	50,8	2.00	66,7	2.63	10,5	150	41	600	127,0	5.00	94,8	28	2,15	1.45		100
H038448-		100	80	76,2	3.00	92,1	3.63	10,5	150	41	600	228,6	9.00	94,8	28	3,27	2.20		100
H038464-		100	102	101,6	4.00	117,2	4.61	10,5	150	41	600	279,4	11.00	94,8	28	4,69	3.15		100

Food Suction & Discharge



Refer to warnings and safety information on pages 0-1 – 0-16.

Use of damaged hose or improper use may result in bodily injury or property damage. Please consult Eaton catalog or Technical Support for proper application.

EHF002

Liquid Food Suction & Discharge



Construction:

Tube: Vegetable oil-resistant NBR, FDA approved material

Reinforcement: High-tensile synthetic textile with a single steel helical wire

Cover: Oil, abrasion, ozone, and weather resistant synthetic rubber

Operating Temperature:

-40°C to +80°C $(-40^{\circ}F \text{ to } +176^{\circ}F)$

Application:

• For suction and discharge of milk, vegetable oil and beverages

Markets:

- · Food processing
- Tank truck
- Dairy processing
- Milk processing

Type of Couplings:

- Cam and groove
- Combination nipple

Contact coupling manufacturer for attachment procedure and other coupling recommendations

#				Hose)	Hose)	Max Pres			urst ssure	Mini	mum Radius	_	€ uum	∆	[] ight	← Leng	→
1 411114	mtr	ft	DN	mm	in	mm	in	bar	psi	bar	psi	mm	in	kPa	in/Hg	kg/m		mtr	ft
EHF002-12GY-	MXX	100	19	19,0	0.75	31,0	1.22	10,5	150	31	450	70	2.76	94,8	28	0,71	0.48	40-61	100
EHF002-16GY-	MXX	100	25	25,4	1.00	38,0	1.50	10,5	150	31	450	85	3.35	94,8	28	0,96	0.65	40-61	100
EHF002-20GY-	MXX	100	31	31,8	1.25	45,0	1.69	10,5	150	31	450	100	3.94	94,8	28	1,23	0.83	40-61	100
EHF002-24GY-	MXX	100	38	38,1	1.50	52,0	2.06	10,5	150	31	450	120	4.72	94,8	28	1,65	1.11	40-61	100
EHF002-28GY-	MXX	100	45	44,5	1.75	58,5	2.30	10,5	150	31	450	140	5.51	94,8	28	1,83	1.23	40-61	100
EHF002-32GY-	MXX	100	51	50,8	2.00	66,0	2.60	10,5	150	31	450	160	6.30	94,8	28	2,29	1.54	40-61	100
EHF002-40GY-	MXX	100	60	63,5	2.50	78,5	3.09	10,5	150	31	450	280	11.02	94,8	28	2,80	1.88	40-61	100
EHF002-48GY-	MXX	100	80	76,2	3.00	93,0	3.66	10,5	150	31	450	360	14.17	94,8	28	3,74	2.51	40-61	100
EHF002-64GY-	MXX	100	102	101,6	4.00	118,5	4.67	10,5	150	31	450	450	17.72	94,8	28	4,73	3.18	40-61	100

^{*} Additional colors available on BK-Black, BU-Blue, or RD-Red

E-6

Beverage Suction & Discharge

Refer to warnings and safety ■ information on pages 0-1 — 0-16.

Use of damaged hose or improper use may result in bodily injury or property damage. Please consult Eaton catalog or Technical Support for proper application.

EHF021

Flat Corrugated Alcohol Suction & Discharge*



Construction:

Tube: UHMW-PE FDA approved material

Reinforcement: High-tensile synthetic textile with steel helical wire and anti-static wire

Cover: Flat corrugated EPDM rubber

Operating Temperature:

-40°C to +80°C $(-40^{\circ}F \text{ to } +176^{\circ}F)$

Application:

• For suction and discharge of food containing high percentage of alcohol

Markets:

- Breweries
- Distilleries
- Food processing

Type of Couplings:

- Cam and groove
- Combination nipple

#				10	Ō	<u> </u>		(Max	Oper		ırst	_	num))(Á	1 2	-	→
Part No).			Hose	I.D.	Hose	O.D.	Pres			sure	Bend	Radius	Vac	uum	We	ight	Leng	gth
	mtr	ft	DN	mm	in	mm	in	bar	psi	bar	psi	mm	in	kPa	in/Hg	kg/m	lbs/ft	mtr	ft
EHF021-12RD-*	MXX	100	19	19,0	0.75	29	1.14	10,5	150	31	450	70	2.76	94,8	28	0,48	0.32	40-61	100
EHF021-16RD-*	MXX	100	25	25,4	1.00	36	1.42	10,5	150	31	450	90	3.54	94,8	28	0,63	0.42	40-61	100
EHF021-20RD-*	MXX	100	31	31,8	1.25	43	1.69	10,5	150	31	450	130	5.12	94,8	28	0,91	0.61	40-61	100
EHF021-24RD-*	MXX	100	38	38,1	1.50	50	1.97	10,5	150	31	450	180	7.09	94,8	28	1,06	0.71	40-61	100
EHF021-32RD-*	MXX	100	51	50,8	2.00	64	2.52	10,5	150	31	450	250	9.84	94,8	28	1,53	1.03	40-61	100
EHF021-40RD-*	MXX	100	60	63,5	2.50	78	3.07	10,5	150	31	450	280	11.02	94,8	28	2,15	1.45	40-61	100
EHF021-48RD-*	MXX	100	80	76,2	3.00	91	3.58	10,5	150	31	450	350	13.78	94,8	28	2,55	1.71	40-61	100
EHF021-64RD-*	MXX	100	102	101,6	4.00	119	4.69	10,5	150	31	450	450	17.72	94,8	28	4,21	2.83	40-61	100
EHF021-80RD-*	MXX	100	130	127,0	5.00	148	5.83	10,5	150	31	450	600	23.62	80,0	24	6,48	4.26	40-61	100

^{*} Product is not stocked and only available as an MTO item. Additional colors available BK-Black and BU-Blue

Beverage Suction & Discharge

Refer to warnings and safety information on pages 0-1 – 0-16.

Use of damaged hose or improper use may result in bodily injury or property damage. Please consult Eaton catalog or Technical Support for proper application.

EHF020

Alcohol Suction & Discharge*



Construction:

Tube: UHMW-PE FDA approved material

Reinforcement: High-tensile synthetic textile with steel

helical wire

Cover: EPDM rubber

Operating Temperature:

-40°C to +80°C (-40°F to +176°F)

Application:

• For suction and discharge of food containing high percentage of alcohol

Markets:

- Breweries
- Distilleries
- Food processing

Type of Couplings:

- Cam and groove
- Combination nipple

# Part No).			∏(Hose) o.p.	Max Press			irst ssure	Mini	mum Radius	_	€ uum	∆ ̃]	[] ight	← Leng	→
	mtr	ft	DN	mm	in	mm	in	bar	psi	bar	psi	mm	in	kPa	in/Hg	kg/m	lbs/ft	mtr	ft
EHF020-12RD-*	MXX	100	19	19,0	0.75	31,0	1.22	10,5	150	31	450	75	2.95	94,8	28	0,65	0.44	40-61	100
EHF020-16RD-*	MXX	100	25	25,4	1.00	38,0	1.50	10,5	150	31	450	100	3.94	94,8	28	0,86	0.58	40-61	100
EHF020-20RD-*	MXX	100	31	31,8	1.25	45,0	1.77	10,5	150	31	450	150	5.91	94,8	28	1,10	0.74	40-61	100
EHF020-24RD-*	MXX	100	38	38,1	1.50	52,0	2.05	10,5	150	31	450	200	7.87	94,8	28	1,43	0.96	40-61	100
EHF020-28RD-*	MXX	100	45	44,5	1.75	58,5	2.30	10,5	150	31	450	260	10.24	94,8	28	1,75	1.18	40-61	100
EHF020-32RD-*	MXX	100	51	50,8	2.00	66,0	2.60	10,5	150	31	450	300	11.81	94,8	28	2,11	1.42	40-61	100
EHF020-40RD-*	MXX	100	60	63,5	2.50	78,5	3.09	10,5	150	31	450	400	15.75	94,8	28	2,55	1.71	40-61	100
EHF020-48RD-*	MXX	100	80	76,2	3.00	93,0	3.66	10,5	150	31	450	800	31.50	94,8	28	3,47	2.33	40-61	100
EHF020-64RD-*	MXX	100	102	101,6	4.00	118,5	4.67	10,5	150	31	450	1200	47.24	94,8	28	4,52	3.04	40-61	100

^{*} Product is not stocked and only available as an MTO item. Additional colors available BK-Black and BU-Blue

Beverage Suction & Discharge

Refer to warnings and safety ■ information on pages 0-1 — 0-16.

Use of damaged hose or improper use may result in bodily injury or property damage. Please consult Eaton catalog or Technical Support for proper application.

Medium Duty Beer/Wine Suction & Discharge* EHB502 & EHB503



Construction:

Tube: EPDM rubber FDA approved material

Reinforcement: High-tensile synthetic textile with steel

helical wire

Cover: EPDM rubber

Operating Temperature:

EHB503-64RD-* MXX

100

102

101,6 4.00

-40°C to +120°C $(-40^{\circ}F to +248^{\circ}F)$

Application:

• For suction and discharge of beverages such as mineral water, beer, fruit juices, wine and liquor

Markets:

- · Food processing
- Tank truck
- Breweries
- Distilleries

Type of Couplings:

- Cam and groove
- Combination nipple

Contact coupling manufacturer for attachment procedure and other coupling recommendations

#				I	Ç		\supset		9		?	ſ	a	\ni	\in	4	A	├	→
Part No).			Hose	I.D.	Hose	O.D.	Max Pres			rst sure	Mini Bend I	num Radius	Vacı	uum	Wei	ight	Leng	ıth
EHB502	mtr	ft	DN	mm	in	mm	in	bar	psi	bar	psi	mm	in	kPa	in/Hg	kg/m	lbs/ft	mtr	ft
EHB502-12RD-*	MXX	100	19	19,0	0.75	28,5	1.12	7,0	100	20,7	300	50	1.97	94,8	28	0,59	0.40	40-61	100
EHB502-16RD-*	MXX	100	25	25,4	1.00	35,0	1.38	7,0	100	20,7	300	70	2.76	94,8	28	0,76	0.51	40-61	100
EHB502-20RD-*	MXX	100	31	31,8	1.25	43,0	1.69	7,0	100	20,7	300	90	3.54	94,8	28	1,00	0.67	40-61	100
EHB502-24RD-*	MXX	100	38	38,1	1.50	49,0	1.93	7,0	100	20,7	300	100	3.94	94,8	28	1,30	0.87	40-61	100
EHB502-28RD-*	MXX	100	45	44,5	1.75	55,5	2.19	7,0	100	20,7	300	120	4.72	94,8	28	1,52	1.02	40-61	100
EHB502-32RD-*	MXX	100	51	50,8	2.00	62,0	2.44	7,0	100	20,7	300	140	5.51	94,8	28	1,71	1.15	40-61	100
EHB502-40RD-*	MXX	100	60	63,5	2.50	75,0	2.95	7,0	100	20,7	300	260	10.24	94,8	28	2,00	1.34	40-61	100
EHB502-48RD-*	MXX	100	80	76,2	3.00	89,0	3.50	7,0	100	20,7	300	310	12.20	94,8	28	2,93	1.97	40-61	100
EHB502-64RD-*	MXX	100	102	101,6	4.00	115,0	4.53	7,0	100	20,7	300	420	16.54	94,8	28	4,06	2.73	40-61	100
EHB503																			
EHB503-12RD-*	MXX	100	19	19,0	0.75	31,0	1.22	10,5	150	31	450	60	2.36	94,8	28	0,56	0.38	40-61	100
EHB503-16RD-*	MXX	100	25	25,4	1.00	38,0	1.50	10,5	150	31	450	75	2.95	94,8	28	0,72	0.48	40-61	100
EHB503-20RD-*	MXX	100	31	31,8	1.25	45,0	1.77	10,5	150	31	450	95	3.74	94,8	28	0,95	0.64	40-61	100
EHB503-24RD-*	MXX	100	38	38,1	1.50	52,0	2.05	10,5	150	31	450	110	4.33	94,8	28	1,19	0.80	40-61	100
EHB503-28RD-*	MXX	100	45	44,5	1.75	58,5	2.30	10,5	150	31	450	130	5.12	94,8	28	1,36	0.91	40-61	100
EHB503-32RD-*	MXX	100	51	50,8	2.00	66,0	2.60	10,5	150	31	450	150	5.91	94,8	28	1,66	1.11	40-61	100
EHB503-40RD-*	MXX	100	60	63,5	2.50	78,5	3.09	10,5	150	31	450	280	11.02	94,8	28	2,08	1.40	40-61	100
EHB503-48RD-*	MXX	100	80	76,2	3.00	93,0	3.66	10,5	150	31	450	340	13.39	94,8	28	2,68	1.80	40-61	100

^{118,5} * Product is not stocked and only available as an MTO item. Additional colors available BK-Black and BU-Blue

4.67

10,5

31 450

150

450 17.72

94,8

28 3,54 2.38

40-61

100

Beverage Discharge

Refer to warnings and safety information on pages 0-1 – 0-16.

Use of damaged hose or improper use may result in bodily injury or property damage. Please consult Eaton catalog or Technical Support for proper application.

EHF006

Softwall Potable Water Discharge



Construction:

Tube: SBR blend meets FDA & European requirements

Reinforcement: High-tensile

synthetic textile Cover: EPDM rubber

Operating Temperature:

-30°C to +70°C $(-22^{\circ}F \text{ to } +158^{\circ}F)$

Application:

• For discharge of potable water

Markets:

- Food processing
- Tank truck
- Dairy processing
- Milk processing

Type of Couplings:

- Cam and groove
- Combination nipple

#	:				Ć.				9		0		7		A	 	→
Part	No.					Hose	O.D.	Max Pres		Bu Pres			mum Radius	Wei	ght	Len	gth
	mtr	ft	DN	mm	in	mm	in	bar	psi	bar	psi	mm	in	kg/m	lbs/ft	mtr	ft
EHF006-48-	MXX	200	80	76,2	3.00	93,0	3.66	10,0	145	40,0	580	760	29.92	3,24	2.18	40-61	200
EHF006-64-	MXX	200	102	101,6	4.00	118,5	4.67	10,0	145	40,0	580	1020	40.16	4,02	2.70	40-61	200
EHF006-80-	MXX	200	130	127,0	5.00	146,0	5.75	8,0	115	32,0	460	1270	50.00	5,25	3.53	40-61	200
EHF006-96-	MXX	200	150	152,4	6.00	169,0	6.65	8,0	115	32,0	460	1520	59.84	5,83	3.92	40-61	200

Beverage Discharge

Refer to warnings and safety \triangle information on pages 0-1 – 0-16.

Use of damaged hose or improper use may result in bodily injury or property damage. Please consult Eaton catalog or Technical Support for proper application.

H285

CLEARFORCE™-R



Construction:

Tube: Clear PVC NSF-51 certified FDA approved material

Reinforcement: 2-spiral fiber

Cover: Clear PVC

Operating Temperature:

-26°C to +66°C $(-15^{\circ}F \text{ to } +150^{\circ}F)$

Application:

- For food and beverage dispensing
- For spraying and conveying fertilizer and pesticides

Markets:

- Food processing
- Agriculture
- In-plant service

Type of Couplings:

- "E" Series
- 265 "P" Series
- Barbed inserts

#				<u> </u>	Ć	10	\supset		<u> </u>	Æ.)	4	<u> </u>	 	→
Part No				Hose	e I.D.	Hose	O.D.		erating sure	Bu Pres		Wei	ight	Lei	ngth
	mtr	ft	DN	mm	in	mm	in	bar	psi	bar	psi	kg/m	lbs/ft	mtr	ft
H28503-		300	5	4,8	0.19	9,5	0.37	17,2	250	70,0	1000	0,07	0.05		300
H28504-		300	6	6,4	0.25	11,3	0.44	17,2	250	70,0	1000	0,09	0.06		300
H28505-		300	8	7,9	0.31	13,5	0.53	17,2	250	70,0	1000	0,11	0.08		300
H28506-		300	10	9,5	0.38	15,1	0.59	15,5	225	62,0	900	0,14	0.09		300
H28508-		300	12	12,7	0.50	19,1	0.75	13,8	200	55,0	800	0,19	0.13		300
H28510-		300	16	15,9	0.62	22,2	0.87	13,8	200	55,0	800	0,23	0.15		300
H28512-		300	19	19,0	0.75	26,2	1.03	10,5	150	41,0	600	0,29	0.20		300
H28516-		200	25	25,4	1.00	33,3	1.31	8,5	125	35,0	500	0,42	0.28		200
H28520-		100	31	31,8	1.25	42,9	1.69	7,0	100	28,0	400	0,76	0.51		100
H28524-		100	38	38,1	1.50	49,2	1.94	7,0	100	28,0	400	0,88	0.60		100
H28532-		100	51	50,8	2.00	63,5	2.50	5,0	75	20,7	300	1,27	0.85		100

Beverage Discharge

Refer to warnings and safety information on pages 0-1 – 0-16.

Use of damaged hose or improper use may result in bodily injury or property damage. Please consult Eaton catalog or Technical Support for proper application.

H160

CLEARFORCE™-NR

EATON*

CLEARFORCE



Tube: Clear PVC NSF-51 certified FDA approved material

Cover: Clear PVC

Operating Temperature:

-10°C to +66°C $(-15^{\circ}F \text{ to } +150^{\circ}F)$

Application:

• For food and beverage dispensing

Markets:

- Food processing
- In-plant service

Type of Couplings:

• Barbed inserts

#				17	Ď,	C	$\overline{)}$		9	 	→
Part N	No.			Hose	e I.D.	Hose	O.D.	Max Op Pres	erating sure	Ler	igth
	mtr	ft	DN	mm	in	mm	in	bar	psi	mtr	ft
H160204-		100	3	3,2	0.12	6,4	0.25	4,5	65		100
H160305-		100	5	4,8	0.19	7,9	0.31	3,9	55		100
H160406-		100	6	6,5	0.25	9,5	0.38	3,9	55		100
H160408-		100	6	6,5	0.25	12,7	0.50	4,0	60		100
H160507-		100	8	7,9	0.31	11,1	0.44	3,5	50		100
H160608-		100	10	9,5	0.38	12,7	0.50	3,0	45		100
H160609-		100	10	9,5	0.38	14,3	0.56	3,4	50		100
H160610-		100	10	9,5	0.38	15,9	0.62	3,9	55		100
H160810-		100	12	12,7	0.50	15,9	0.62	2,0	30		100
H160811-		100	12	12,7	0.50	17,3	0.68	2,8	40		100
H160812-		100	12	12,7	0.50	19,1	0.75	3,0	45		100
H161013-		100	16	15,9	0.62	20,6	0.81	2,5	35		100
H161014-		100	16	15,9	0.62	22,2	0.87	2,8	40		100
H161216-		100	19	19,0	0.75	25,4	1.00	2,5	35		100
H161418-		100	22	22,2	0.88	28,6	1.13	2,0	30		100
H161620-		100	25	25,4	1.00	31,8	1.25	1,7	25		100
H162024-		100	31	31,8	1.25	38,1	1.50	1,3	20		100
H162430-		100	38	38,1	1.50	47,6	1.87	1,7	25		100
H162432-		100	38	38,1	1.50	50,1	1.97	2,5	35		100
H163240-		100	51	50,8	2.00	63,5	2.50	2,5	35		100

Dry Bulk Discharge

Refer to warnings and safety information on pages 0-1-0-16.

Use of damaged hose or improper use may result in bodily injury or property damage. Please consult Eaton catalog or Technical Support for proper application.

H0413

Dry Bulk Discharge



Construction:

Tube: Natural rubber

Reinforcement: High-tensile synthetic textile and anti-static copper wire

Cover: Natural/SBR blend

rubber

Operating Temperature:

-29°C to +71°C (-20°F to +160°F)

Application:

• For discharge of bulk abrasive material for food industry

Markets:

- Food processing
- Tank truck
- Plastic industry

Type of Couplings:

• Cam and groove

# Part No.				∏(Hose	D.D.	Hose	O.D.		erating sure	_	rst sure	∆	<u></u>		— ngth
	mtr	ft	DN	mm	in	mm	in	bar	psi	bar	psi	kg/m	lbs/ft	mtr	ft
H041364-		100	102	101,6	4.00	121,9	4.80	3,5	50	13,8	200	3,35	2.25		100
H041364-		150	102	101,6	4.00	121,9	4.80	3,5	50	13,8	200	3,35	2.25		150

Cleaning Service



Refer to warnings and safety information on pages 0-1 – 0-16.

Use of damaged hose or improper use may result in bodily injury or property damage. Please consult Eaton catalog or Technical Support for proper application.

H1066

Creamery/Packing Washdown



Construction:

Tube: Nitrile

Reinforcement: 2-braid fiber Cover: Pin-pricked vinyl nitrile

Operating Temperature:

-40°C to +82°C $(-40^{\circ}F to +180^{\circ}F)$

Application:

• For washdown of food processing facilities and equipment

Not for conveying milk.

Markets:

- Food processing
- Meat packing and rendering
- Chicken processing
- Dairies
- Canneries
- Syrup manufacturing

Type of Couplings:

- Barbed inserts
- "U" series

# Part No	# Part No.			Hose	رَدِ	Hose		Max Op Pres	erating sure	Bu Pres	rst		P A	├- Len	→ lgth
	mtr	ft	DN	Hose I.D. DN mm in		mm	in	bar	psi	bar	psi	kg/m	lbs/ft	mtr	ft
H106612-500R		500	19	19,0	0.75	31,8	1.25	13,8	200	55,0	800	0,65	0.44		500

Cleaning Service

Refer to warnings and safety information on pages 0-1 – 0-16.

Use of damaged hose or improper use may result in bodily injury or property damage. Please consult Eaton catalog or Technical Support for proper application.

H9673

WASHDOWN™ 1250



Construction:

Tube: Nitrile

Reinforcement: 1- and

2-braid fiber Cover: Vinyl nitrile

Operating Temperature:

-40°C to +82°C $(-40^{\circ}F \text{ to } + 180^{\circ}F)$

Application:

• For washdown of food processing facilities and equipment

Markets:

- Food processing
- Industry cleaning
- Construction
- Poultry

Type of Couplings:

- "U" Series
- Combination nipple

#				1 Ć	Ç	C)			*		4	À		→
Part No				Hose	l.D.	Hose	O.D.	Max Op Pres	erating sure	Bu Pres	rst sure	Wei	ight	Len	igth
	mtr	ft	DN	mm	in	mm	in	bar	psi	bar	psi	kg/m	lbs/ft	mtr	ft
H967306-350R		350R	10	9,5	0.38	17,8	0.70	86,0	1250	345	5000	0,25	0.17		350
H967308-100		100	12	12,7	0.50	21,7	0.86	86,0	1250	345	5000	0,31	0.21		100
H967308-350R		350R	12	12,7	0.50	21,7	0.86	86,0	1250	345	5000	0,31	0.21		350
H967312-350R		350R	19	19,1	0.75	29,7	1.17	86,0	1250	345	5000	0.49	0.33		350

Cleaning Service

Refer to warnings and safety information on pages 0-1 – 0-16.

Use of damaged hose or improper use may result in bodily injury or property damage. Please consult Eaton catalog or Technical Support for proper application.

H9610

WASHDOWN™ 1000

EATON WASHDOWN™ 1000 H961008

Construction:

Tube: Nitrile

Reinforcement: 1-braid fiber

Cover: Vinyl nitrile

Operating Temperature:

-40°C to +82°C $(-40^{\circ}F \text{ to } +180^{\circ}F)$

Application:

• For washdown of food processing facilities and equipment

Markets:

- Food processing
- Industry cleaning
- Construction
- Poultry

Type of Couplings:

• "U" Series

# Part No				Hose) e I.D.	Hose	O.D.		perating sure	Bu Pres	rst	_	ight	- Len	→ lgth
	mtr	ft	DN	mm	in	mm	in	bar	psi	bar	psi	kg/m	lbs/ft	mtr	ft
H961006GY-350R		350R	10	9,5	0.38	17,7	0.70	70,0	1000	275	4000	0,35	0.24		350
H961008GY-350R		350R	12	12,7	0.50	20,6	0.81	70,0	1000	275	4000	0,45	0.30		350
H961008YW-350R		350R	12	12,7	0.50	21,6	0.85	70,0	1000	275	4000	0,48	0.32		350
H961012GY-350R		350R	19	19,0	0.75	29,4	1.16	70,0	1000	275	4000	0,77	0.52		350

Cleaning Service

Refer to warnings and safety information on pages 0-1 – 0-16.

Use of damaged hose or improper use may result in bodily injury or property damage. Please consult Eaton catalog or Technical Support for proper application.

H1531

SUPRAFORCE™

EATON SUPRAFORCE™ HOSE H153108



Construction:

Tube: Rubber modified thermoplastic

Reinforcement: 2-spiral fiber

Cover: Rubber modified

thermoplastic

Operating Temperature:

-12°C to +82°C $(-10^{\circ}F \text{ to } + 180^{\circ}F)$

Application:

• For high pressure spray or washdown

Markets:

- Food processing
- Industry cleaning
- Construction

Type of Couplings:

• Barbed inserts

# Part No.				Hose) e I.D.	Hose	O.D.	Max Op Pres		Bu Pres	rst	-	^	├- Len	 ngth
	mtr	ft	DN	mm	in	mm	in	bar	psi	bar	psi	kg/m	lbs/ft	mtr	ft
H153106-500R		500	10	9,5	0.38	17,5	0.69	28,0	400	110	1600	0,22	0.15		500
H153108-500R		500	12	12,7	0.50	19,8	0.78	28,0	400	110	1600	0,25	0.17		500
H153110-500R		500	16	15,9	0.62	25,4	1.00	28,0	400	110	1600	0,42	0.28		500
H153112-500R		500	19	19,0	0.75	28,6	1.13	28,0	400	110	1600	0,48	0.32		500
H153116-300R		300	25	25,4	1.00	36,5	1.44	20,7	300	83	1200	0,71	0.48		300

Eaton Industrial Hose Reminder

Hose Selection



Selection of Hose

Selection of the proper Eaton Industrial hose for an application is essential to the proper operation and safe use of the hose ad related equipment. Inappropriate hose selection may result in hose leakage, bursting, or other failure which may cause bodily injury or property damage from spraying fluids or flying projectiles. To avoid serious bodily injury or property damage resulting form selection of the wrong hose, carefully review the information in this catalog. Some of the factors to consider on proper hose selection are known as **STAMPED**:

S - Size, (I.D., O.D. and length)

Temperature of material conveyed and environmental

A - Application, the conditions of use

M - **Material** being conveyed, type and concentration

P - Pressure to which the assembly will be exposed

E - **Ends**; style, type, orientation, attachment method, etc.

D - **Delivery** testing, quality, packaging and delivery requirements


These factors and the supplemental information contained in this catalog should be considered in selecting the proper hose for your application. If you have any questions regarding the proper hose for your application, please contact Eaton for North America, Eaton Technical Support 1-888-258-0222 for global support contact your local Eaton Technical Representative.

Notes			

Gaseous

L	_ F)	(C

H900 UL LPG	 . F-4
FH920 LIL LPG	F-5



Gaseous

LPG

H900 UL LPG



Application: Transfer and delivery of propane and butane, and natural gas in open, well ventilated areas (1 psiG max. working pressure): UL 21 Approved

Tube: Nitrile

Reinforcement: Textile braid Cover: Pin-pricked vinyl nitrile

Temp: -40°C to +60°C, (-40°F to +140°F)
Hose is capable of this rating. LP-Gas should never be elevated above 100°F

Pressure: 24 bar / 350 psi

EH920 UL LPG



Application: Transfer and delivery of propane and butane, and natural gas in open, well ventilated areas (1 psiG max. working pressure): UL 21 Approved

Tube: Nitrile

Reinforcement: Textile braids and stainless steel static wire

Cover: Pin-pricked neoprene
Temp: -40°C to +60°C, (-40°F to +140°F)
Hose is capable of this rating. LP-Gas should never be elevated above 100°F
Pressure: 24 bar / 350 psi

Gaseous

Introduction and Safety Information



Safety Aware

 Eaton understands that specialty hoses need quality tubes and cover to assure safe hose life.
 When your jobs requires safety, think Eaton.

Permanent Branding for Easy Identification

 The name of the hose and the working pressure are molded into the hose cover can't rub off. This makes hose selection on the job quicker, easier and safer.

The Eaton Reputation for Quality

Your assurance of dependable performance.

Gaseous Hose Safety Information

Important!

WARNING: Testing can be dangerous and should be done only by trained personnel using proper tools and procedures. Failure to follow such procedures might result in serious injury, death, or damage to property.

WARNING: Failure to properly follow the manufacturer's recommended procedures for the care, maintenance, and storage of a particular hose may result in its failure to perform in the manner intended and may result in serious injury, death, or damage to property.

warning: Do not use chemical hose at temperatures or pressures above those recommended by the manufacturer. All operators must be thoroughly trained in the care and use of this hose and must at all times wear protective clothing. A hose or system failure could cause the release of a poisonous, corrosive or flammable material.

warning: Consult with the Coupling Manufacturer to make sure you choose the correct coupling and proper assembly for the application. Such matching of hose and couplings, and assembling of couplings, should be performed only by trained personnel using proper tools and procedures. Failure to follow manufacturer's instructions or failure to use trained personnel may result in serious bodily injury and/or property damage.

WARNING: Never use a hose to transfer material it is not specifically meant to transfer. Doing so could deteriorate the hose and result in leaking, hose bursting, or end blow-offs. This could lead to serious personal injury or death. Always transfer material in a hose that is designed specifically to transfer that material. This information is listed in this catalog.

WARNING: Consider both working pressure and pressure surges when determining "maximum" pressure. Failure to select a hose that meets both these requirements could lead to end blow-offs, hose leakage, and hose bursting. The result could be serious injury or death. The Eaton industrial hose you choose must meet or exceed the required working pressure, and must have a safety factor to allow for surge pressure.

WARNING: Do not use hose at temperatures that exceed the hose temperature rating. Doing so could deteriorate the hose, leading to leaks, hose bursting, and end blow-offs. This could result in serious personal injury or death.

WARNING: Selection of the proper hose for the application is essential to the proper operation and safe use of the hose and related equipment. Inadequate attention to selection of hose for the application can result in serious bodily injury or property damage. In order to avoid serious bodily injury or property damage resulting from selection of the wrong hose, you should carefully review the information in this catalog.

Gaseous LPG

Refer to warnings and safety information on pages 0-1 – 0-16.

Not to be used for NH₃. Use of damaged hose or improper use may result in bodily injury or property damage. Please consult Eaton catalog or Technical Support for proper application.

H900

UL LPG

UL 21 Approved



Construction:

Tube: Nitrile
Reinforcement:
Textile braid

Cover: Pin-pricked vinyl nitrile

Operating Temperature:

 -40° C to $+60^{\circ}$ C (-40°F to $+140^{\circ}$ F)

Hose is capable of this rating. LP-Gas should never be elevated above 100°F

Application:

- For transfer and delivery of propane and butane
- Transfer of natural gas in open, well ventilated areas (1 psiG max. working pressure)

Markets:

- LPG delivery vehicles
- Petroleum refineries
- Chemical processing
- Tank truck

Type of Couplings:

- "U" Series
- Swaged or crimp male couplings

#					$\overline{\mathbb{C}}$	\bigcirc				41/2		├ ── 			
Part N	Part No.			Hose I.D.		Hose O.D.		Max Operating Pressure		Burst Pressure		Weight		Length	
	mtr	ft	DN	mm	in	mm	in	bar	psi	bar	psi	kg/m	lbs/ft	mtr	ft
H90004-		500R	6	6,4	0.25	14,9	0.59	24,0	350	120	1750	0,18	0.12		500
H90006-		500R	10	9,5	0.38	18,4	0,73	24,0	350	120	1750	0,25	0.17		500
H90008-		500R	12	12,7	0.50	23,3	0,92	24,0	350	120	1750	0,36	0.24		500
H90012-		500R	19	19,0	0.75	31,2	1.23	24,0	350	120	1750	0,61	0.41		500
H90016-		150	25	25,4	1.00	38,1	1.50	24,0	350	120	1750	0,77	0.52		150
H90016-		300R	25	25,4	1.00	38,1	1.50	24,0	350	120	1750	0,77	0.52		300

^{*}Additional lengths available on select items

Refer to warnings and safety information on pages 0-1 – 0-16.

Not to be used for NH₃. Use of damaged hose or improper use may result in bodily injury or property damage. Please consult Eaton catalog or Technical Support for proper application.

EH920

UL LPG

UL 21 Approved



Construction:

Tube: Nitrile

Reinforcement: Textile braids and stainless steel anti-static wire

Cover: Pin-pricked neoprene

Operating Temperature:

-40°C to +60°C $(-40^{\circ}F \text{ to } +140^{\circ}F)$

Hose is capable of this rating. LP-Gas should never be elevated above 100°F

Application:

- For transfer and delivery of propane and butane
- Transfer of natural gas in open, well ventilated areas (1 psiG max. working pressure)

Markets:

- LPG delivery vehicles
- Petroleum refineries
- Chemical processing
- Tank truck

Type of Couplings:

• Swaged or crimp male couplings

# Part No.				Hose I.D. Hose O.D.		Max Operating Pressure		Burst Pressure		△ Weight		←→ Length			
	mtr	ft	DN	mm	in	mm	in	bar	psi	bar	psi	kg/m	lbs/ft	mtr	ft
EH92032-		150	51	50,8	2.00	69,9	2.75	24,0	350	120	1750	2,38	1.60		150

Eaton Industrial Hose Reminder

Selection of Hose Ends



Proper Selection of Hose Ends

Selection of the proper Eaton Industrial hose end or coupling is essential to the proper operation and safe use of hose assemblies and related equipment.

Inadequate attention to the selection of the end fittings may result in hose leakage, bursting, or other failure which may cause serious bodily injury or property damage form spraying fluids or flying projectiles. In order to avoid serious bodily injury or property damage resulting from selection of an incompatible hose end or coupling, you should carefully review the information in this catalog. Some factors which are involved in selection of the proper hose couplings are:

- Fluid compatibility
- Temperature
- Installation design
- Hose size
- Corrosion requirements
- Fluid conveyed

The given hose and hose end selection factors and the other information contained in this catalog should be considered by you in selecting the proper hose end fitting for your application.

If you have any questions regarding the use of hose/hose ends for North America contact Eaton Technical Support 1-888-258-0222, for global support contact your local Eaton technical representative.

Contact coupling manufacturer for other coupling recommendations including proper metal selection (stainless, aluminium, brass etc.) and attachment procedure with crimp specifications.

Notes			

Slurry & Abrasive Resistant
EHM001 Coupling and Gaskets
EHM001 Corrugated Dry Bulk Suction & Discharge G-5
Dry Material
EHK004 Channeled Dry Bulk Suction & Discharge G-6
EHK003 Corrugated Dry Bulk Suction & Discharge G-7
EHK002 Dry Bulk Suction & Discharge G-8
EHK010 Dry Bulk Suction & Discharge G-9
EHK016 Dry Bulk Discharge
EHK001 Dry Bulk Flat Discharge

	H0347 WILDCAT™ Dry Material	G-12
	H0521 WILDCAT™ Heavy Duty Dry Material	G-13
	H0319 WILDCAT™ Soft Wall Dry Material	G-14
	H0349 WILDCAT™ Hot Air Transfer	G-15
S	Sandblast	
	H0034 WILDCAT™ Sandblast	G-16
	EHC502 Sandblast 2-ply – 60mm ³	.G-17



Slurry & Abrasive Resistant

EHM001 Corrugated Dry Bulk Suction & Discharge



Application: S & D of dry bulk materials, sand, gravel & dry cement

Tube: Natural rubber

Reinforcement: High-tensile synthetic textile, steel helical wire & anti-static

copper wire

Cover: Corrugated synthetic rubber **Temp:** -40°C to +70°C, (-40°F to +158°F)

Pressure: 10,5 bar / 150 psi

Dry Material

EHK004 Channeled Dry Bulk Suction & Discharge



Application: S & D of dry bulk materials **Tube:** Static dissipating synthetic rubber

Reinforcement: High-tensile synthetic textile with helical wire and anti-static

copper wire

Cover: Channeled synthetic rubber **Temp:** -40°C to +70°C, (-40°F to +158°F)

Pressure: 10,5 bar / 150 psi

EHK003 Corrugated Dry Bulk Suction & Discharge



Application: S & D of dry bulk materials **Tube:** Static dissipating synthetic rubber

Reinforcement: High-tensile synthetic textile with helical wire and anti-static

copper wire

Cover: Corrugated synthetic rubber **Temp:** -40°C to +70°C, (-40°F to +158°F)

Pressure: 10,5 bar / 150 psi

EHK002 Dry Bulk Suction & Discharge



Application: S & D of dry bulk materials, sand, gravel, dry cement

Tube: Static dissipating synthetic rubber

Reinforcement: High-tensile synthetic textile with helical wire and anti-static

copper wire

Cover: Synthetic rubber

Temp: -40°C to +70°C, (-40°F to +158°F)

Pressure: 10,5 bar / 150 psi

EHK010 Dry Bulk Suction & Discharge



Application: S & D of dry bulk materials, sand, gravel, dry cement

Tube: Static dissipating synthetic rubber

Reinforcement: High-tensile synthetic textile with helical wire and anti-static

copper wire

Cover: Pin-pricked synthetic rubber **Temp:** -40°C to +70°C, (-40°F to +158°F)

Pressure: 5 bar / 75 psi

EHK016 Dry Bulk Discharge



Application: S & D of dry bulk materials, sand, gravel, dry cement

Tube: Static dissipating synthetic rubber

Reinforcement: High-tensile synthetic textile with anti-static copper wire

Cover: Synthetic rubber

Temp: -40°C to +70°C, (-40°F to +158°F)

Pressure: 10,5 bar / 150 psi

EHK001 Dry Bulk Flat Discharge



Application: Discharge of dry cement and abrasive materials

Tube: Static dissipating synthetic rubber **Reinforcement:** High-tensile

synthetic textile **Cover:** Pin-pricked synthetic rubber **Temp:** -40°C to +70°C, (-40°F to +158°F)

Pressure: 5 bar / 75 psi

H0347 WILDCAT™ Dry Material



Application: Transfer of dry bulk, of bottle caps and of cleaning agents.

Discharge of abrasive materials

Tube: Static dissipating natural rubber/SBR Reinforcement: 2-ply fiber with

dual helical wires **Cover:** SBR **Temp:** -23°C to +71°C, (-10°F to +160°F)

Pressure: 7 bar / 100 psi

H0521 WILDCAT™ Heavy Duty Dry Material



Application: Transfer of dry bulk, of bottle caps and of cleaning agents.

Discharge of abrasive materials

Tube: 1/4" tube thickness natural rubber blend Reinforcement: 2-ply textile

with conductive copper anti-static wire Cover: SBR

Temp: -40°C to +70°C, (-40°F to +158°F) **Pressure:** 5 bar / 75 psi

H0319 WILDCAT™ Soft Wall Dry Material



Application: Transfer of dry bulk, of bottle caps and of cleaning agents.

Discharge of abrasive materials

Tube: 3/16" tube thickness natural rubber blend Reinforcement: 2-ply

textile with conductive copper anti-static wire **Cover:** NR blend **Temp:** -40°C to +70°C, (-40°F to +158°F)

Pressure: 5 bar / 75 psi

H0349 WILDCAT™ Hot Air Transfer



Application: Hot air blower hose; hot, dry, non-oily applications **Tube:** EPDM **Reinforcement:** Textile with dual helical wires

Cover: Pin-pricked EPDM

Temp: -34°C to +177°C, (-30°F to +350°F) **Pressure:** 7,0-10,5 bar / 100-150 psi

Sandblast

H0034 WILDCAT™ Sandblast



Application: Conveys sand or shot for cleaning purposes, sandblast equipment to clean steel or concrete before painting or sealing **Tube:** Natural rubber **Reinforcement:** 4-ply textile **Cover:** SBR

Temp: -40°C to +70°C, (-40°F to +158°F) **Pressure:** 7,0-10,5 bar / 100-150 psi

EHC502 Sandblast 2-ply - 60mm3



Application: Conveys sand or shot for cleaning purposes, sandblast equipment to clean steel or concrete before painting or sealing

Tube: Static dissipating synthetic rubber

Reinforcement: High-tensile synthetic textile with anti-static copper wire

Cover: Pin-pricked synthetic rubber **Temp:** -40°C to +70°C, (-40°F to +158°F)

Pressure: 12,1 bar / 175 psi

Introduction and Safety Information



Slurry and Abrasive Resistant

 Where you are transferring abrasive slurries and dry materials, think longer life. Eaton offers a wide selection of industrial hoses that meet and exceed your job needs.

Flexibility

• Eaton offers channeled, corrugated and wrapped covers so you can decide how much flexibility your job requires.

Eaton Value

• Eaton stands behind our products with a commitment for excellence.

Material Handling Hose Safety Information

Important!

WARNING: Testing can be dangerous and should be done only by trained personnel using proper tools and procedures. Failure to follow such procedures might result in serious injury, death, or damage to property.

WARNING: Failure to properly follow the manufacturer's recommended procedures for the care, maintenance, and storage of a particular hose may result in its failure to perform in the manner intended and may result in serious injury, death, or damage to property.

WARNING: Consult with the Coupling Manufacturer to make sure you choose the correct coupling and proper assembly for the application. Such matching of hose and couplings, and assembling of couplings, should be performed only by trained personnel using proper tools and procedures. Failure to follow manufacturer's instructions or failure to use trained personnel may result in serious bodily injury and/or property damage.

WARNING: Never use a hose to transfer material it is not specifically meant to transfer. Doing so could deteriorate the hose and result in leaking, hose bursting, or end blow-offs. This could lead to serious personal injury or death. Always transfer material in a hose that is designed specifically to transfer that material. This information is listed in this catalog.

WARNING: Consider both working pressure and pressure surges when determining "maximum" pressure. Failure to select a hose that meets both these requirements could lead to end blow-offs, hose leakage, and hose bursting. The result could be serious injury or death. The Eaton hose you choose must meet or exceed the required working pressure, and must have a safety factor to allow for surge pressure.

WARNING: Do not use hose at temperatures that exceed the hose temperature rating. Doing so could deteriorate the hose, leading to leaks, hose bursting, and end blow-offs. This could result in serious personal injury or death.

Slurry & Abrasive Resistant Coupling and Gaskets for EHM001

Refer to warnings and safety information on pages 0-1 – 0-16.

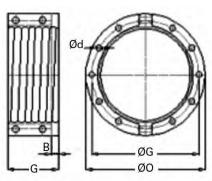
Use of damaged hose or improper use may result in bodily injury or property damage. Please consult Eaton catalog or Technical Support for proper application.

RDSA

EHM001 Couplings and Gaskets*

Coupling dimensions according to PN 10-DIN 2576

Material: Aluminum

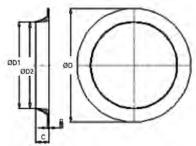


# Part No.	Diameter		g0	ØO ØG		В	Ød	Drilling Number
Part No.	mm in		mm	mm	C mm	mm	mm	Ivamber
RDSA080001*	80	3.15	208	160	101	20	18	4
RDSA100001*	100	3.94	230	180	102	20	18	4
RDSA125001*	125	4.92	250	210	112	24	10	8
RDSA150001*	150	5.91	295	240	152	24	22	8
RDSA200001*	200	7.87	352	295	171	26	22	8
RDSA250001*	250	9.84	405	350	186	28	22	12
RDSA300001*	300	11.81	445	400	190	28	22	12

^{*} Product is not stocked and only available as an MTO item.

CONTA

Gaskets for Frame Hose Couplings*



#						_	_
Part No.	Diameter		ØD	ØD1	ØD2	С	В
	mm	in	mm	mm	mm	mm	mm
CONTA08001*	80	3.15	118	78	75,5	23,0	3,5
CONTA10001*	100	4.00	138	98	95,5	23,0	3,5
CONTA12501*	125	5.00	183	123	120,0	31,5	4
CONTA15001*	150	6.00	208	148	145,0	31,5	4
CONTA20001*	200	8.00	250	198	195,0	31,5	4
CONTA25001*	250	10.00	311	248	245,0	37,0	4
CONTA30001*	300	12.00	366		292,0	37,0	4

^{*} Product is not stocked and only available as an MTO item.

Slurry & Abrasive Resistant

Refer to warnings and safety information on pages 0-1 – 0-16.

Use of damaged hose or improper use may result in bodily injury or property damage. Please consult Eaton catalog or Technical Support for proper application.

EHM001

Corrugated Dry Bulk Suction & Discharge*



Construction:

Tube: Anti-static natural rubber

Reinforcement: High-tensile synthetic textile with steel helical wire and anti-static copper wire

Cover: Corrugated, abrasion, ozone and weather resistant synthetic rubber

Operating Temperature:

-40°C to +70°C $(-40^{\circ}F \text{ to } +158^{\circ}F)$

Application:

• For suction and discharge of dry bulk materials, sand, gravel and dry cement

Markets:

- Construction
- Cement placement

Type of Couplings:

• Frame coupling and gaskets

#				<u> </u>	Ć,	IC)	Max	<u>)</u>) Irst	∏ Minir	-	\ni	\in	Δ	Δ	<u> </u> -	→
Part N	о.			Hose	I.D.	Hose	O.D.	Pres			sure		Radius	Vacu	ıum	Wei	ght	Leng	jth
	mtr	ft	DN	mm	in	mm	in	bar	psi	bar	psi	mm	in	kPa	in/Hg	kg/m	lbs/ft	mtr	ft
EHM001-50-*	MXX	100	80	80,0	3.15	113,0	4.45	10,5	150	31	450	350	13.78	94,8	28	6,58	4.42	40-61	100
EHM001-64-*	MXX	100	102	101,6	4.00	133,0	5.24	10,5	150	31	450	500	19.68	94,8	28	7,66	5.15	40-61	100
EHM001-80-*	MXX	100	130	127,0	5.00	158,0	6.22	10,5	150	31	450	650	25.59	94,8	28	9,82	6.60	40-61	100
EHM001-96-*	MXX	100	150	152,4	6.00	183,0	7.20	10,5	150	31	450	750	29.53	94,8	28	12,12	8.15	40-61	100
EHM001-128-*	M20	20	200	203,2	8.00	234,0	9.21	10,5	150	31	450	1750	68.90	80,0	24	16,59	11.15	20	20
EHM001-160-*	M12	20	250	254,0	10.00	286,0	11.26	10,5	150	31	450	2000	78.74	80,0	24	22,18	14.91	12	20
EHM001-192-*	M12	20	305	304,8	12.00	341,0	13.43	10,5	150	31	450	2500	98.42	80,0	24	26,52	17.83	12	20

^{*} Product is not stocked and only available as an MTO item. Coupling sold separately

Dry Material

EHK004

Channeled Dry Bulk Suction & Discharge*



Construction:

Tube: Static dissipating synthetic rubber

Reinforcement: High-tensile synthetic textile with helical wire and anti-static copper wire

Cover: Channeled, abrasion, ozone, and weather resistant synthetic rubber

Operating Temperature:

 -40° C to $+70^{\circ}$ C (-40°F to $+158^{\circ}$ F)

Application:

 For suction and discharge of dry bulk materials, sand, gravel, dry cement

Markets:

- Construction
- Cement
- Swimming pool

Type of Couplings:

- Cam and groove
- Combination nipple

Contact coupling manufacturer for attachment procedure and other coupling recommendations

#				10	(<u>)</u>			(2		<u>C</u>	ſ	1	}) (43	À	├	→
Part N	lo.			Hose	e I.D.	Hose	O.D.	Max Pres			ırst ssure	Minii Bend I		Vac	uum	Wei	ight	Leng	gth
	mtr	ft	DN	mm	in	mm	in	bar	psi	bar	psi	mm	in	kPa	in/Hg	kg/m	lbs/ft	mtr	ft
EHK004-16-*	MXX	100	25	25,4	1.00	36,0	1.42	10,5	150	31	450	80	3.15	94,8	28	0,77	0.52	40-61	100
EHK004-20-*	MXX	100	31	31,8	1.25	42,5	1.67	10,5	150	31	450	100	3.94	94,8	28	0,94	0.63	40-61	100
EHK004-24-*	MXX	100	38	38,1	1.50	48,4	1.91	10,5	150	31	450	120	4.72	94,8	28	1,09	0.73	40-61	100
EHK004-32-*	MXX	100	51	50,8	2.00	62,0	2.44	10,5	150	31	450	160	6.30	94,8	28	1,61	1.08	40-61	100
EHK004-40-*	MXX	100	60	63,5	2.50	76,0	2.99	10,5	150	31	450	200	7.87	94,8	28	2,14	1.44	40-61	100
EHK004-48-*	MXX	100	80	76,2	3.00	89,0	3.50	10,5	150	31	450	250	9.84	94,8	28	2,45	1.65	40-61	100
EHK004-56-*	MXX	100	90	88,9	3.50	104,5	4.11	10,5	150	31	450	300	11.81	94,8	28	3,43	2.31	40-61	100
EHK004-64-*	MXX	100	102	101,6	4.00	117,5	4.63	10,5	150	31	450	350	13.78	94,8	28	4,14	2.78	40-61	100
EHK004-80-*	MXX	100	130	127,0	5.00	145,5	5.73	10,5	150	31	450	450	17.72	80,0	24	6,31	4.24	40-61	100
EHK004-96-*	MXX	100	150	152,4	6.00	172,0	6.77	10,5	150	31	450	560	22.05	80,0	24	8,04	5.40	40-61	100

^{*} Product is not stocked and only available as an MTO item.

Dry Material

EHK003

Corrugated Dry Bulk Suction & Discharge*



Construction:

Tube: Static dissipating synthetic rubber

Reinforcement: High-tensile synthetic textile with helical wire and anti-static copper wire

Cover: Corrugated, abrasion, ozone, and weather resistant synthetic rubber

Operating Temperature:

 -40° C to $+70^{\circ}$ C (-40°F to $+158^{\circ}$ F)

Application:

• For suction and discharge of dry bulk materials, sand, gravel, dry cement

Markets:

- Construction
- Cement
- Swimming pool

Type of Couplings:

- Cam and groove
- Combination nipple

Contact coupling manufacturer for attachment procedure and other coupling recommendations

=	#			1	(Ö)	IC	\supset		<u></u>	Ñ		ſ	7	€	\in	Á	P A	 	→
Part N	о.		DN	Hose	e I.D.	Hose	O.D.	Max Pres			ırst ssure	1	mum Radius	Vac	uum	Wei	ight	Leng	gth
	mtr	ft	DN	mm	in	mm	in	bar	psi	bar	psi	mm	in	kPa	in/Hg	kg/m	lbs/ft	mtr	ft
EHK003-16-*	MXX	100	25	25,4	1.00	37,5	1.48	10,5	150	31	450	85	3.35	94,8	28	0,79	0.53	40-61	100
EHK003-20-*	MXX	100	31	31,8	1.25	44,0	1.73	10,5	150	31	450	115	4.53	94,8	28	0,95	0.64	40-61	100
EHK003-24-*	MXX	100	38	38,1	1.50	51,0	2.00	10,5	150	31	450	135	5.31	94,8	28	1,27	0.86	40-61	100
EHK003-32-*	MXX	100	51	50,8	2.00	64,5	2.54	10,5	150	31	450	180	7.09	94,8	28	1,75	1.18	40-61	100
EHK003-40-*	MXX	100	60	63,5	2.50	77,5	3.05	10,5	150	31	450	230	9.06	94,8	28	2,35	1.58	40-61	100
EHK003-48-*	MXX	100	80	76,2	3.00	90,5	3.56	10,5	150	31	450	280	11.02	94,8	28	3,04	2.04	40-61	100
EHK003-56-*	MXX	100	90	88,9	3.50	106,0	4.17	10,5	150	31	450	340	13.39	94,8	28	3,82	2.57	40-61	100
EHK003-64-*	MXX	100	102	101,6	4.00	119,0	4.69	10,5	150	31	450	400	15.75	94,8	28	4,61	3.10	40-61	100
EHK003-80-*	MXX	100	130	127,0	5.00	147,0	5.79	10,5	150	31	450	500	19.68	94,8	28	6,75	4.54	40-61	100
EHK003-96-*	MXX	100	150	152,4	6.00	173,0	6.81	10,5	150	31	450	630	24.90	94,8	28	8,86	5.96	40-61	100
EHK003-128-*	M20	20	200	203,2	8.00	227,0	8.94	10,5	150	31	450	1000	39.37	80,0	24	13,22	8.89	20	20
EHK003-160-*	M20	20	250	254,0	10.00	279,0	10.98	10,5	150	31	450	1300	51.18	80,0	24	17,15	11.53	20	20

^{*} Product is not stocked and only available as an MTO item.

Dry Material

EHK002

Dry Bulk Suction & Discharge*



Construction:

Tube: Static dissipating synthetic rubber

Reinforcement: High-tensile synthetic textile with helical wire and anti-static copper wire

Cover: Abrasion, ozone, and weather resistant synthetic rubber

Operating Temperature:

-40°C to +70°C (-40°F to +158°F)

Application:

• For suction and discharge of dry bulk materials, sand, gravel, dry cement

Markets:

- Construction
- Cement
- Swimming pool

Type of Couplings:

- Cam and groove
- Combination nipple

Contact coupling manufacturer for attachment procedure and other coupling recommendations

#				Ţ <u>0</u>	<u> </u>)	0)		<u>C</u>	G	<u>J</u>	-	\in	<u> </u>	A	├	→
Part N	0.			Hose	e I.D.	Hose	O.D.	Max Pres			ırst ssure		mum Radius	Vac	uum	Wei	ight	Leng	jth
	mtr	ft	DN	mm	in	mm	in	bar	psi	bar	psi	mm	in	kPa	in/Hg	kg/m	lbs/ft	mtr	ft
EHK002-16-*	MXX	100	25	25,4	1.00	39,0	1.54	10,5	150	31	450	125	4.92	94,8	28	0,88	0.59	40-61	100
EHK002-20-*	MXX	100	31	31,8	1.25	45,0	1.77	10,5	150	31	450	160	6.30	94,8	28	1,05	0.71	40-61	100
EHK002-24-*	MXX	100	38	38,1	1.50	52,0	2.05	10,5	150	31	450	190	7.48	94,8	28	1,40	0.94	40-61	100
EHK002-32-*	MXX	100	51	50,8	2.00	66,0	2.60	10,5	150	31	450	250	9.84	94,8	28	1,98	1.33	40-61	100
EHK002-40-*	MXX	100	60	63,5	2.50	78,5	3.09	10,5	150	31	450	315	12.40	94,8	28	2,31	1.55	40-61	100
EHK002-48-*	MXX	100	80	76,2	3.00	92,0	3.62	10,5	150	31	450	380	14.96	94,8	28	3,11	2.09	40-61	100
EHK002-56-*	MXX	100	90	88,9	3.50	107,0	4.21	10,5	150	31	450	450	17.72	94,8	28	3,76	2.53	40-61	100
EHK002-64-*	MXX	100	102	101,6	4.00	120,0	4.72	10,5	150	31	450	550	21.65	94,8	28	4,55	3.06	40-61	100
EHK002-80-*	MXX	100	130	127,0	5.00	149,0	5.87	10,5	150	31	450	700	27.56	94,8	28	6,70	4.50	40-61	100
EHK002-96-*	MXX	100	150	152,4	6.00	174,5	6.87	10,5	150	31	450	850	33.46	94,8	28	8,81	5.92	40-61	100
EHK002-128-*	M20	20	200	203,2	8.00	229,0	9.02	10,5	150	31	450	1200	47.24	80,0	24	13,69	9.20	20	20
EHK002-160-*	M20	20	250	254,0	10.00	281,0	11.06	10,5	150	31	450	1600	62.99	80,0	24	17,16	11.54	20	20

^{*} Product is not stocked and only available as an MTO item.

Dry Material

EHK010

Dry Bulk Suction & Discharge*



Construction:

Tube: Static dissipating synthetic rubber

Reinforcement: High-tensile synthetic textile with helical wire and anti-static copper wire

Cover: Abrasion, ozone, and weather resistant synthetic rubber

Operating Temperature:

 -40° C to $+70^{\circ}$ C (-40°F to $+158^{\circ}$ F)

Application:

• For suction and discharge of dry bulk materials, sand, gravel, dry cement

Markets:

- Construction
- Cement
- Swimming pool

Type of Couplings:

- Cam and groove
- Combination nipple

Contact coupling manufacturer for attachment procedure and other coupling recommendations

#				Į(Ď.	10)		<u></u>		<u> </u>	ſŕ))(\Box	4	<u> </u>	 	→
Part N	lo.		DN	Hose	I.D.	Hose	e O.D.	l	Oper sure	Bu Pres	rst sure		mum Radius	Vacı	uum	Wei	ght	Leng	ıth
	mtr	ft	DN	mm	in	mm	in	bar	psi	bar	psi	mm	in	kPa	in/Hg	kg/m	lbs/ft	mtr	ft
EHK010-16-*	MXX	100	25	25,4	1.00	37	1.46	5,0	75,0	15,5	225	130	5.12	94,8	28	0,73	0.49	40-61	100
EHK010-20-*	MXX	100	31	31,8	1.25	43	1.69	5,0	75,0	15,5	225	165	6.50	94,8	28	0,87	0.58	40-61	100
EHK010-24-*	MXX	100	38	38,1	1.50	50	1.97	5,0	75,0	15,5	225	200	7.87	94,8	28	1,21	0.81	40-61	100
EHK010-32-*	MXX	100	51	50,8	2.00	64	2.52	5,0	75,0	15,5	225	270	10.63	94,8	28	1,73	1.16	40-61	100
EHK010-40-*	MXX	100	60	63,5	2.50	77	3.03	5,0	75,0	15,5	225	325	12.80	94,8	28	2,11	1.42	40-61	100
EHK010-48-*	MXX	100	80	76,2	3.00	91	3.58	5,0	75,0	15,5	225	400	15.75	94,8	28	2,92	1.96	40-61	100
EHK010-56-*	MXX	100	90	88,9	3.50	105	4.13	5,0	75,0	15,5	225	470	18.50	94,8	28	3,54	2.38	40-61	100
EHK010-64-*	MXX	100	102	101,6	4.00	118	4.65	5,0	75,0	15,5	225	570	22.44	94,8	28	4,00	2.69	40-61	100
EHK010-80-*	MXX	100	130	127,0	5.00	146	5.75	5,0	75,0	15,5	225	720	28.35	94,8	28	6,01	4.04	40-61	100
EHK010-96-*	MXX	100	150	152,4	6.00	172	6.77	5,0	75,0	15,5	225	870	34.25	94,8	28	7,98	5.36	40-61	100
EHK010-128-*	M20	20	200	203,2	8.00	227	8.94	5,0	75,0	15,5	225	1220	48.03	80,0	24	12,68	8.52	20	20
EHK010-160-*	M20	20	250	254,0	10.00	279	10.98	5,0	75,0	15,5	225	1630	64.17	80,0	24	15,76	10.59	20	20

^{*} Product is not stocked and only available as an MTO item.

Dry Material

EHK016

Dry Bulk Discharge



Construction:

Tube: Static dissipating synthetic rubber

Reinforcement: High-tensile synthetic textile with anti-static copper wire Cover: Abrasion, ozone, and weather resistant synthetic rubber

Operating Temperature:

 -40° C to $+70^{\circ}$ C (-40°F to $+158^{\circ}$ F)

Application:

• For suction and discharge of dry bulk materials, sand, gravel, dry cement

Markets:

- Construction
- Cement
- Swimming pool

Type of Couplings:

- Cam and groove
- Combination nipple

Contact coupling manufacturer for attachment procedure and other coupling recommendations

#	;			1C);	10	\supset	(¾ (Ą		-	→
Part	No.			Hose	e I.D.	Hose	O.D.	Max Op Pres			ırst sure	Wei	ght	Len	gth
	mtr	ft	DN	mm	in	mm	in	bar	psi	bar	psi	kg/m	lbs/ft	mtr	ft
EHK016-16-	MXX	100	25	25,4	1.00	37,0	1.46	10,5	150	31,0	450	0,62	0.42	40-61	100
EHK016-20-	MXX	100	31	31,8	1.25	44,0	1.73	10,5	150	31,0	450	0,82	0.55	40-61	100
EHK016-24-	MXX	100	38	38,1	1.50	50,0	1.97	10,5	150	31,0	450	0,95	0.64	40-61	100
EHK016-28-	MXX	100	45	44,5	1.75	58,0	2.28	10,5	150	31,0	450	1,27	0.85	40-61	100
EHK016-32-	MXX	100	51	50,8	2.00	64,5	2.54	10,5	150	31,0	450	1,42	0.95	40-61	100
EHK016-40-	MXX	100	60	63,5	2.50	77,0	3.03	10,5	150	31,0	450	1,73	1.16	40-61	100
EHK016-48-	MXX	100	80	76,2	3.00	90,0	3.54	10,5	150	31,0	450	2,09	1.41	40-61	100
EHK016-56-	MXX	100	90	88,9	3.50	104,0	4.09	10,5	150	31,0	450	2,56	1.72	40-61	100
EHK016-64-	MXX	100	102	101,6	4.00	118,0	4.65	10,5	150	31,0	450	3,25	2.18	40-61	100
EHK016-80-	MXX	100	130	127,0	5.00	146,0	5.75	10,5	150	31,0	450	4,84	3.25	40-61	100
EHK016-96-	MXX	100	150	152,4	6.00	172,0	6.77	10,5	150	31,0	450	6,00	4.03	40-61	100
EHK016-128-	MXX	20	200	203,2	8.00	225,0	8.86	10,5	150	31,0	450	8,71	5.86	20-40	20
EHK016-160-	M20	20	250	254,0	10.00	276,0	10.87	10,5	150	31,0	450	11,40	7.66	20	20

Dry Material

EHK001

Dry Bulk Flat Discharge



Construction:

Tube: Static dissipating synthetic rubber

Reinforcement: High-tensile

synthetic textile

Cover: Abrasion, ozone, and weather resistant synthetic rubber

Operating Temperature:

-40°C to +70°C (-40°F to +158°F)

Application:

• For discharge of dry cement and abrasive materials

Markets:

- Construction
- Cement
- Swimming pool

Type of Couplings:

- Cam and groove
- Combination nipple

Contact coupling manufacturer for attachment procedure and other coupling recommendations

#				ĮĆ	<u>)</u>	10			9	¾ (<u> </u>	4	<u> </u>	-	→
Part l	No.			Hose	e I.D.	Hose	O.D.		Oper sure		ırst sure	Wei	ght	Len	gth
	mtr	ft	DN	mm	in	mm	in	bar	psi	bar	psi	kg/m	lbs/ft	mtr	ft
EHK001-32-	MXX	100	51	50,8	2.00	60,4	2.38	5,0	75	15,5	225	0,96	0.65	40-61	100
EHK001-40-	MXX	100	60	63,5	2.50	73,0	2.87	5,0	75	15,5	225	1,18	0.79	40-61	100
EHK001-48-	MXX	100	80	76,2	3.00	86,0	3.39	5,0	75	15,5	225	1,39	0.93	40-61	100
EHK001-50-	MXX	100	80	79,4	3.13	90,0	3.54	5,0	75	15,5	225	1,52	1.02	40-61	100
EHK001-56-	MXX	100	90	88,9	3.50	100,0	3.94	5,0	75	15,5	225	1,77	1.19	40-61	100
EHK001-64-	MXX	100	102	101,6	4.00	112,0	4.41	5,0	75	15,5	225	2,03	1.36	40-61	100
EHK001-67-	MXX	100	110	109,5	4.31	120,0	4.72	5,0	75	15,5	225	2,10	1.41	40-61	100
EHK001-80-	MXX	100	130	127,0	5.00	137,0	5.39	5,0	75	15,5	225	2,41	1.62	40-61	100
EHK001-96-	MXX	100	150	152,4	6.00	164,0	6.46	5,0	75	15,5	225	3,41	2.29	40-61	100
EHK001-128-	MXX	20	200	203,2	8.00	215,0	8.46	5,0	75	15,5	225	4,66	3.13	20-40	20

Dry Material

Refer to warnings and safety information on pages 0-1 – 0-16.

Use of damaged hose or improper use may result in bodily injury or property damage. Please consult Eaton catalog or Technical Support for proper application.

H0347

WILDCAT™ Dry Material

formerly Sabertooth



Construction:

Tube: Static dissipating natural rubber/SBR

Reinforcement: 2-ply fiber with dual helical wires

Cover: SBR

Operating Temperature:

-23°C to +71°C $(-10^{\circ}F \text{ to } +160^{\circ}F)$

Application:

- Transfer of dry bulk
- Discharge of abrasive material
- Transfer of bottle caps
- Transfer of cleaning agents

Markets:

- In-plant transfers
- Tank truck
- Bottling plant
- Coal plant
- Dry cement operations
- Well service

Type of Couplings:

- Cam and groove
- Combination nipple

#		Ţ <u>@</u>	Ō	10	i)	Max Op	erating	₩.	ırst	Mini	<u> </u>	45	<u> </u>	<u> </u>	→
Part No.		Hose	I.D.	Hose	O.D.	Pres			sure	Bend I		Wei	ght	Leng	gth
	DN	mm	in	mm	in	bar	psi	bar	psi	mm	in	kg/m	lbs/ft	mtr	ft
H034748-100	80	76,2	3.00	101,6	4.00	7,0	100	28,0	400	228,6	9.00	4.76	3.20	30,5	100
H034764-100	102	101,6	4.00	127,0	5.00	7,0	100	28,0	400	279,4	11.00	6,55	4.40	30,5	100

Dry Material

Refer to warnings and safety ■ information on pages 0-1 — 0-16.

Use of damaged hose or improper use may result in bodily injury or property damage. Please consult Eaton catalog or Technical Support for proper application.

H0521

WILDCAT™ Heavy Duty Dry Material

formerly LYNX



Construction:

Tube: 1/4" tube thickness natural rubber blend

Reinforcement: 2-ply textile and conductive copper anti-static wire

Cover: SBR

Operating Temperature:

-40°C to +70°C (-40°F to +158°F)

Application:

- Transfer of dry bulk
- Discharge of abrasive material
- Transfer of bottle caps
- Transfer of cleaning agents

Markets:

- In-plant transfers
- Tank truck
- Bottling plant
- Coal plant
- Dry cement operations
- Well service

Type of Couplings:

- Cam and groove
- Combination nipple

# Part No.		Hos);	(6	O.D.	Max Op Pres		Bu Pres	rst	△] Wei	<u>a</u>	ļ← Len	→ gth
	DN	mm	in	mm	in	bar	psi	bar	psi	kg/m	lbs/ft	mtr	ft
H052164-100	102	101,6	4.00	122,2	4.81	5,0	75	20,7	300	4,03	2.71	30,5	100
H052180-100	130	127,0	5.00	147,0	5.79	5,0	75	20,7	300	5,02	3.37	30,5	100

Dry Material

Refer to warnings and safety information on pages 0-1 – 0-16.

Use of damaged hose or improper use may result in bodily injury or property damage. Please consult Eaton catalog or Technical Support for proper application.

H0319

WILDCAT™ Soft Wall Dry Material

formerly LYNX



Construction:

Tube: 3/16" tube thickness natural rubber blend

Reinforcement: 2-ply textile and conductive copper anti-static wire

Cover: NR blend

Operating Temperature:

-40°C to +70°C (-40°F to +158°F)

Application:

- Transfer of dry bulk
- Discharge of abrasive material
- Transfer of bottle caps
- Transfer of cleaning agents

Markets:

- In-plant transfers
- Tank truck
- Bottling plant
- Coal plant
- Dry cement operations
- Well service

Type of Couplings:

- Cam and groove
- Combination nipple

# Part No.		Hos	e I.D.	Hose	O.D.	Max Op Pres	erating sure	Bu Pres	rst	_	<u>a</u>	├— Len	→ gth
	DN	mm	in	mm	in	bar	psi	bar	psi	kg/m	lbs/ft	mtr	ft
H031964-100	102	101,6	4.00	117	4.61	5,0	75	20,7	300	3,35	2.25	30,5	100
H031980-100	130	127,0	5.00	144	5.67	5,0	75	20,7	300	4,22	2.84	30,5	100

Dry Material

Refer to warnings and safety information on pages 0-1-0-16.

Use of damaged hose or improper use may result in bodily injury or property damage. Please consult Eaton catalog or Technical Support for proper application.

H0349

WILDCAT™ Hot Air Transfer



Construction:

Tube: EPDM

Reinforcement: Textile with

dual helical wires

Cover: Pin-pricked EPDM

Operating Temperature:

-34°C to +177°C (-30°F to +300°F) Intermittent +350F

Application:

- Hot air blower hose
- · Hot, dry, non-oily applications

Markets:

- Construction
- In-plant transfers
- Tank truck
- Dry cement delivery

Type of Couplings:

- Cam and groove
- Combination nipple

# Part No.		Hose) H.D.	Hose	O.D.	Max Op Press		_	rst sure		mum Radius	→ Vacu	€ ium	_	ight	 Len	→ gth
	DN	mm	in	mm	in	bar	psi	bar	psi	mm	in	kPa	in/Hg	kg/m	lbs/ft	mtr	ft
H034948-100	80	76,2	3.00	90,5	3.56	10,5	150	42	600	350	13.78	81,3	24	2,85	1.92	30,5	100
H034964-100	102	101,6	4.00	116,6	4.59	7,0	100	28	400	460	18.11	81,3	24	3,58	2.41	30,5	100

Sandblast

Refer to warnings and safety information on pages 0-1 – 0-16.

Use of damaged hose or improper use may result in bodily injury or property damage. Please consult Eaton catalog or Technical Support for proper application.

H0034

WILDCAT™ Sandblast

formerly Concord Sandblast



Construction:

Tube: Natural rubber

Reinforcement: 4-ply textile

Cover: SBR

Operating Temperature:

-40°C to +70°C $(-40^{\circ}F \text{ to } +158^{\circ}F)$

Application:

- Conveys sand or shot for cleaning purposes
- Conveys sand from sandblast equipment to clean steel or concrete before painting or sealing

Markets:

- Construction
- Metal working
- Ship building

Type of Couplings:

• Sandblast couplings that attach to the O.D. of hose

Contact coupling manufacturer for attachment procedure and other coupling recommendations

#		<u> </u>	Ď			Max Op	erating	∭ Rı	S)	∏ Minir	_	4]	À	 	→
Part No.		Hose	I.D.	Hose	O.D.	Pres			sure	Bend F		Wei	ght	Leng	gth
	DN	mm	in	mm	in	bar	psi	bar	psi	mm	in	kg/m	lbs/ft	mtr	ft
H003408-100	12	12,7	0.50	27,0	1.06	10,5	150	41	600	60	2.36	0,60	0.40	30,5	100
H003412-100	19	19,0	0.75	38,1	1.50	10,5	150	41	600	80	3.15	1,03	0.69	30,5	100
H003416-100	24	25,4	1.00	47,6	1.87	10,5	150	41	600	115	4.53	1,53	1.03	30,5	100
H003420-100	31	31,8	1.25	54,8	2.16	8,5	125	35	500	135	5.31	1,84	1.23	30,5	100
H003424-100	38	38,0	1.50	60,0	2.36	7,0	100	28	400	175	6.89	1.98	1.33	30,5	100
H003432-100	51	50,8	2.00	73,0	2.87	7,0	100	28	400	310	12,2	2.47	1.66	30,5	100

Material Handling

Sandblast

Refer to warnings and safety information on pages 0-1 – 0-16.

Use of damaged hose or improper use may result in bodily injury or property damage. Please consult Eaton catalog or Technical Support for proper application.

EHC502

Sandblast 2-ply - 60mm³*

TS5928-EN ISO 3861



Construction:

Tube: Static dissipating synthetic rubber

Reinforcement: High-tensile synthetic textile with anti-static copper wire

Cover: Pin-pricked synthetic

rubber

Operating Temperature:

-40°C to +70°C $(-40^{\circ}F \text{ to } +158^{\circ}F)$

Application:

- Conveys sand or shot for cleaning purposes
- Conveys sand from sandblast equipment to clean steel or concrete before painting or sealing

Markets:

- Construction
- Metal working
- · Ship building

Type of Couplings:

• Sandblast couplings that attach to the O.D. of hose

Contact coupling manufacturer for attachment procedure and other coupling recommendations

#				<u> </u>	<u>(</u>	10)		9		<u>C</u>	ſ	7		<u> </u>	 	→
Part N	lo.			Hose	e I.D.	Hose	O.D.	Max Op Pres		Bu Pres	rst sure	Mini Bend I	mum Radius	Wei	ight	Lenç	gth
	mtr	ft	DN	mm	in	mm	in	bar	psi	bar	psi	mm	in	kg/m	lbs/ft	mtr	ft
EHC502-08-*	MXX	100	12	12,7	0.50	25,4	1.00	10,5	150	31,0	450	125	4.92	0,45	0.30	40-61	100
EHC502-08A-*	MXX	100	12	12,7	0.50	26,9	1.06	10,5	150	31,0	450	125	4.92	0,53	0.36	40-61	100
EHC502-08B-*	MXX	100	12	12,7	0.50	28,5	1.12	10,5	150	31,0	450	125	4.92	0,60	0.40	40-61	100
EHC502-12-*	MXX	100	19	19,0	0.75	38,0	1.50	10,5	150	31,0	450	190	7.48	0,97	0.65	40-61	100
EHC502-16-*	MXX	100	24	25,4	1.00	47,0	1.85	10,5	150	31,0	450	250	9.84	1,38	0.93	40-61	100
EHC502-20-*	MXX	100	31	31,8	1.25	47,6	1.87	10,5	150	31,0	450	320	12.60	1,11	0.75	40-61	100
EHC502-20A-*	MXX	100	31	31,8	1.25	54,7	2.15	10,5	150	31,0	450	320	12.60	1,79	1.20	40-61	100
EHC502-24-*	MXX	100	38	38,1	1.50	60,0	2.36	10,5	150	31,0	450	380	14.96	1,96	1.32	40-61	100
EHC502-32-*	MXX	100	51	50,8	2.00	73,0	2.87	10,5	150	31,0	450	500	19.68	2,50	1.68	40-61	100

Abrasion loss value acc. DIN53516 ≤60mm³

^{*} Product is not stocked and only available as an MTO item.



notes			

Frac and Well Service	
EHP001 BLACKCAT™ FRAC	
Suction and Discharge	
EHP007 Oilfield Suction	H-6
EHP009 Oilfield Vacuum	H-7
FHP002 Oilfield Mud S & D	H-8

DischargeEHP003 Heavy Duty Oilfield Liquid Mud Discharge



Frac and Well Service

EHP001 BLACKCAT™ FRAC



Application: Petroleum based fluids, non-potable and salt water,

fracturing solutions and slurries **Tube:** Nitrile blend (RMA Class A) **Reinforcement:** 4-ply polyester fabric **Cover:** BRUISER™ abrasion resistant cover **Temp:** -40°C to +93°C, (-40°F to +200°F)

Pressure: 28 bar / 400 psi

H0377 Kelly Power Drilling



Application: Rotary drilling: portable drilling, work-over rigs and

slim hole rigs

Tube: Nitrile/Hypalon blend **Reinforcement:** 4-spiral wire

Cover: Neoprene

Temp: -40°C to +121°C, (-40°F to +250°F)

Pressure: 207 bar / 3000 psi

Suction and Discharge

EHP007 Oilfield Suction



Application: Transfer drilling mud or crude oil, and petroleum products

with aromatic content up to 50%

Tube: Nitrile blend

Reinforcement: High-tensile synthetic textile - single steel helical wire; and

dual on 8" & 10" with an anti-static copper wire

Cover: Nitrile blend

Temp: -35°C to +70°C,(-31°F to +158°F)

Pressure: 10,5 bar / 150 psi

EHP009 Oilfield Vacuum



Application: Transfer applications drilling mud or crude oil. Not

recommended for refined petroleum products

Tube: Nitrile blend

Reinforcement: High-tensile synthetic textile with

dual steel helical wires

Cover: Corrugated Synthetic rubber **Temp:** -30°C to +80°C, (-22°F to +176°F)

Pressure: 10,5 bar / 150 psi

EHP002 Oilfield Mud Suction & Discharge



Application: Transfer drilling mud. Not for refined petroleum products

Tube: Synthetic rubber

Reinforcement: High-tensile synthetic textile, single steel or

dual helical wires **Cover:** SBR blend

Temp: -25°C to +70°C, (-13°F to +158°F)

Pressure: 10,5 bar / 150 psi

Discharge

EHP003 Heavy Duty Oilfield Liquid Mud Discharge



Application: Discharge of high pressure liquid mud, mineral oils, etc.

Tube: CR blend

Reinforcement: High-tensile synthetic textile with anti-static copper wire

Cover: CR blend

Temp: -35°C to +80°C, (-31°F to +176°F)

Pressure: 41 bar / 600 psi

Potable Water

EHF006 Soft Wall Potable Water Discharge



Application: Discharge of potable water

Tube: SBR blend

Reinforcement: High-tensile synthetic textile

Cover: EPDM

Temp: -30°C to +70°C, (-22°F to +158°F) **Pressure:** 8,0-10,0 bar / 115-145 psi

Introduction and Safety Information



Pressure and Vacuum Rated

 Eaton manufactures braided and spiral hoses using the latest technology in wire and synthetic yarns. As a result, Eaton hoses are pressure and vacuum resistant, as well as flexible and easy to handle.

Quality Assured

 Value through design and quality control assures you of maximum performance from Eaton products.

Oil and Gas Exploration Hose Safety Information

Important!

WARNING: Testing can be dangerous and should be done only by trained personnel using proper tools and procedures. Failure to follow such procedures might result in serious injury, death, or damage to property.

WARNING: Failure to properly follow the manufacturer's recommended procedures for the care, maintenance, and storage of a particular hose may result in its failure to perform in the manner intended and may result in serious injury, death, or damage to property.

WARNING: Never use a hose to transfer material it is not specifically meant to transfer. Doing so could deteriorate the hose and result in leaking, hose bursting, or end blow-offs. This could lead to serious personal injury or death. Always transfer material in a hose that is designed specifically to transfer that material. This information is listed in this catalog.

warning: Consider both working pressure and pressure surges when determining "maximum" pressure. Failure to select a hose that meets both these requirements could lead to end blow-offs, hose leakage, and hose bursting. The result could be serious injury or death. The Eaton hose you choose must meet or exceed the required working pressure, and must have a safety factor to allow for surge pressure.

WARNING: Do not use hose at temperatures that exceed the hose temperature rating. Doing so could deteriorate the hose, leading to leaks, hose bursting, and end blow-offs. This could result in serious personal injury or death.

WARNING: Selection of the proper hose for the application is essential to the proper operation and safe use of the hose and related equipment. Inadequate attention to selection of hose for the application can result in serious bodily injury or property damage. In order to avoid serious bodily injury or property damage resulting from selection of the wrong hose, you should carefully review the information in this catalog.

Frac and Well Service



Refer to warnings and safety information on pages 0-1 – 0-16.

Use of damaged hose or improper use may result in bodily injury or property damage. Please consult Eaton catalog or Technical Support for proper application.

EHP001

BLACKCAT™ FRAC



Construction:

Tube: Nitrile blend (RMA Class A)

Reinforcement: 4-ply polyester fabric

Cover: BRUISER™ abrasion

resistant cover

Operating Temperature:

-40°C to +93°C (-40°F to +200°F)

Application:

• Petroleum based fluids, non-potable and salt water, fracturing solutions, and slurries

Markets:

- Oil and gas exploration
- Well service
- Fracking industry

Type of Couplings:

- King crimp style combination nipples
- One-piece hammer union frac fitting

#		10	Ć)	10	\bigcirc		9	W.		ſ)	<u> </u>	2	 	-
Part No.		Hose	l.D.	Hose	O.D.	Max Operating Pressure			ırst ssure	Minir Bend F		Wei	ight	Lenç	gth
	DN	mm	in	mm	in	bar	psi	bar	psi	mm	in	kg/m	lbs/ft	mtr	ft
EHP00148	80	76,2	3.00	93,7	3.69	28	400	110	1600	762	30.0	3,08	2.07	15,3	50
EHP00148-100	80	76,2	3.00	93,7	3.69	28	400	110	1600	762	30.0	3,08	2.07	30,5	100
EHP00164	102	101,6	4.00	118,7	4.67	28	400	110	1600	1016	40.0	3,58	2.43	15,3	50
EHP00164-100	102	101,6	4.00	118,7	4.67	28	400	110	1600	1016	40.0	3,58	2.43	30,5	100

Frac and Well Service

Refer to warnings and safety ■ information on pages 0-1 — 0-16.

Use of damaged hose or improper use may result in bodily injury or property damage. Please consult Eaton catalog or Technical Support for proper application.

H0377

Kelly Power Drilling



Construction:

Tube: Nitrile/Hypalon blend

Reinforcement: 4-spiral wire Cover: Neoprene

Operating Temperature:

-40°C to +121°C $(-40^{\circ}F \text{ to } +250^{\circ}F)$

Application:

• Rotary drilling on portable drilling rigs, work over rigs and slim hole rigs

Markets:

- Oil and gas exploration
- Well service
- Fracking industry

Type of Couplings:

- 430 "U" Series
- Unions
- Boss male

# Part No.	DN	11(D.D.	Hose	O.D.		perating ssure		urst ssure		mum Radius	△ ¶ Wei		Leng	
		mm	in	mm	in	bar	psi	bar	psi	mm	in	kg/m	lbs/ft	mtr	ft
H037732	51	50,8	2.00	66,7	2.63	207	3000	830	12000	635	25.00	4,61	3.10	15,2	50
H037732-100	51	50,8	2.00	66,7	2.63	207	3000	830	12000	635	25.00	4,61	3.10	30,5	100

Suction & Discharge

Refer to warnings and safety information on pages 0-1 – 0-16.

Use of damaged hose or improper use may result in bodily injury or property damage. Please consult Eaton catalog or Technical Support for proper application.

EHP007

Oilfield Suction



Construction:

Tube: Nitrile blend

Reinforcement: High-tensile synthetic textile with a single steel helical wire for smaller sizes and dual helical wire available on 8.00" and 10.00" and an anti-static copper wire

Cover: Nitrile/PVC

Operating Temperature:

-35°C to +70°C $(-31^{\circ}F \text{ to } +158^{\circ}F)$

Application:

- For transfer applications such as drilling mud or crude oil
- For use with petroleum products with aromatic content up to 50%

Markets:

- Oil and gas exploration
- Well service
- Fracking industry

Type of Couplings:

- · Cam and groove
- Male NPT
- Unions

#	:			ĮÕ					9			ſ))(Á	<u> </u>	 	→
Part N	No.			Hose	I.D.	Hose	O.D.	Max Pres			rst sure	Minii Bend I	mum Radius	Vacı	ıum	We	ight	Leng	gth
	mtr	ft	DN	mm	in	mm	in	bar	psi	bar	psi	mm	in	kPa	in/Hg	kg/m	lbs/ft	mtr	ft
EHP007-24-	MXX	100	38	38,1	1.50	49,0	1.93	10,5	150	31	450	110	4.33	94,8	28	1,11	0.75	40-61	100
EHP007-32-	MXX	100	51	50,8	2.00	63,0	2.48	10,5	150	31	450	170	6.69	94,8	28	1,58	1.06	40-61	100
EHP007-40-	MXX	100	60	63,5	2.50	76,0	2.99	10,5	150	31	450	210	8.27	94,8	28	2,04	1.37	40-61	100
EHP007-48-	MXX	100	80	76,2	3.00	89,0	3.50	10,5	150	31	450	230	9.06	94,8	28	2,69	1.81	40-61	100
EHP007-64-	MXX	100	102	101,6	4.00	117,0	4.61	10,5	150	31	450	400	15.75	94,8	28	3,90	2.62	40-61	100
EHP007-96-	MXX	100	150	152,4	6.00	170,0	6.69	10,5	150	31	450	675	26.57	94,8	28	7,56	5.08	40-61	100
EHP007-128-	MXX	20	200	203,2	8.00	228,0	8.98	10,5	150	31	450	1025	40.35	80,0	24	13,79	9.27	10	20
EHP007-128-	MXX	25	200	203,2	8.00	228,0	8.98	10,5	150	31	450	1025	40.35	80,0	24	13,79	9.27	10	25
EHP007-160-	MXX	20	250	254,0	10.00	282,0	11.10	10,5	150	31	450	1450	57.09	80,0	24	18,30	12.30	10	20
EHP007-160-	MXX	25	250	254,0	10.00	282,0	11.10	10,5	150	31	450	1450	57.09	80,0	24	18,30	12.30	10	25

Suction & Discharge

Refer to warnings and safety information on pages 0-1 – 0-16.

Use of damaged hose or improper use may result in bodily injury or property damage. Please consult Eaton catalog or Technical Support for proper application.

EHP009

Oilfield Vacuum



Construction:

Tube: Nitrile blend

Reinforcement: High-tensile synthetic textile with dual steel helical wires

Cover: Corrugated SBR blend

Operating Temperature:

-30°C to +80°C $(-22^{\circ}F \text{ to } +176^{\circ}F)$

Application:

• For transfer applications such as drilling mud or crude oil

Not recommended for refined petroleum products

Markets:

- Oil and gas exploration
- Well service
- Fracking industry

Type of Couplings:

- Cam and groove
- Male NPT
- Unions

#				Ţ <u>(</u>	<u> </u>	[0	\supset	(9		<u>C</u>	ſ	<u> </u>)) (4	P	 	\rightarrow
Part N	No.			Hose	l.D.	Hose	O.D.	Max Pres			rst sure		mum Radius	Vacı	ıum	We	ight	Lenç	gth
	mtr	ft	DN	mm	in	mm	in	bar	psi	bar	psi	mm	in	kPa	in/Hg	kg/m	lbs/ft	mtr	ft
EHP009-24-	MXX	100	38	38,1	1.50	45,1	1.78	10,5	150	31	450	115	4.53	94,8	28	1,07	0.72	40-61	100
EHP009-32-	MXX	100	51	50,8	2.00	61,1	2.41	10,5	150	31	450	145	5.71	94,8	28	1,58	1.06	40-61	100
EHP009-40-	MXX	100	60	63,5	2.50	80,5	3.17	10,5	150	31	450	195	7.68	94,8	28	2,12	1.42	40-61	100
EHP009-48-	MXX	100	80	76,2	3.00	90,9	3.58	10,5	150	31	450	240	9.45	94,8	28	2,70	1.81	40-61	100
EHP009-64-	MXX	100	102	101,6	4.00	116,4	4.58	10,5	150	31	450	340	13.39	94,8	28	3,87	2.60	40-61	100
EHP009-96-	MXX	100	150	152,4	6.00	171,4	6.75	10,5	150	31	450	650	25.59	80,0	24	7,57	5.09	40-61	100
EHP009-128-	MXX	20	200	203,2	8.00	224,5	8.84	10,5	150	31	450	900	35.43	80,0	24	13,52	9.09	10	20
EHP009-128-	MXX	25	200	203,2	8.00	224,5	8.84	10,5	150	31	450	900	35.43	80,0	24	13,52	9.09	10	25
EHP009-160-	MXX	20	250	254,0	10.00	276,5	10.88	10,5	150	31	450	1400	55.12	80,0	24	17,89	12.02	10	20
EHP009-160-	MXX	25	250	254,0	10.00	276,4	10.88	10,5	150	31	450	1400	55.12	80,0	24	17,89	12.02	10	25

Suction & Discharge



Refer to warnings and safety information on pages 0-1 – 0-16.

Use of damaged hose or improper use may result in bodily injury or property damage. Please consult Eaton catalog or Technical Support for proper application.

EHP002

Oilfield Mud Suction & Discharge



Construction:

Tube: Synthetic and natural rubber blend

Reinforcement: High-tensile synthetic textile and a single steel helical wire available on smaller sizes and dual helical wires available for 8.00" through 12.00"

Cover: SBR blend

Operating Temperature:

-25°C to +70°C $(-13^{\circ}F \text{ to } +158^{\circ}F)$

Application:

• For transfer applications such as drilling mud

Not recommended for refined petroleum products

Markets:

- Oil and gas exploration
- Well service
- Fracking industry

Type of Couplings:

- · Cam and groove
- Male NPT
- Unions

#	# Hose I.D.			Ō)	<u> </u>		Max	Oner		S)	Mini	7) mum])(Á	1 2	 	→	
Part N	lo.			Hose	I.D.	Hose	O.D.	Press		Pres		Bend I		Vacu	ıum	We	ight	Leng	jth
	mtr	ft	DN	mm	in	mm	in	bar	psi	bar	psi	mm	in	kPa	in/Hg	kg/m	lbs/ft	mtr	ft
EHP002-16-	MXX	100	25	25,4	1.00	34,0	1.34	10,5	150	31	450	90	3.54	94,8	28	0,60	0.40	40-61	100
EHP002-24-	MXX	100	38	38,1	1.50	48,0	1.89	10,5	150	31	450	135	5.31	94,8	28	1,11	0.75	40-61	100
EHP002-32-	MXX	100	51	50,8	2.00	62,0	2.44	10,5	150	31	450	200	7.87	94,8	28	1,68	1.13	40-61	100
EHP002-40-	MXX	100	60	63,5	2.50	75,0	2.95	10,5	150	31	450	270	10.63	94,8	28	2,12	1.42	40-61	100
EHP002-48-	MXX	100	80	76,2	3.00	89,0	3.50	10,5	150	31	450	340	13.39	94,8	28	2,75	1.85	40-61	100
EHP002-64-	MXX	100	102	101,6	4.00	115,0	4.53	10,5	150	31	450	450	17.72	94,8	28	3,81	2.56	40-61	100
EHP002-96-	MXX	100	150	152,4	6.00	168,0	6.61	10,5	150	31	450	700	27.56	94,8	28	7,19	4.83	40-61	100
EHP002-128-	MXX	20	200	203,2	8.00	225,0	8.86	10,5	150	31	450	1100	43.31	80,0	24	13,22	8.88	20	20
EHP002-128-	MXX	25	200	203,2	8.00	225,0	8.86	10,5	150	31	450	1100	43.31	80,0	24	13,22	8.88	20	25
EHP002-160-	MXX	20	250	254,0	10.00	279,0	10.98	10,5	150	31	450	1500	59.06	80,0	24	18,26	12.27	10	20
EHP002-160-	MXX	25	250	254,0	10.00	279,0	10.98	10,5	150	31	450	1500	59.06	80,0	24	18,26	12.27	10	25
EHP002-192-	MXX	20	305	304,8	12.00	329,0	12.95	10,5	150	31	450	1900	74.80	80,0	24	20,68	13.90	10	20
EHP002-192-	MXX	25	305	304,8	12.00	329,0	12.95	10,5	150	31	450	1900	74.80	80,0	24	20,68	13.90	10	25

Discharge

Refer to warnings and safety information on pages 0-1 – 0-16.

Use of damaged hose or improper use may result in bodily injury or property damage. Please consult Eaton catalog or Technical Support for proper application.

EHP003

Heavy Duty Oilfield Liquid Mud Discharge*



Construction:

Tube: Synthetic rubber Reinforcement: High-tensile synthetic textile with and anti-static copper wire

Cover: CR rubber

Operating Temperature:

-35°C to +80°C $(-31^{\circ}F \text{ to } +176^{\circ}F)$

Application:

• For discharge of high pressure liquid mud, mineral oils, etc.

Markets:

- Oil rig platform
- Oil and gas exploration

Type of Couplings:

• Cam and groove

#				ŢŌ:		IC			0		_		7	AJ	<u> </u>	-	+
Part	No.			Hose	I.D.	Hose	O.D.	Max Pres		_	rst sure	Mini Bend I		Wei	ight	Leng	gth
	mtr	ft	DN	mm	in	mm	in	bar	psi	bar	psi	mm	in	kg/m	lbs/ft	mtr	ft
EHP003-48-*	MXX	200	80	76,2	3.00	97	3.82	41,0	600	165	2400	760	29.92	3,73	2.51	40-61	200
EHP003-64-*	MXX	200	102	101,6	4.00	126	4.96	41,0	600	165	2400	1020	40.16	5,69	3.83	40-61	200

^{*} Product is not stocked and only available as an MTO item.

Potable Water



Refer to warnings and safety information on pages 0-1 – 0-16.

Use of damaged hose or improper use may result in bodily injury or property damage. Please consult Eaton catalog or Technical Support for proper application.

EHF006

Soft Wall Potable Water Discharge



Construction:

Tube: SBR blend FDA approved material and European requirements

Reinforcement: High-tensile

synthetic textile Cover: EPDM rubber

Operating Temperature:

-30°C to +70°C (-22°F to +158°F)

Application:

• For discharge of potable water

Markets:

- Food processing
- Tank truck
- Dairy processing
- Milk processing
- Oil and gas exploration


Type of Couplings:

- Cam and groove
- Combination nipple

#	:			1	Ć				9	* (*)	0	ſ	7		A	 -	→
Part I	No.			Hose	ı I.D.	Hose	Hose O.D.		Oper sure	Bu Pres			mum Radius	Wei	ight	Len	gth
	mtr	ft	DN	mm	in	mm	in	bar	psi	bar	psi	mm	in	kg/m	lbs/ft	mtr	ft
EHF006-48-	MXX	200	80	76,2	3.00	93,0	3.66	10,0	145	40,0	580	760	29.92	3,24	2.18	40-61	200
EHF006-64-	MXX	200	102	101,6	4.00	118,5	4.67	10,0	145	40,0	580	1020	40.16	4,02	2.70	40-61	200
EHF006-80-	MXX	200	130	127,0	5.00	146,0	5.75	8,0	115	32,0	460	1270	50.00	5,25	3.53	40-61	200
EHF006-96-	MXX	200	150	152,4	6.00	169,0	6.65	8,0	115	32,0	460	1520	59.84	5,83	3.92	40-61	200

Do	ock
E	EHP506 & EHP507 Light Duty Dock Oil S & D
Su	iction & Discharge
Н	H1193 ROYALFLEX™ Petroleum
E	EHP522 Heavy Duty Petroleum/Oil Suction & Discharge I
H	H0327 JAGUAR™ Heavy Duty Petroleum S & D
E	EHP502 High Pressure Petroleum/Oil Suction & Discharge I
E	EHP521 PUMA™ Cold Temperature Suction & Discharge I
Е	EHP519 PUMA™ Flat Corrugated Suction & Discharge I-

H0363 PUMA™ Suction & Discharge
H0369 BOBCAT™ Corrugated Light Duty
EHP503 Flat Corrugated Tank Truck
EHP500 Petroleum/Oil Suction & Discharge
H0436 Light Duty Petroleum Suction & Discharge I-19
ischarge
EHP504 High Pressure Petroleum Discharge
EHP501 Petroleum/Oil Discharge
H901 BOSTON BULL DOG™ Fuel Oil I-18



Dock

EHP506 & EHP507 Light Duty Dock Oil Suction & Discharge



Application: S & D of petroleum products,up to 50% aromatic content:

EN1765 Type S

Tube: NBR Reinforcement: High-tensile synthetic textile dual steel helical

wire and anti-static copper wire **Cover:** CR blend **Temp:** -30°C to +82°C, (-50°F to +180°F)

Pressure: 10,5 bar / 150 psi

Suction & Discharge

H1193 ROYALFLEX™ Petroleum



Application: Transfer of petroleum products

Tube: Nitrile blend Reinforcement: 100% polyester and helical wire

Cover: Nitrile blend

Temp: -29°C to +82°C, (-20°F to +180°F) **Pressure:** 14-21 bar / 200-300 psi

EHP522 Heavy Duty Petroleum/Oil Suction & Discharge



Application: High-pressure suction and discharge of petroleum products

with aromatic content up to 50%

Tube: NBR blend Reinforcement: High-tensile synthetic textile with helical

wire and anti-static copper wire Cover: NBR blend (RMA Class A)

Temp: -35°C to +70°C, (-31°F to +158°F)

Pressure: 20,7 bar / 300 psi

H0327 JAGUAR™ Heavy Duty Petroleum S & D



Application: Suction and discharge of petroleum products **Tube:** Vinyl nitrile **Reinforcement:** 2-ply fiber with helical wire

Cover: Vinyl nitrile

Temp: -40°C to +82°C, (-40°F to +180°F)

Pressure: 17,2 bar / 250 psi

EHP502 High Pressure Petroleum/Oil Suction & Discharge



Application: Suction & discharge of petroleum products

Tube: NBR blend Reinforcement: High-tensile synthetic textile helical wire

and anti-static copper wire **Cover:** NBR blend **Temp:** -35°C to +70°C, (-31°F to +158°F)

Pressure: 17,2 bar / 250 psi

EHP521 PUMA™ Cold Temperature Suction & Discharge



Application: Suction & discharge of petroleum products

Tube: NBR **Reinforcement:** High-tensile synthetic textile with dual helical wires and anti-static copper wire **Cover:** Flat corrugated NBR blend

Temp: -55°C to +80°C, (-67°F to +176°F)

Pressure: 10,5 bar / 150 psi

EHP519 PUMA™ Flat Corrugated Suction & Discharge



Application: Suction & discharge of petroleum products

Tube: NBR blend

Reinforcement: High-tensile synthetic textile dual steel helical wires and dual

anti-static copper wire

Cover: Flat corrugated NBR blend **Temp:** -40°C to +82°C, (-40°F to +180°F)

Pressure: 10,5 bar / 150 psi

H0363 PUMA™ Suction & Discharge



Application: Suction & discharge of petroleum products

Tube: Vinyl nitrile blend Reinforcement: Fiber 2- or 4-ply with dual helical

wires and anti-static copper wire Cover: Vinyl nitrile blend

Temp: -40°C to +82°C, (-40°F to +180°F)

Pressure: 10,5 bar / 150 psi

H0369 BOBCAT™ Corrugated Light Duty



Application: Transfer and blending of petroleum products; transfer of crude

oil, salt water, slurries and non-potable water

Tube: Vinyl nitrile Reinforcement: 2-ply fiber with dual helical wires

Cover: Corrugated vinyl nitrile blend **Temp:** -40°C to +82°C, (-40°F to +180°F) **Pressure:** 7,0-10,5 bar / 100-150 psi

EHP503 Flat Corrugated Tank Truck



Application: Suction and discharge of petroleum products

Tube: NBR blend **Reinforcement:** High-tensile synthetic textile with a single steel helical wire & anti-static copper wire **Cover:** Flat corrugated NBR blend

Temp: -35°C to +70°C, (-31°F to +158°F)

Pressure: 10,5 bar / 150 psi

EHP500 Petroleum/Oil Suction & Discharge



Application: Suction and discharge of petroleum products

Tube: NBR blend

Reinforcement: High-tensile synthetic textile with a single steel helical wire

and anti-static copper wire **Cover:** NBR blend **Temp:** -35° C to $+70^{\circ}$ C, $(-31^{\circ}$ F to $+158^{\circ}$ F)

Pressure: 10,5 bar / 150 psi

H0436 Light Duty Petroleum Suction & Discharge



Application: Suction and discharge of petroleum products

Tube: Vinyl nitrile Reinforcement: 2-ply fiber with dual helical wire

Cover: Vinyl nitrile

Temp: -40°C to +71°C, (-40°F to +160°F)

Pressure: 7,0 bar / 100 psi

Discharge

EHP504 High Pressure Petroleum Discharge



Application: Discharge of petroleum products, aromatic content up to 50%

Tube: NBR blend **Reinforcement:** High-tensile synthetic textile and anti-static copper wire **Cover:** NBR blend

Temp: -35°C to +70°C, (-31°F to +158°F) **Pressure:** 17,2 bar / 250 psi

EHP501 Petroleum/Oil Discharge



Application: Discharge of petroleum products, aromatic content up to 50% **Tube:** NBR blend **Reinforcement:** High-tensile synthetic textile and dual

anti-static copper wire **Cover:** NBR blend **Temp:** -30°C to +70°C, (-22°F to +158°F) **Pressure:** 10,5 bar / 150 psi

H901 BOSTON BULLDOG™ Fuel Oil



Application: Fuel oil transfer for residential and/or commercial delivery **Tube:** Nitrile rubber (RMA Class A) **Reinforcement:** Double fiber braid

Cover: Vinyl nitrile rubber

Temp: -40°C to +82°C, (-40°F to +180°F)

Pressure: 17,2 bar / 250 psi

Introduction and Safety Information



Environmental Resistance

• The tube and cover materials of the Eaton industrial hose are designed to assure maximum life and top value. They are sophisticated hoses for demanding jobs.

Remove the Guesswork from Selecting, Buying and Using Critical Application Hose

 When you are handling hazardous material, it is critical to select the proper hose. Eaton products' high visibility branding and color coding removes the guesswork for hose selection.

Built to Make Work Faster, Easier and Safer

 Moving and connecting hose several times a day isn't easy work. Each of the industrial hose is designed to be easy to handle as safety and job performance will allow.

The Eaton Reputation for Quality

• Your assurance of dependable performance.

Petroleum Hose Safety Information

Important!

WARNING: Testing can be dangerous and should be done only by trained personnel using proper tools and procedures. Failure to follow such procedures might result in serious injury, death, or damage to property.

WARNING: Failure to properly follow the manufacturer's recommended procedures for the care, maintenance, and storage of a particular hose may result in its failure to perform in the manner intended and may result in serious injury, death, or damage to property.

warning: Consult with the Coupling Manufacturer to make sure you choose the correct coupling and proper assembly for the application. Such matching of hose and couplings, and assembling of couplings, should be performed only by trained personnel using proper tools and procedures. Failure to follow manufacturer's instructions or failure to use trained personnel may result in serious bodily injury and/or property damage.

WARNING: Never use a hose to transfer material it is not specifically meant to transfer. Doing so could deteriorate the hose and result in leaking, hose bursting, or end blow-offs. This could lead to serious personal injury or death. Always transfer material in a hose that is designed specifically to transfer that material. This information is listed in this catalog.

WARNING: If cover blisters exist, be careful not to pop them. If the hose was damaged in such a way that material was allowed to leak between the cover and inner tube, the blisters may contain this material. If the material is hazardous and splatters when the blisters are popped, it could cause . serious physical injury.

WARNING: Kinks can cause hose to burst, leading to bodily harm.

Dock



Refer to warnings and safety lack M information on pages 0-1 - 0-16.

Use of damaged hose or improper use may result in bodily injury or property damage. Please consult Eaton catalog or Technical Support for proper application.

EHP506 & EHP507

Light Duty Dock Oil Suction & Discharge

EN1765 Type S



Construction:

Tube: NBR

Reinforcement: High-tensile synthetic textile dual steel helical wire and anti-static copper wire

Cover: CR blend

Operating Temperature:

-30°C to +82°C (-50°F to +180°F)

Application:

• For suction & discharge of petroleum products from tankers and barges bunkering services

For use with petroleum products with aromatic content up to 50%

Markets:

- Petroleum industry
- Tankers
- Barges

Type of Couplings:

- Cam and groove
- Combination nipple

#	•			<u> </u>	Ō	10	\supset		9	¾	$\overline{}$	_	7		\in	Á	1 2	-	→
Part I	No.			Hose	l.D.	Hose	O.D.	Max Pres			rst sure	Minii Bend F	mum Radius	Vacu	ıum	We	ight	Leng	gth
EHP506	mtr	ft	DN	mm	in	mm	in	bar	psi	bar	psi	mm	in	kPa	in/Hg	kg/m	lbs/ft	mtr	ft
EHP506-64-	MXX	100	102	101,6	4.00	128	5.04	10,5	150	41,0	600	500	19.68	94,8	28	6,82	4.58	40-61	100
EHP506-80-	MXX	100	130	127,0	5.00	156	6.14	10,5	150	41,0	600	650	25.59	94,8	28	9,40	6.32	40-61	100
EHP506-96-	MXX	100	150	152,4	6.00	185	7.28	10,5	150	41,0	600	750	29.53	94,8	28	13,15	8.84	40-61	100
EHP506-128-	M20	20	200	203,2	8.00	239	9.41	10,5	150	41,0	600	950	37.40	94,8	28	18,49	12.43	20	20
EHP506-160-	M10	20	250	254,0	10.00	293	11.53	10,5	150	41,0	600	1200	47.24	94,8	28	25,52	17.16	10	20
EHP507																		,	
EHP507-64-	MXX	100	102	101,6	4.00	130	5.12	15,5	225	62,0	900	500	19.68	94,8	28	6,98	4.69	40-61	100
EHP507-80-	MXX	100	130	127,0	5.00	158	6.22	15,5	225	62,0	900	650	25.59	94,8	28	9,65	6.49	40-61	100
EHP507-96-	MXX	100	150	152,4	6.00	188	7.40	15,5	225	62,0	900	750	29.53	94,8	28	14,39	9.67	40-61	100
EHP507-128-	M20	20	200	203,2	8.00	242	9.53	15,5	225	62,0	900	950	37.40	94,8	28	20,17	13.56	20	20
EHP507-160-	M10	20	250	254,0	10.00	296	11.65	15,5	225	62,0	900	1200	47.24	94,8	28	27,49	18.48	10	20

Suction & Discharge

Refer to warnings and safety \triangle information on pages 0-1 – 0-16.

Use of damaged hose or improper use may result in bodily injury or property damage. Please consult Eaton catalog or Technical Support for proper application.

H1193

ROYALFLEX™ Petroleum

ROYALFLEX™ 1193 PETROLEUM HOSE EATON®

Construction:

Tube: Nitrile blend Reinforcement: 100% polyester and helical wire Cover: Nitrile blend

Operating Temperature:

-29°C to +82°C $(-20^{\circ}F \text{ to } +180^{\circ}F)$

Application:

• For transfer of petroleum products

Markets:

- Petroleum industry
- Oil exploration
- Tank trucks
- Waste hauling
- Batch plants
- Refineries

Type of Couplings:

- Male NPT
- Cam locks

#				Ţ <u>(</u>	<u> </u>	10		Max			rst	Minii			€	_	<u> </u>	-	→
Parti		ft	DN	Hose		Hose		Pres		Pres		Bend F		Vacu kPa			ight lbs/ft	Leng	ft
	mtr			mm	in	mm	in	bar	psi	bar	psi	mm	in		in/Hg			mtr	\vdash
H119324		50	38	38,1	1.50	50,8	2.00	21	300	62	900	152,4	6.00	100	30	1,19	0.80		50
H119324-		100	38	38,1	1.50	50,8	2.00	21	300	62	900	152,4	6.00	100	30	1,19	0.80		100
H119324-		120	38	38,1	1.50	50,8	2.00	21	300	62	900	152,4	6.00	100	30	1,19	0.80		120
H119332		50	51	50,8	2.00	63,5	2.50	21	300	62	900	203,2	8.00	100	30	1,64	1.10		50
H119332-		100	51	50,8	2.00	63,5	2.50	21	300	62	900	203,2	8.00	100	30	1,64	1.10		100
H119332-		120	51	50,8	2.00	63,5	2.50	21	300	62	900	203,2	8.00	100	30	1,64	1.10		120
H119340-		100	60	63,5	2.50	76,2	3.00	21	300	62	900	254,0	10.00	100	30	1,99	1.34		100
H119340-		120	60	63,5	2.50	76,2	3.00	21	300	62	900	254,0	10.00	100	30	1,99	1.34		120
H119348		50	80	76,2	3.00	88,9	3.50	17	250	52	750	304,8	12.00	100	30	2,98	2.00		50
H119348-		100	80	76,2	3.00	88,9	3.50	17	250	52	750	304,8	12.00	100	30	2,98	2.00		100
H119348-		120	80	76,2	3.00	88,9	3.50	17	250	52	750	304,8	12.00	100	30	2,98	2.00		120
H119364		50	102	101,6	4.00	114,3	4.50	14	200	41	600	406,4	16.00	100	30	4,05	2.72		50
H119364-		100	102	101,6	4.00	114,3	4.50	14	200	41	600	406,4	16.00	100	30	4,05	2.72		100
H119364-		120	102	101,6	4.00	114,3	4.50	14	200	41	600	406,4	16.00	100	30	4,05	2.72		120

Suction & Discharge

Refer to warnings and safety lack M information on pages 0-1 - 0-16.

Use of damaged hose or improper use may result in bodily injury or property damage. Please consult Eaton catalog or Technical Support for proper application.

EHP522

Heavy Duty Petroleum/Oil Suction & Discharge



Construction:

Tube: NBR blend

Reinforcement: High-tensile synthetic textile with helical wire and anti-static copper wire

Cover: NBR blend (RMA Class A)

Operating Temperature:

-35°C to +70°C $(-31^{\circ}F \text{ to } +158^{\circ}F)$

Application:

• For high-pressure petroleum suction and discharge

For use with petroleum products with aromatic content up to 50%

Markets:

- Tank truck
- Paper/pulp industry
- Oil exploration
- Ship building
- Batch plants

Type of Couplings:

- Cam and groove
- Combination nipple

#				<u> </u>	Ō.			Max) Oper	∭ Bu	rst	Mini	mum)	€		1 2	 	→
Part I	No.			Hose	I.D.	Hose	O.D.	Pres	sure	Pres	sure	Bend I	Radius	Vacu	ıum	We	ight	Leng	gth
	mtr	ft	DN	mm	in	mm	in	bar	psi	bar	psi	mm	in	kPa	in/Hg	kg/m	lbs/ft	mtr	ft
EHP522-16-	MXX	100	25	25,4	1.00	36,8	1.45	20,7	300	62	900	85	3.35	85	25	0,79	0.53	40-61	100
EHP522-20-	MXX	100	31	31,8	1.25	44,0	1.73	20,7	300	62	900	100	3.94	85	25	1,04	0.70	40-61	100
EHP522-24-	MXX	100	38	38,1	1.50	52,2	2.06	20,7	300	62	900	125	4.98	85	25	1,53	1.03	40-61	100
EHP522-28-	MXX	100	45	44,5	1.75	59,3	2.33	20,7	300	62	900	175	6.89	85	25	1,78	1.20	40-61	100
EHP522-32-	MXX	100	51	50,8	2.00	66,8	2.63	20,7	300	62	900	200	7.87	85	25	2,25	1.51	40-61	100
EHP522-40-	MXX	100	60	63,5	2.50	79,9	3.15	20,7	300	62	900	250	9.84	85	25	2,82	1.90	40-61	100
EHP522-48-	MXX	100	80	76,2	3.00	92,0	3.62	20,7	300	62	900	300	11.81	85	25	3,25	2.19	40-61	100
EHP522-56-	MXX	100	90	90,0	3.50	109,2	4.30	20,7	300	62	900	340	13.39	85	25	4,53	3.04	40-61	100
EHP522-64-	MXX	100	102	101,6	4.00	120,0	4.72	20,7	300	62	900	440	17.32	85	25	4,88	3.28	40-61	100
EHP522-80-	MXX	100	130	127,0	5.00	149,8	5.90	20,7	300	62	900	580	22.83	80	24	7,32	4.92	40-61	100
EHP522-96-	MXX	100	150	152,4	6.00	177,2	6.98	20,7	300	62	900	700	27.56	80	24	9,92	6.66	40-61	100

Suction & Discharge

Refer to warnings and safety information on pages 0-1 – 0-16.

Use of damaged hose or improper use may result in bodily injury or property damage. Please consult Eaton catalog or Technical Support for proper application.

H0327

JAGUAR™ Heavy Duty Petroleum Suction & Discharge



Construction:

Tube: Vinyl nitrile

Reinforcement: 2-ply fiber with helical wire

Cover: Vinyl nitrile

Operating Temperature:

-40°C to +82°C $(-40^{\circ}F \text{ to } +180^{\circ}F)$

Application:

• For suction and discharge of petroleum products

Markets:

- Petroleum industry
- Paper/pulp industry
- Oil and gas exploration
- Ship building
- Tank trucks
- Waste hauling

Type of Couplings:

- Cam and groove
- Combination nipple

#				<u></u>	Ö	Ţ			3	W		•	7)∈	4	1		$\rightarrow \mid$
Part N	lo.			Hose	I.D.	Hose	O.D.	Max Press			irst ssure	Mini Bend I	mum Radius	Vacı	ıum	We	ight	Len	gth
	mtr	ft	DN	mm	in	mm	in	bar	psi	bar	psi	mm	in	kPa	in/Hg	kg/m	lbs/ft	mtr	ft
H032732-		100	51	50,8	2.00	65,1	2.56	17,2	250	70	1000	127,0	5.00	94,8	28	1,24	0.83		100
H032740-		100	60	63,5	2.50	77,0	3.03	17,2	250	70	1000	190,5	7.50	94,8	28	1,59	1.07		100
H032748-		100	80	76,2	3.00	90,5	3.56	17,2	250	70	1000	203,2	8.00	94,8	28	1,98	1.33		100
H032764-		100	102	101,6	4.00	115,9	4.56	17,2	250	70	1000	317,5	12.50	94,8	28	2,90	1.95		100
H032796-		100	150	152,4	6.00	184,2	7.24	17,2	250	70	1000	762,0	30.00	80,0	24	7,16	4.81		100

Suction & Discharge

Refer to warnings and safety information on pages 0-1 – 0-16.

Use of damaged hose or improper use may result in bodily injury or property damage. Please consult Eaton catalog or Technical Support for proper application.

EHP502

High Pressure Petroleum/Oil Suction & Discharge



Construction:

Tube: NBR blend

Reinforcement: High-tensile synthetic textile helical wire and anti-static copper wire

Cover: NBR blend

Operating Temperature:

-35°C to +70°C (-31°F to +158°F)

Application:

• For suction and discharge of petroleum products

For use with petroleum products with aromatic content up to 50%

Markets:

- Petroleum industry
- Paper/pulp industry
- Oil and gas exploration
- Ship building
- Tank trucks
- Waste hauling

Type of Couplings:

- Cam and groove
- Combination nipple

#				<u> </u>	<u> </u>)	Max	Oper	Bu	rst	Minii	num)	\in	Æ	P	├	→
Part N	Vo.			Hose	I.D.	Hose	O.D.	Pres	sure	Pres	sure	Bend I	Radius	Vacu	ıum	We	ight	Leng	gth
	mtr	ft	DN	mm	in	mm	in	bar	psi	bar	psi	mm	in	kPa	in/Hg	kg/m	lbs/ft	mtr	ft
EHP502-16-	MXX	100	25	25,4	1.00	37,0	1.38	17,2	250	52	750	110	4.33	94,8	28	0,80	0.39	40-61	100
EHP502-20-	MXX	100	31	31,8	1.25	44,0	1.73	17,2	250	52	750	145	5.71	94,8	28	1,04	0.58	40-61	100
EHP502-24-	MXX	100	38	38,1	1.50	51,0	2.00	17,2	250	52	750	180	7.09	94,8	28	1,37	0.92	40-61	100
EHP502-28-	MXX	100	45	44,5	1.75	58,0	2.28	17,2	250	52	750	220	8.66	94,8	28	1,62	1.09	40-61	100
EHP502-32-	MXX	100	51	50,8	2.00	65,0	2.56	17,2	250	52	750	265	10.43	94,8	28	1,89	1.27	40-61	100
EHP502-40-	MXX	100	60	63,5	2.50	79,0	3.11	17,2	250	52	750	330	13.00	94,8	28	2,48	1.67	40-61	100
EHP502-48-	MXX	100	80	76,2	3.00	92,0	3.62	17,2	250	52	750	400	15.75	94,8	28	3,26	2.19	40-61	100
EHP502-56-	MXX	100	90	90,0	3.50	107,0	4.21	17,2	250	52	750	475	18.70	94,8	28	4,03	2.71	40-61	100
EHP502-64-	MXX	100	102	101,6	4.00	118,0	4.65	17,2	250	52	750	535	21.06	94,8	28	4,31	2.90	40-61	100
EHP502-80-	MXX	100	130	127,0	5.00	148,0	5.83	17,2	250	52	750	685	27.00	80,0	24	7,01	4.71	40-61	100
EHP502-96-	MXX	100	150	152,4	6.00	175,5	6.91	17,2	250	52	750	840	33.02	80,0	24	9,63	6.47	40-61	100

Suction & Discharge

Refer to warnings and safety \triangle information on pages 0-1 – 0-16.

Use of damaged hose or improper use may result in bodily injury or property damage. Please consult Eaton catalog or Technical Support for proper application.

EHP521

PUMA™ Cold Temperature Suction & Discharge



Construction:

Tube: NBR

Reinforcement: High-tensile synthetic textile with dual helical wires and anti-static copper wire

Cover: Flat corrugated

NBR blend

Operating Temperature:

-55°C to +80°C (-67°F to +176°F)

Application:

• For suction & discharge of petroleum products

Markets:

- Petroleum industry
- Paper/pulp industry
- Oil and gas exploration
- Ship building
- Tank trucks

Type of Couplings:

- Cam and groove
- Combination nipple

#Part N				Hose	() 1.D.	(Hose	O.D.	Max Pres		_ `	rst sure	Mini	mum Radius	Vacı	Jum_		ight	← Leng	
	mtr	ft	DN	mm	in	mm	in	bar	psi	bar	psi	mm	in	kPa	in/Hg	kg/m	lbs/ft	mtr	ft
EHP521-48-	MXX	100	80	76,2	3.00	92,8	3.65	10,5	150	41,0	600	250	9.84	94,8	28	2,85	1.92	40-61	100
EHP521-64-	MXX	100	102	101,6	4.00	118,4	4.66	10,5	150	41,0	600	350	13.78	94,8	28	4,04	2.71	40-61	100

Suction & Discharge

Refer to warnings and safety lack M information on pages 0-1 - 0-16.

Use of damaged hose or improper use may result in bodily injury or property damage. Please consult Eaton catalog or Technical Support for proper application.

EHP519

PUMA™ Flat Corrugated Suction & Discharge



Construction:

Tube: NBR blend

Reinforcement: High-tensile synthetic textile dual steel helical wires and dual anti-static copper wire

Cover: Flat corrugated

NBR blend

Operating Temperature:

-40°C to +82°C $(-40^{\circ}F \text{ to } +180^{\circ}F)$

Application:

• For suction and discharge of petroleum

Markets:

- · Petroleum industry
- Paper/pulp industry
- Oil and gas exploration
- Ship building
- Tank trucks
- Waste hauling
- Well service

Type of Couplings:

- Cam and groove
- Combination nipple

#					Ď,)	Max		Βι	S)	Mini	mum)	-	Ā		 	
Part I	No.			Hose	I.D.	Hose	O.D.	Pres	sure	Pres	sure	Bend	Radius	Vacu		We	_	Len	gth
	mtr	ft	DN	mm	in	mm	in	bar	psi	bar	psi	mm	in	kPa	in/Hg	kg/m	lbs/ft	mtr	ft
EHP519-12-	MXX	100	19	19,1	0.75	28,4	1.12	10,5	150	41	600	55	2.17	94,8	28	0,47	0.31	40-61	100
EHP519-16-	MXX	100	25	25,4	1.00	35,2	1.39	10,5	150	41	600	75	2.95	94,8	28	0,62	0.41	40-61	100
EHP519-20-	MXX	100	31	31,8	1.25	43,2	1.70	10,5	150	41	600	90	3.54	94,8	28	0,94	0.63	40-61	100
EHP519-24-	MXX	100	38	38,1	1.50	49,2	1.94	10,5	150	41	600	115	4.53	94,8	28	1.10	0.74	40-61	100
EHP519-32-	MXX	100	51	50,8	2.00	62,8	2.47	10,5	150	41	600	145	5.71	94,8	28	1.51	1.02	40-61	100
EHP519-40-	MXX	100	60	63,5	2.50	78,3	3.08	10,5	150	41	600	195	7.68	94,8	28	2.35	1.58	40-61	100
EHP519-48-	MXX	100	80	76,2	3.00	91,4	3.60	10,5	150	41	600	240	9.45	94,8	28	2.87	1.93	40-61	100
EHP519-64-	MXX	100	102	101,6	4.00	116,8	4.60	10,5	150	41	600	340	13.39	94,8	28	4.05	2.72	40-61	100
EHP519-96-	MXX	100	150	152,4	6.00	174,0	6.85	10,5	150	41	600	650	25.59	94,8	28	9.54	6.41	40-61	100
EHP519-128-	MXX	20	200	203,2	8.00	226,6	8.92	10,5	150	41	600	900	35.43	80,0	24	13.00	8.74	20-40	20,25

Suction & Discharge

Refer to warnings and safety information on pages 0-1 – 0-16.

Use of damaged hose or improper use may result in bodily injury or property damage. Please consult Eaton catalog or Technical Support for proper application.

H0363

PUMA™ Suction & Discharge



Construction:

Tube: Vinyl nitrile blend Reinforcement: 2- or 4-ply fiber with dual helical wires and anti-static copper wire Cover: Vinyl nitrile blend

Operating Temperature:

-40°C to +82°C $(-40^{\circ}F \text{ to } + 180^{\circ}F)$

Application:

• For suction and discharge of petroleum products

Markets:

- Tank truck
- Paper/pulp industry
- Oil and gas exploration
- Ship building
- Batch plants

Type of Couplings:

- Cam and groove
- Combination nipple

#				1	Ç)		<u></u>			ſi		€	\in	43	À	 	\rightarrow
Part N	lo.			Hose	I.D.	Hose	O.D.	Max Pres			rst sure		mum Radius	Vacu	ıum	We	ight	Ler	ngth
	mtr	ft	DN	mm	in	mm	in	bar	psi	bar	psi	mm	in	kPa	in/Hg	kg/m	lbs/ft	mtr	ft
H036312BK-		100	19	19,1	0.75	28,8	1.13	10,5	150	42	600	110	4.33	94,8	28	0,59	0.40		100
H036316BK-		100	25	25,4	1.00	38,0	1.50	10,5	150	42	600	152	5.98	94,8	28	0,91	0.61		100
H036320BK-		100	31	31,8	1.25	45,0	1.77	10,5	150	42	600	190	7,48	94,8	28	1,09	0.73		100
H036324BK-		100	38	38,1	1.50	52,5	2.07	10,5	150	42	600	200	7.87	94,8	28	1,44	0.97		100
H036332BK-		100	51	50,8	2.00	65,0	2.56	10,5	150	42	600	255	10.04	94,8	28	2,01	1.35		100
H036340BK-		100	60	63,5	2.50	77,0	3.03	10,5	150	42	600	315	12.40	94,8	28	2,30	1.55		100
H036348BK-		100	80	76,2	3.00	90,5	3.56	10,5	150	42	600	380	14.96	94,8	28	2,93	1.97		100
H036364BK-		100	102	101,6	4.00	116,3	4.58	10,5	150	42	600	510	20.08	94,8	28	3,78	2.54		100
H036396BK-		20	150	152,4	6.00	174,0	6.85	10,5	150	42	600	780	30.71	94,8	28	8,45	5.68		20
H036396BK-		25	150	152,4	6.00	174,0	6.85	10,5	150	42	600	780	90.71	94,8	28	8,45	5.68		25
H03638ABK-		20	200	203,2	8.00	226,8	8.93	10,5	150	42	600	1100	43.31	80,0	24	13,19	8.86		20
H03638ABK-		25	200	203,2	8.00	226,8	8.93	10,5	150	42	600	1100	43.31	80,0	24	13,19	8.86		25

^{***50} ft. lengths available on select items

Suction & Discharge

Refer to warnings and safety lack M information on pages 0-1 - 0-16.

Use of damaged hose or improper use may result in bodily injury or property damage. Please consult Eaton catalog or Technical Support for proper application.

H0369

BOBCAT™ Corrugated Light Duty



Construction:

Tube: Vinyl nitrile

Reinforcement: 2-ply fiber with dual helical wires Cover: Corrugated vinyl

nitrile blend

Operating Temperature:

-40°C to +82°C $(-40^{\circ}F \text{ to } +180^{\circ}F)$

Application:

- For transfer and blending of petroleum products
- Transfer of crude oil, salt water, slurries and non-potable water

Markets:

- Petroleum industry
- Oil and gas exploration
- Tank trucks
- Waste hauling
- Batch plants
- Gasoline drop

Type of Couplings:

- Cam and groove
- Combination nipple

#				10	Q		\bigcirc	(9		C	ſ	7		A	 	\rightarrow
Part No	o.			Hose	e I.D.	Hose	O.D.	Max Pres		Bu Pres		Minii Bend I	mum Radius	Wei	ght	Len	igth
	mtr	ft	DN	mm	in	mm	in	bar	psi	bar	psi	mm	in	kg/m	lbs/ft	mtr	ft
H036932RD-		50	51	50,8	2.00	63,5	2.50	10,5	150	42,0	600	76,2	3.00	1,18	0.79		50
H036932RD-		100	51	50,8	2.00	63,5	2.50	10,5	150	42,0	600	76,2	3.00	1,18	0.79		100
H036948RD-		100	80	76,2	3.00	88,9	3.50	10,5	150	42,0	600	127,0	5.00	1,86	1.25		100
H036964RD-		50	102	101,6	4.00	114,3	4.50	7,0	100	28,0	400	177,8	7.00	2,38	1.60		50
H036964RD-		100	102	101,6	4.00	114,3	4.50	7,0	100	28,0	400	177,8	7.00	2,38	1.60		100

Suction & Discharge

Refer to warnings and safety information on pages 0-1 – 0-16.

Use of damaged hose or improper use may result in bodily injury or property damage. Please consult Eaton catalog or Technical Support for proper application.

EHP503

Flat Corrugated Tank Truck



Construction:

Tube: NBR blend

Reinforcement: High-tensile synthetic textile with a single steel helical wire and anti-static copper wire

Cover: Flat corrugated

NBR blend

Operating Temperature:

-35°C to +70°C $(-31^{\circ}F \text{ to } +158^{\circ}F)$

Application:

• For suction and discharge of petroleum products

Markets:

- Petroleum industry
- Paper/pulp industry
- Oil and gas exploration
- Ship building
- Tank trucks
- Waste hauling

Type of Couplings:

- Cam and groove
- Combination nipple

#				1C));			Max)	₩ Bı) Irst		mum	Э	\in	Ā	<u> </u>	-	+
Part No	0.			Hose	I.D.	Hose	O.D.	Pres		Pres	sure	Bend	Radius	Vacu	ıum	Wei	ght	Leng	jth
	mtr	ft	DN	mm	in	mm	in	bar	psi	bar	psi	mm	in	kPa	in/Hg	kg/m	lbs/ft	mtr	ft
EHP503-12BK-	MXX	100	19	19,1	0.75	29,0	1.14	10,5	150	31	450	65	2.17	94,8	28	0,46	0.31	40-61	100
EHP503-16BK-	MXX	100	25	25,4	1.00	36,0	1.42	10,5	150	31	450	85	3.35	94,8	28	0,61	0.41	40-61	100
EHP503-20BK-	MXX	100	31	31,8	1.25	43,0	1.69	10,5	150	31	450	110	4.33	94,8	28	0,85	0.57	40-61	100
EHP503-24BK-	MXX	100	38	38,1	1.50	49,0	1.93	10,5	150	31	450	130	5.12	94,8	28	0,99	0.67	40-61	100
EHP503-32BK-	MXX	100	51	50,8	2.00	63,0	2.48	10,5	150	31	450	175	6.89	94,8	28	1,50	1.01	40-61	100
EHP503-40BK-	MXX	100	60	63,5	2.50	77,0	3.03	10,5	150	31	450	210	8.27	94,8	28	2,10	1.41	40-61	100
EHP503-48BK-	MXX	100	80	76,2	3.00	90,0	3.54	10,5	150	31	450	250	9.84	94,8	28	2,60	1.75	40-61	100
EHP503-64BK-	MXX	100	102	101,6	4.00	117,0	4.61	10,5	150	31	450	360	14.17	94,8	28	3,82	2.57	40-61	100
EHP503-80BK-	MXX	100	130	127,0	5.00	145,0	5.71	10,5	150	31	450	480	18.90	80,0	24	6,19	4.16	40-61	100
EHP503-96BK-	MXX	100	150	152,4	6.00	172,0	6.77	10,5	150	31	450	600	23.62	80,0	24	8,62	5.79	40-61	100
EHP503-128BK-	MXX	20	200	203,2	8.00	225,0	8.86	10,5	150	31	450	900	35.43	80,0	24	12,43	8.35	20	20

^{*}Product available in red also use RD as a color indicator when ordering

Suction & Discharge

Refer to warnings and safety information on pages 0-1 – 0-16.

Use of damaged hose or improper use may result in bodily injury or property damage. Please consult Eaton catalog or Technical Support for proper application.

EHP500

Petroleum/Oil Suction & Discharge



Construction:

Tube: NBR blend

Reinforcement: High-tensile synthetic textile with a single steel helical wire and anti-static copper wire Cover: NBR blend

Operating Temperature:

-35°C to +70°C (-31°F to +158°F)

Application:

• For suction and discharge of petroleum products

For use with petroleum products with aromatic content up to 50%

Markets:

- Petroleum industry
- Paper/pulp industry
- Oil and gas exploration
- Ship building
- Tank trucks
- Waste hauling
- Batch plants

Type of Couplings:

- Cam and groove
- Combination nipple

#				1(<u>,</u>	10)		<u>)</u>	%		ſ	7)	\in	Ą	À	├	→
Part No				Hose	I.D.	Hose	O.D.	Max Press		_	urst ssure		mum Radius	Vacu	ıum	Wei	ght	Leng	yth
	mtr	ft	DN	mm	in	mm	in	bar	psi	bar	psi	mm	in	kPa	in/Hg	kg/m	lbs/ft	mtr	ft
EHP500-12BK-	MXX	200	19	19,1	0.75	30,0	1.18	10,5	150	31	450	95	3.75	94,8	28	0,59	0.40	40-61	200
EHP500-16BK-	MXX	200	25	25,4	1.00	36,0	1.44	10,5	150	31	450	110	4.33	94,8	28	0,71	0.48	40-61	200
EHP500-20BK-	MXX	200	31	31,8	1.25	43,0	1.69	10,5	150	31	450	140	5.51	94,8	28	0,91	0.61	40-61	200
EHP500-24BK-	MXX	200	38	38,1	1.50	49,0	1.93	10,5	150	31	450	170	6.69	94,8	28	1,17	0.79	40-61	200
EHP500-28BK-	MXX	200	45	44,5	1.78	56,0	2.20	10,5	150	31	450	210	8.27	94,8	28	1,36	0.91	40-61	200
EHP500-32BK-	MXX	200	51	50,8	2.00	63,0	2.48	10,5	150	31	450	250	9.84	94,8	28	1,65	1.11	40-61	200
EHP500-40BK-	MXX	200	60	63,5	2.50	77,0	3.03	10,5	150	31	450	310	12.20	94,8	28	2,13	1.43	40-61	200
EHP500-48BK-	MXX	200	80	76,2	3.00	89,0	3.50	10,5	150	31	450	380	14.96	94,8	28	2,81	1.89	40-61	200
EHP500-56BK-	MXX	200	90	88,9	3.50	105,0	4.13	10,5	150	31	450	450	17.72	94,8	28	3,61	2.43	40-61	200
EHP500-64BK-	MXX	200	102	101,6	4.00	117,0	4.61	10,5	150	31	450	510	20.08	94,8	28	4,06	2.73	40-61	200
EHP500-80BK-	MXX	100	130	127,0	5.00	145,0	5.70	10,5	150	31	450	650	25.59	94,8	28	6,21	4.17	40-61	200
EHP500-96BK-	MXX	100	150	152,4	6.00	170,0	6.69	10,5	150	31	450	750	29.53	94,8	28	7,87	5.29	40-61	200
EHP500-128BK-	MXX	100	200	203,2	8.00	228,0	8.98	10,5	150	31	450	750	29.53	80,0	24	14,42	9.69	40-61	100

Suction & Discharge

Refer to warnings and safety information on pages 0-1 – 0-16.

Use of damaged hose or improper use may result in bodily injury or property damage. Please consult Eaton catalog or Technical Support for proper application.

H0436

Light Duty Petroleum Suction & Discharge



Construction:

Tube: Vinyl nitrile

Reinforcement: 2-ply fiber with dual helical wire Cover: Vinyl nitrile

Operating Temperature:

-40°C to +71°C $(-40^{\circ}F \text{ to } +160^{\circ}F)$

Application:

• For suction and discharge of petroleum products

Markets:

- Petroleum industry
- Paper/pulp industry
- Oil and gas exploration
- Ship building
- Tank trucks
- Waste hauling

Type of Couplings:

- Cam and groove
- Combination nipple

# Part N	lo.			∭ Hose) I.D.	Hose	O.D.	Max (rst sure	Minin Bend R	num	Vacu	Jum_	_	 ight	├- Len	→ gth
	mtr	ft	DN	mm	in	mm	in	bar	psi	bar	psi	mm	in	kPa	in/Hg	kg/m	lbs/ft	mtr	ft
H043624-		100	38	38,1	1.50	50,8	2.00	7,0	100	28	400	127,0	5.00	94,8	28	1,58	1.06		100
H043632-		100	51	50,8	2.00	63,5	2.50	7,0	100	28	400	152,4	6.00	94,8	28	1,90	1.28		100
H043648-		100	80	76,2	3.00	90,5	3.56	7,0	100	28	400	304,8	12.00	94,8	28	2,86	1.92		100
H043664-		100	102	101,6	4.00	115,9	4.56	7,0	100	28	400	355,6	14.00	94,8	28	3,97	2.67		100

Discharge

Refer to warnings and safety information on pages 0-1 – 0-16.

Use of damaged hose or improper use may result in bodily injury or property damage. Please consult Eaton catalog or Technical Support for proper application.

EHP504

High Pressure Petroleum Discharge



Construction:

Tube: NBR blend

Reinforcement: High-tensile synthetic textile and anti-static copper wire Cover: NBR blend

Operating Temperature:

-35°C to +70°C (-31°F to +158°F)

Application:

• For discharge of petroleum products

For use with petroleum products with aromatic content up to 50%

Markets:

- Petroleum industry
- Paper/pulp industry
- Oil and gas exploration
- Ship building
- Tank trucks
- Waste hauling

Type of Couplings:

- Cam and groove
- Combination nipple

#			IO		10	\supset	\bigcirc						 →		
Part N	Part No.		Hose I.D.		Hose O.D.		Max Oper Pressure		Burst Pressure		Weight		Length		
	mtr	ft	DN	mm	in	mm	in	bar	psi	bar	psi	kg/m	lbs/ft	mtr	ft
EHP504-16-	MXX	100	25	25,4	1.00	36	1.42	17,2	250	52,0	750	0,65	0.44	40-61	100
EHP504-20-	MXX	100	31	32,0	1.25	43	1.69	17,2	250	52,0	750	0,86	0.58	40-61	100
EHP504-24-	MXX	100	38	38,0	1.50	49	1.93	17,2	250	52,0	750	0,97	0.65	40-61	100
EHP504-28-	MXX	100	45	44,5	1.75	56	2.20	17,2	250	52,0	750	1,23	0.83	40-61	100
EHP504-32-	MXX	100	51	50,8	2.00	63	2.48	17,2	250	52,0	750	1,39	0.93	40-61	100
EHP504-40-	MXX	100	60	63,5	2.50	76	2.99	17,2	250	52,0	750	1,79	1.20	40-61	100
EHP504-48-	MXX	100	80	76,2	3.00	90	3.54	17,2	250	52,0	750	2,33	1.57	40-61	100
EHP504-56-	MXX	100	90	90,0	3.50	105	4.13	17,2	250	52,0	750	2,96	1.99	40-61	100
EHP504-64-	MXX	100	102	101,6	4.00	117	4.61	17,2	250	52,0	750	3,35	2.25	40-61	100
EHP504-80-	MXX	100	130	127,0	5.00	144	5.67	17,2	250	52,0	750	4,55	3.06	40-61	100
EHP504-96-	MXX	100	150	152,4	6.00	171	6.73	17,2	250	52,0	750	5,96	4.01	40-61	100

Discharge

Refer to warnings and safety information on pages 0-1 – 0-16.

Use of damaged hose or improper use may result in bodily injury or property damage. Please consult Eaton catalog or Technical Support for proper application.

EHP501

Petroleum/Oil Discharge*



Construction:

Tube: NBR blend

Reinforcement: High-tensile synthetic textile and dual anti-static copper wire

Cover: NBR blend

Operating Temperature:

-30°C to +70°C $(-22^{\circ}F \text{ to } +158^{\circ}F)$

Application:

· For discharge of petroleum products

For use with petroleum products with aromatic content up to 50%

Markets:

- Petroleum industry
- Paper/pulp industry
- Oil and gas exploration
- Ship building
- Tank trucks
- Waste hauling

Type of Couplings:

- Cam and groove
- Combination nipple

#			Į(O)				\bigcirc		*		1		├		
Part No.			Hose I.D.			Hose O.D.		Max Oper Pressure		Burst Pressure		Weight		Length	
	mtr	ft	DN	mm	in	mm	in	bar	psi	bar	psi	kg/m	lbs/ft	mtr	ft
EHP501-16-*	MXX	100	25	25,4	1.00	35	1.38	10,5	150	31,0	450	0,57	0.38	40-61	100
EHP501-20-*	MXX	100	31	32,0	1.25	42	1.65	10,5	150	31,0	450	0,72	0.48	40-61	100
EHP501-24-*	MXX	100	38	38,0	1.50	48	1.89	10,5	150	31,0	450	0,86	0.58	40-61	100
EHP501-28-*	MXX	100	45	44,5	1.75	55	2.17	10,5	150	31,0	450	1,06	0.71	40-61	100
EHP501-32-*	MXX	100	51	50,8	2.00	62	2.44	10,5	150	31,0	450	1,28	0.86	40-61	100
EHP501-40-*	MXX	100	60	63,5	2.50	75	2.95	10,5	150	31,0	450	1,63	1.10	40-61	100
EHP501-48-*	MXX	100	80	76,2	3.00	88	3.46	10,5	150	31,0	450	1,98	1.33	40-61	100
EHP501-56-*	MXX	100	90	90,0	3.50	104	4.09	10,5	150	31,0	450	2,72	1.53	40-61	100
EHP501-64-*	MXX	100	102	101,6	4.00	116	4.57	10,5	150	31,0	450	3,19	2.14	40-61	100
EHP501-80-*	MXX	100	130	127,0	5.00	143	5.63	10,5	150	31,0	450	4,46	3.00	40-61	100
EHP501-96-*	MXX	100	150	152,4	6.00	168	6.61	10,5	150	31,0	450	5,25	3.53	40-61	100

^{*} Product is not stocked and only available as an MTO item. Product also available in GY = Gray and RD = Red

Discharge

Refer to warnings and safety lack M information on pages 0-1 - 0-16.

Use of damaged hose or improper use may result in bodily injury or property damage. Please consult Eaton catalog or Technical Support for proper application.

H901

BOSTON BULLDOG™ Fuel Oil



Construction:

Tube: Nitrile rubber (RMA Class A)

Reinforcement: Double fiber

braid

Cover: Vinyl nitrile rubber

Operating Temperature:

-40°C to +82°C $(-40^{\circ}F \text{ to } +180^{\circ}F)$

Application:

• For fuel oil transfer for residential and/or commercial delivery

Markets:

- Tank truck
- Petroleum refining
- Chemical processing
- · Home delivery of fuel

Type of Couplings:

- Reattachable
- Internally expanded permanent attached

#				10				\bigcirc				4₹		 ←→	
Part N	0.			Hose I.D.		Hose O.D.		Max Oper Pressure		Burst Pressure		Weight		Length	
	mtr	ft	DN	mm	in	mm	in	bar	psi	bar	psi	kg/m	lbs/ft	mtr	ft
H90120-		150	31	31,8	1.25	44,5	1.75	17,2	250	70,0	1000	0,93	0.62		150
H90122-		150	35	34,9	1.38	47,6	1.87	17,2	250	70,0	1000	0,99	0.66		150
H90124-		100	38	38,1	1.50	50,8	2.00	17,2	250	70,0	1000	1,11	0.75		100
H90124-		150	38	38,1	1.50	50,8	2.00	17,2	250	70,0	1000	1,11	0.75		150

Fire Fighting	R
H5751 & H5752 Chemical Booster	
Steel Mill	
EHN004 Steel Mill Heavy Duty White Cooling Water Transfer	S
Welding	
EHW505 Welding Rubberized Electrical Protection J-6	
EHW506 Welding Electrical Protection	

Road Construction
H0372 BLACKCAT™ Hot Tar & Asphalt
H0616 BLACKCAT™ Corrugated Hot Tar & Asphalt J-9
H9603 Hot Tar Pumping
Specialized
EH066 Diesel Exhaust Fluid Dispensing J-11
H969 Hydrocarbon Drain
110044 N.



Fire Fighting

H5751 & H5752 Chemical Booster



Application: Pressure booster hose on fire fighting equipment

Tube: Synthetic rubber Reinforcement: 2-textile braid Cover: Synthetic rubber

Temp: -40°C to +82°C, (-40°F to +180°F)

Pressure: 55 bar / 800 psi

Steel Mill

EHN004 Steel Mill Heavy Duty White Cooling Water Transfer



Application: Discharge of cooling water

Tube: EPDM

Reinforcement: High-tensile synthetic textile Cover: EPDM rubber and glass fiber **Temp:** -40°C to +125°C, (-40°F to +257°F)

Pressure: 10,5 bar / 150 psi

Welding


EHW505 Welding Rubberized Electrical Protection



Application: Cable protection in industrial applications

Tube: Rubberized textile fabric Cover: Synthetic rubber Temp: -30°C to +80°C, (-22°F to +176°F)

EHW506 Welding Electrical Protection



Application: Cable protection in industrial applications

Tube: Synthetic fulleno Cover: Synthetic rubber

Temp: -30°C to +80°C, (-22°F to +176°F)

Road Construction

H0372 BLACKCAT™ Hot Tar & Asphalt



Application: Suction & discharge of tar and asphalt

Reinforcement: 2-ply fiberglass with helical wire

Cover: Neoprene

Temp: +177°C Intermittent, (+350°F) up to +400°F

Pressure: 13,8 bar / 200 psi

H0616 BLACKCAT™ Corrugated Hot Tar & Asphalt



Application: Suction & discharge of tar and asphalt Tube: Nitrile

Reinforcement: 2-ply fiberglass with helical wire

Cover: Corrugated neoprene

Temp: +177°C Intermittent (+350°F) up to +400°F **Pressure:** 13,8 bar / 200 psi

H9603 Hot Tar Pumping



Application: Hot tar projects Tube: Nitrile (RMA Class A) Reinforcement: 2-wire braid Cover: Pin-pricked CPE

Temp: +177°C Intermittent, (+350°F) Pressure: 17,2 bar / 250 psi

Specialized

EH066 Diesel Exhaust Fluid Dispensing



Application: Conveying diesel exhaust fluid

Tube: Peroxide cured EPDM

Reinforcement: Fiber braid with stainless steel anti-static wire

Cover: Peroxide cured EPDM

Temp: -40°C to +125°C, (-40°F to +257°F)

Pressure: 21 bar / 300 psi

H969 Hydrocarbon Drain



Application: Hydrocarbon drain service

Tube: Nitrile (RMA Class A) Reinforcement: 2-wire braid

Cover: Pin-pricked chlorinated polyethylene

Temp: +177°C, (+350°F) Pressure: 21 bar / 300 psi

H8811 Nitrogen



Application: Transfer of nitrogen at ambient temperatures

Tube: Nitrile

Reinforcement: 4-spiral fiber Cover: Pin-pricked neoprene Temp: -40°C to 80°C, (-40°F to 180°F)

Pressure: 21 bar / 300 psi

Introduction and Safety Information



Remove the Guesswork from Selecting, Buying and Using Critical Application Hose

 When you're handling easily contaminated or hazardous material, it is critical to select the proper hose. The high visibility branding and color coding of Eaton removes the guesswork for hose selection.

Environmental Resistance

 The tube and cover materials of Eaton industrial hose products are designed to assure maximum hose life at a superior value to the customer. Specialty service Eaton hoses are sophisticated transfer products for demanding jobs. Exceptional aging, weathering and heat resistant properties keep the hose flexible and easy to use.

Permanent Branding for Easy Identification

 The name of the hose and the working pressure are molded into the hose cover can't rub off. This makes hose selection on the job quicker, easier and safer.

The Eaton Reputation for Quality

• Your assurance of dependable performance.

Specialty Hose Safety Information

Important!

WARNING: Testing can be dangerous and should be done only by trained personnel using proper tools and procedures. Failure to follow such procedures might result in serious injury, death, or damage to property.

WARNING: Failure to properly follow the manufacturer's recommended procedures for the care, maintenance, and storage of a particular hose may result in its failure to perform in the manner intended and may result in serious injury, death, or damage to property.

warning: Do not use chemical hose at temperatures or pressures above those recommended by the manufacturer. All operators must be thoroughly trained in the care and use of this hose and must at all times wear protective clothing. A hose or system failure could cause the release of a poisonous, corrosive or flammable material.

warning: Consult with the Coupling Manufacturer to make sure you choose the correct coupling and proper assembly for the application. Such matching of hose and couplings, and assembling of couplings, should be performed only by trained personnel using proper tools and procedures. Failure to follow manufacturer's instructions or failure to use trained personnel may result in serious bodily injury and/or property damage.

WARNING: Never use a hose to transfer material it is not specifically meant to transfer. Doing so could deteriorate the hose and result in leaking, hose bursting, or end blow-offs. This could lead to serious personal injury or death. Always transfer material in a hose that is designed specifically to transfer that material. This information is listed in this catalog.

warning: Consider both working pressure and pressure surges when determining "maximum" pressure. Failure to select a hose that meets both these requirements could lead to end blow-offs, hose leakage, and hose bursting. The result could be serious injury or death. The Eaton industrial hose you choose must meet or exceed the required working pressure, and must have a safety factor to allow for surge pressure.

WARNING: Do not use hose at temperatures that exceed the hose temperature rating. Doing so could deteriorate the hose, leading to leaks, hose bursting, and end blow-offs. This could result in serious personal injury or death.

warning: Selection of the proper hose for the application is essential to the proper operation and safe use of the hose and related equipment. Inadequate attention to selection of hose for the application can result in serious bodily injury or property damage. In order to avoid serious bodily injury or property damage resulting from selection of the wrong hose, you should carefully review the information in this catalog.

Fire Fighting

Refer to warnings and safety information on pages 0-1 – 0-16.

Use of damaged hose or improper use may result in bodily injury or property damage. Please consult Eaton catalog or Technical Support for proper application.

H5751 & H5752 Chemical Booster*



Construction:

Tube: Synthetic rubber **Reinforcement:** 2 textile braid **Cover:** Synthetic rubber

Operating Temperature:

-40°C to +82°C (-40°F to +180°F)

Application:

• For pressure booster hose on fire fighting equipment

Markets:

• Fire fighting

Type of Couplings:

- Spanner hole type
- Barway

#		ĮÕ.				(\bigcirc		<u> </u>			├			
Part No.			Hose I.D.			Hose O.D.		Max Oper Pressure		Burst Pressure		Weight		Length	
H5751	mtr	ft	DN	mm	in	mm	in	bar	psi	bar	psi	kg/m	lbs/ft	mtr	ft
H5751-*		50 or 100	19	19,0	0.75	31,8	1.25	55,0	800	165	2400	0,83	0.56		50, 100
H5751-*		150 or 200	19	19,0	0.75	31,8	1.25	55,0	800	165	2400	0,83	0.56		150, 200
H5752															
H5752-*		50 or 100	25	25,4	1.00	40,5	1.59	55,0	800	165	2400	1,20	0.81		50, 100
H5752-*		150 or 200	25	25,4	1.00	40,5	1.59	55,0	800	165	2400	1,20	0.81		150, 200

^{*} Product is not stocked and only available as an MTO item.

Steel Mill

lack A Refer to warnings and safety information on pages 0-1 - 0-16.

Use of damaged hose or improper use may result in bodily injury or property damage. Please consult Eaton catalog or Technical Support for proper application.

EHN004

Steel Mill Heavy Duty White Cooling Water Transfer*

(Outside Temperature up to 600°C)



Construction:

Tube: EPDM

Reinforcement: High-tensile

synthetic textile

Cover: EPDM rubber and

glass fiber

Operating Temperature:

-40°C to +125°C (-40°F to +257°F)

Application:

For discharge of cooling water

Markets:

- Steel mill
- Foundries

Type of Couplings:

Contact coupling manufacturer for coupling selection and installation

#			IO		IC)	\bigcirc		10				 ←→		
Part	No.		Hose I.D.		Hose O.D.		Max Oper Pressure		Burst Pressure		Weight		Length		
	mtr	ft	DN	mm	in	mm	in	bar	psi	bar	psi	kg/m	lbs/ft	mtr	ft
EHN004-08-*	MXX	100	12	12,7	0.50	22	0.87	10,5	150	31,0	450	0,34	0.23	40-61	100
EHN004-10-*	MXX	100	16	15,9	0.62	26	1.02	10,5	150	31,0	450	0,44	0.30	40-61	100
EHN004-12-*	MXX	100	19	19,0	0.75	30	1.18	10,5	150	31,0	450	0,57	0.38	40-61	100
EHN004-16-*	MXX	100	25	25,4	1.00	37	1.46	10,5	150	31,0	450	0,74	0.50	40-61	100
EHN004-20-*	MXX	100	31	31,8	1.25	45	1.77	10,5	150	31,0	450	0,99	0.67	40-61	100
EHN004-24-*	MXX	100	38	38,1	1.50	52	2.05	10,5	150	31,0	450	1,24	0.83	40-61	100
EHN004-28-*	MXX	100	45	44,5	1.75	59	2.32	10,5	150	31,0	450	1,49	1.00	40-61	100
EHN004-32-*	MXX	100	51	50,8	2.00	65	2.56	10,5	150	31,0	450	1,64	1.10	40-61	100
EHN004-40-*	MXX	100	60	63,5	2.50	79	3.11	10,5	150	31,0	450	2,15	1.45	40-61	100
EHN004-48-*	MXX	100	80	76,2	3.00	94	3.70	10,5	150	31,0	450	3,02	2.03	40-61	100
EHN004-64-*	MXX	100	102	101,6	4.00	120	4.72	10,5	150	31,0	450	3,96	2.66	40-61	100

Resistance $\leq 1 \times 10^9 \Omega/m$

^{*} Product is not stocked and only available as an MTO item.

Specialty Welding

Refer to warnings and safety \blacksquare information on pages 0-1 – 0-16.

Use of damaged hose or improper use may result in bodily injury or property damage. Please consult Eaton catalog or Technical Support for proper application.

EHW505

Welding Rubberized Electrical Protection*



Construction:

Tube: Rubberized textile fabric Cover: Synthetic rubber

Operating Temperature:

-30°C to +80°C $(-22^{\circ}F \text{ to } +176^{\circ}F)$

Application:

• For cable protection in industrial applications

Markets:

- In-plant service
- Welding

Type of Couplings:

Contact coupling manufacturer for coupling selection and installation

#				<u> </u>	Ō:	[)		<u></u>	Ñ	D		7	1		 	
Part No	o .			Hose	ose I.D. Hose O.D.			Max Oper Pressure		Burst Pressure		mum Radius	Wei	ight	Length		
	mtr	ft	DN	mm	in	mm	in	bar	psi	bar	psi	mm	in	kg/m	lbs/ft	mtr	ft
EHW505-10-*	M61	100	16	15,9	0.62	19,0	0.75	-, -,						0,10	0.07	M61	100
EHW505-12-*	M61	100	19	19,0	0.75	22,0	0.87							0,11	0.07	M61	100
EHW505-M20-*	M61	100	20	20,0	0.79	23,0	0.91							0,10	0.07	M61	100
EHW505-14-*	M61	100	22	22,2	0.88	25,0	0.98							0,11	0.07	M61	100
EHW505-16-*	M61	100	25	25,4	1.00	27,4	1.08							0,12	0.08	M61	100
EHW505-18-*	M61	100	28	28,6	1.12	31,0	1.22							0,13	0.09	M61	100
EHW505-19-*	M61	100	30	30,0	1.18	33,0	1.30							0,14	0.09	M61	100
EHW505-20-*	M61	100	31	31,8	1.25	35,0	1.38							0,16	0.11	M61	100
EHW505-22-*	M61	100	35	35,0	1.38	38,0	1.50							0,18	0.12	M61	100
EHW505-24-*	M61	100	38	38,1	1.50	41,0	1.61							0,19	0.13	M61	100
EHW505-25-*	M61	100	40	40,0	1.57	43,0	1.69							0,20	0.13	M61	100
EHW505-26-*	M61	100	42	42,0	1.65	45,0	1.77							0,22	0.15	M61	100
EHW505-28-*	M61	100	45	44,5	1.75	48,0	1.89							0,24	0.16	M61	100
EHW505-32-*	M61	100	51	50,8	2.00	54,0	2.13							0,25	0.17	M61	100
EHW505-M54-*	M61	100	54	54,0	2.13	57,0	2.24							0,27	0.18	M61	100
EHW505-M55-*	M61	100	55	55,0	2.17	58,0	2.28							0,28	0.19	M61	100
EHW505-36-*	M61	100	57	57,0	2.24	60,0	2.36							0,32	0.22	M61	100

^{*} Product is not stocked and only available as an MTO item.

Welding

lack A Refer to warnings and safety information on pages 0-1 - 0-16.

Use of damaged hose or improper use may result in bodily injury or property damage. Please consult Eaton catalog or Technical Support for proper application.

EHW506

Welding Electrical Protection*



Construction:

Tube: Synthetic fulleno **Cover:** Synthetic rubber

Operating Temperature:

-30°C to +80°C (-22°F to +176°F)

Application:

• For cable protection in industrial applications

Markets:

- In-plant service
- Welding

Type of Couplings:

Contact coupling manufacturer for coupling selection and installation

#				10	Ō)	10	$\overline{\bigcirc}$		<u></u>		<u> </u>	ſ	7	A,	<u> </u>	 	→
Part No	o .			Hose	ı.D.	Hose	O.D.	Max Pres	Oper sure		ırst ssure		mum Radius	Wei	ight	Leng	gth
	mtr	ft	DN	mm	in	mm	in	bar	psi	bar	psi	mm	in	kg/m	lbs/ft	mtr	ft
EHW506-M14-*	M61	100	14	14,0	0.55	16,0	0.63							0,06	0.04	M61	100
EHW506-M18-*	M61	100	18	18,0	0.71	20,0	0.79							0,08	0.05	M61	100
EHW506-M20-*	M61	100	20	20,0	0.79	22,0	0.87							0,09	0.06	M61	100
EHW506-14-*	M61	100	22	22,2	0.88	24,0	0.94							0,09	0.06	M61	100
EHW506-M24-*	M61	100	24	24,0	0.94	26,0	1.02							0,10	0.07	M61	100
EHW506-16-*	M61	100	25	25,4	1.00	27,4	1.08							0,11	0.07	M61	100
EHW506-18-*	M61	100	28	28,6	1.12	30,0	1.18							0,12	0.08	M61	100
EHW506-20-*	M61	100	31	31,8	1.25	34,0	1.34							0,14	0.09	M61	100
EHW506-22-*	M61	100	35	35,0	1.38	37,0	1.46							0,15	0.10	M61	100
EHW506-25-*	M61	100	40	40,0	1.57	42,0	1.65							0,17	0.11	M61	100
EHW506-28-*	M61	100	45	44,5	1.75	46,5	1.83							0,24	0.16	M61	100
EHW506-30-*	M61	100	48	48,0	1.89	50,0	1.97							0,20	0.13	M61	100

^{*} Product is not stocked and only available as an MTO item.

Road Construction

Refer to warnings and safety information on pages 0-1 – 0-16.

Use of damaged hose or improper use may result in bodily injury or property damage. Please consult Eaton catalog or Technical Support for proper application.

H0372

BLACKCAT™ Hot Tar & Asphalt



Construction:

Tube: Nitrile

Reinforcement: 2-ply fiberglass with helical wire

Cover: Neoprene

Operating Temperature:

+177°C Intermittent (+350°F)

Handle intermittent temperature of hot tar and asphalt up to +400°F

Application:

• For suction & discharge of tar and asphalt

Markets:

- Road construction
- Roof construction

Type of Couplings:

- Cam and groove
- Combination nipple

Contact coupling manufacturer for attachment procedure and other coupling recommendations

Part N	# lo.			Hose	O a I.D.	[C Hose	O.D.	Max Pres		Bu Pres	rst	Minin Bend I	mum	_	uum	∆ _ Wei	ight	← Leng	→ gth
	mtr	ft	DN	mm	in	mm	in	bar	psi	bar	psi	mm	in	kPa	in/Hg	kg/m	lbs/ft	mtr	ft
H037232-**		100	51	50,8	2.00	74,6	2.94	13,8	200	55,0	800	177,8	7.00	94,8	28	3,48	2.34		100
H037240-		100	60	63,5	2.50	87,3	3.44	13,8	200	55,0	800	254,0	10.00	94,8	28	4,24	2.85		100
H037248-**		100	80	76,2	3.00	97,6	3.84	13,8	200	55,0	800	254,0	10.00	94,8	28	4,95	3.33		100
H037264-		100	102	101,6	4.00	126,2	4.97	13,8	200	55,0	800	304,8	12.00	94,8	28	6,74	4.53		100

Product available in 50 ft. lengths. ** Product available in 150 ft. lengths.

Road Construction

lack A Refer to warnings and safety information on pages 0-1 - 0-16.

Use of damaged hose or improper use may result in bodily injury or property damage. Please consult Eaton catalog or Technical Support for proper application.

H0616

BLACKCAT™ Corrugated Hot Tar & Asphalt



Construction:

Tube: Nitrile

Reinforcement: 2-ply fiberglass with helical wire **Cover:** Corrugated neoprene

Operating Temperature:

+177°C Intermittent (+350°F)

Handle intermittent temperature of hot tar and asphalt up to +400°F

Application:

• For suction & discharge of tar and asphalt

Markets:

- Road construction
- Roof construction

Type of Couplings:

- Cam and groove
- Combination nipple

# Part N	lo.			<u></u> ↓(D. I.D.	Hose	O.D.	Max Pres			irst ssure	Minii Bend I	num Radius	Vaci)(∆ o	ight	← Len	→ ngth
	mtr	ft	DN	mm	in	mm	in	bar	psi	bar	psi	mm	in	kPa	in/Hg	kg/m	lbs/ft	mtr	ft
H061632-		50	51	50,8	2.00	76,2	3.00	13,8	200	55	800	127,0	5.00	94,8	28	3,48	2.34		50
H061632-		100	51	50,8	2.00	76,2	3.00	13,8	200	55	800	127,0	5.00	94,8	28	3,48	2.34		100

Road Construction

lack A Refer to warnings and safety information on pages 0-1 - 0-16.

Use of damaged hose or improper use may result in bodily injury or property damage. Please consult Eaton catalog or Technical Support for proper application.

H9603

Hot Tar Pumping



Construction:

Tube: Nitrile (RMA Class A) **Reinforcement:** 2-wire braid **Cover:** Pin-pricked CPE

Operating Temperature:

+177°C Intermittent

(+350°F)

Application:

• For hot tar projects

Markets:

- Road construction
- Roof construction

Type of Couplings:

- Cam and groove
- Combination nipple

#				<u> </u>	Ö	10	\bigcirc		9		<u>C</u>	r	J	45	À	 	→
Part N	о.			Hose	e I.D.	Hose	O.D.	Max Pres			irst sure	Minir Bend F		Wei	ght	Len	igth
	mtr	ft	DN	mm	in	mm	in	bar	psi	bar	psi	mm	in	kg/m	lbs/ft	mtr	ft
H960316-		50	25	25,4	1.00	39,7	1.56	17,2	250	172	2500	304,8	12.00	1,34	.90		50
H960316-		100	25	25,4	1.00	39,7	1.56	17,2	250	172	2500	304,8	12.00	1,34	.90		100
H960316-		150	25	25,4	1.00	39,7	1.56	17,2	250	172	2500	304,8	12.00	1,34	.90		150

Refer to warnings and safety \blacksquare information on pages 0-1 – 0-16.

Use of damaged hose or improper use may result in bodily injury or property damage. Please consult Eaton catalog or Technical Support for proper application.

EH066

Diesel Exhaust Fluid Dispensing



Construction:

Tube: Peroxide cured EPDM

Reinforcement: Fiber braid with stainless steel anti-static wire

Cover: Peroxide cured EPDM

Operating Temperature:

-40°C to +125°C (-40°F to +257°F)

Application:

• For conveying diesel exhaust fluid

Markets:

• Tank truck

Type of Couplings:

#				10	O)	IC	\supset		9		S	ſ	7	45	<u> </u>	 -	→
Part No.				Hose	e I.D.	Hose	O.D.	Max Pres	Oper sure	_ `	ırst ssure	ı	mum Radius	Wei	ight	Ler	igth
	mtr	ft	DN	mm	in	mm	in	bar	psi	bar	psi	mm	in	kg/m	lbs/ft	mtr	ft
EH06608-		50	12	12,7	0.50	21,6	0.85	21	300	83	1200	101	3,98	0,26	0.18		50
EH06612-		50	19	19,0	0.75	29,0	1.14	21	300	83	1200	152	5,98	0,42	0.29		50

Specialty Specialized

Refer to warnings and safety information on pages 0-1 – 0-16.

Use of damaged hose or improper use may result in bodily injury or property damage. Please consult Eaton catalog or Technical Support for proper application.

H969

Hydrocarbon Drain



Construction:

Tube: Nitrile (RMA Class A) Reinforcement: 2-wire braid Cover: Pin-pricked chlorinated

polyethylene

Operating Temperature:

+177°C (+350°F)

Application:

• For hydrocarbon drain service

Markets:

• Petroleum

Type of Couplings:

- Boss Male
- Ground joint female

#				10	(<u>)</u>		1)		9		C	<u> </u>		├	\rightarrow
Part N	о.			Hose	e I.D.	Hose	O.D.	Max Pres	Oper sure	Bu Pres		Wei	ight	Len	gth
	mtr	ft	DN	mm	in	mm	in	bar	psi	bar	psi	kg/m	lbs/ft	mtr	ft
H969012-		50	19	19,0	0.75	34,1	1.34	21,0	300	207	3000	0,89	0.60		50

Specialized

Refer to warnings and safety information on pages 0-1 – 0-16.

Use of damaged hose or improper use may result in bodily injury or property damage. Please consult Eaton catalog or Technical Support for proper application.

H8811

Nitrogen



Construction:

Tube: Nitrile

Reinforcement: 4-spiral fiber **Cover:** Pin-pricked neoprene

Operating Temperature:

-40°C to 82°C (-40°F to 180F)

Application:

• For transfer of nitrogen at ambient temperatures

Markets:

- Refineries
- Petroleum industry

Type of Couplings:

- "U" Series
- Barbed inserts
- Boss male
- Ground joint female

# Part	No.			∏	() e I.D.	Hose	O.D.	Max Pres	Oper sure	∭ Bu	erst ssure	ے Wei	ight	- Leı	→ ngth
	mtr	ft	DN	mm	in	mm	in	bar	psi	bar	psi	kg/m	lbs/ft	mtr	ft
H881112YW-		250	19	19,0	0.75	30,2	1.19	21,0	300	83,0	1200	0,57	0.38		5-50's

Eaton Industrial Reminder

Proper Hose Handling



Proper Hose Handling

Proper hose handling can help preserve hose assembly life and work environment safety. Therefore, consider the following points when handling hose assemblies.

- Avoid crushing or kinking the hose. This can cause severe damage to the reinforcement that isn't always obvious when looking at the cover.
- Do not drag the hose or lift a large bore hose from the middle of its length with the ends hanging down. Doing so can cause kinking, cover cuts, hose reinforcement damage, and coupling damage.
- Limit curvature of the hose to the minimum bend radius recommended by the manufacturer. Also avoid sharp bends at the end fittings and the manifold connections.
- Do not exceed pressure and temperature limits because this could damage the hose and ultimately result in serious bodily injury or property damage. Monitor pressure and temperature during hose use.
- Never allow chemicals, solvents, or any other hazardous materials to drip onto ground. Always comply with environmental laws.
- Never allow chemicals to drip on the exterior of a
 hose or allow hose to lay in a pool of chemicals. The
 hose cover may not have the chemical resistance of
 the tube. If a corrosive material comes into contact
 with the hose reinforcement, the result could be
 early hose failure.
- Avoid extreme flexing of the hose near the coupling.
 If necessary, use elbows in the piping system to assure a straight line connection with the hose.
- Protect hose from heat, flame, cutting and twisting.
 Use shields or clamps to do this.
- Support hose to avoid mechanical strain on couplings.
- Be aware that dropping or dragging the assembly, chemical incompatibility, exposure to temperature extremes, or extensive internal coupling abrasion can cause leaks and reduce coupling retention.

Steam

Steam Hose

EH084 STEAM SLAYER™K-6	EHS001 Industrial Steam
EH080 & EH081 STEAM SLAYER™	H6027 200 L.L. Steam
H0084 Concord Standard	H969 Hydrocarbon DrainK-13
H9568 Concord 250 Steam	EJ Series Crimp Couplings
H9682 Concord Steam Oil-Resistant	FK6496 & FK6500 Eaton Steam Hose Assemblies K-15



Steam Hose

EH084 STEAM SLAYER™



Application: Transfer of steam for processing products & cleaning equipment

Tube: Special chlorobutyl blend Reinforcement: 2-wire braid Cover: Pin-pricked EPDM

Temp: -40°C to +208°C, (-40°F to +407°F) For superheated steam, +232°C (+450°F)

Pressure: 17,2 bar / 250 psi

EH080 & EH081 STEAM SLAYER™



Application: Transfer of steam for processing products & cleaning equipment

Tube: Special chlorobutyl blend Reinforcement: 2-wire braid Cover: Pin-pricked EPDM

Temp: -40° C to $+208^{\circ}$ C, $(-40^{\circ}$ F to $+407^{\circ}$ F) For superheated steam, +232°C (+450°F)

Pressure: 17,2 bar / 250 psi

H0084 Concord Standard



Application: Transfer of steam for processing products & cleaning equipment

Tube: Special chlorobutyl blend

Reinforcement: 2-wire braid with stainless steel anti-static wire

Cover: Pin-pricked EPDM

Temp: Maximum Operating: +232°C (+450°F)

Pressure: 17,2 bar / 250 psi

H9568 Concord 250 Steam



Application: Transfer of steam for processing products & cleaning equipment

Tube: EPDM

Reinforcement: 2-wire braid Cover: Pin-pricked EPDM

Temp: Maximum Operating: +232°C (+450°F)

Pressure: 17,2 bar / 250 psi

H9682 Concord Steam Oil-Resistant



Application: Transfer of steam for processing products & cleaning equipment

Tube: EPDM

Reinforcement: 2-wire braid

Cover: Pin-pricked, oil-resistant compound Temp: Maximum Operating: +232°C (+450°F)

Pressure: 17,2 bar / 250 psi

EHS001 Industrial Steam

BS 5342 Type 2 Class A



Application: Transfer of steam for processing products & cleaning equipment

Tube: EPM

Reinforcement: High-tensile steel wire

Cover: Pin-pricked EPM

Temp: -40°C to +208°C, (-40°F to +407°F)

Pressure: 17,2 bar / 250 psi

H6027 200 L. L. Steam



Application: Transfer of steam for processing products & cleaning equipment

Tube: EPDM

Reinforcement: 1-wire braid Cover: Pin-pricked EPDM

Temp: Maximum Operating: +197°C (+386°F) Pressure: 13,8 bar / 200 psi

H969 Hydrocarbon Drain



Application: Hydrocarbon drain service

Tube: Nitrile (RMA Class A) Reinforcement: 2-wire braid

Cover: CPE

Temp: Maximum Operating: +176°C (+350°F) **Pressure:** 20,7 bar / 300 psi

Introduction and Safety Information



Heat Resisting Patrex or EPDM Tubes

 Eaton products' exclusive elastomers with superior heat resistance provide for longer service life...and will resist flaking rubber particles (popcorning) and will handle most steam cleaner detergents.

Hi-Strength Steel Wire Braided Reinforcement

 Keeps the hose limber and easy to handle. Adds versatility... hot water cleaning to high-pressure process steam service.

EPDM or Oil Resistant

• Stand up to the dragging, scuffing and abuse found in many applications.

Covers

 Ensures maximum service life and value. Exceptional aging, weathering, and heat resisting properties keep the hose flexible and easy to use.

Permanent Branding for Easy Identification

• The name of the hose and the working pressure are molded into the hose cover...can't rub off. This lets the operator know that the hose is for steam service.

The Eaton Brand Reputation for Quality

• Your assurance of dependable performance.

Steam Hose Safety Information

Important!

WARNING: Exposure to steam is hazardous. If not properly controlled, steam can cause property damage, serious bodily injury, or death. In order to avoid property damage, serious injury, or death, you must select the proper steam hose for the given application. Also, proper installation, usage and maintenance of the steam hose you select will contribute to increased operator safety.

WARNING: Failure to properly follow the manufacturer's recommended procedures for the care, maintenance and storage of a particular hose may result in its failure to perform in the manner intended and may result in serious injury, death, and damage to property.

warning: Only specially trained persons should engage in applications or testing procedures that require particular skills. Failure to do so may result in damage to the hose products or to other property and more importantly, may result in serious injury.

water) and increases in temperature as pressure increases. See safety information in this catalog.

Steam

Safety Tips

Safety Tips

Common Sense with Steam Hose

- Provide operators with adequate safety clothing. Include gloves, rubber boots, full length protective clothing and eye protection. The objective is to provide protection from scalding burns resulting from splash back of steam or hot water.
- Ensure that the work area is free of tripping hazards and other clutter.
- Check the tightness of the coupling with each use.
- Do not allow the hose to remain pressurized when not in service. Turning off the pressure can provide dramatic increases in steam hose service life.
- Periodic maintenance of steam hose can pay big dividends. All steam hoses are expected to wear out in time. It is important to continually be on the lookout for hose that has deteriorated to the point where it can no longer provide safe service. The following guidelines can help in that determination.

Operators should be aware of the obvious signs of trouble:

- Cover blisters or lumps
- Cuts or gouges in the outside of the hose which expose the reinforcement
- · Hardened or inflexible hose
- Steam leakages at the coupling ends or anywhere along the length of the hose
- Flattened or kinked areas which have damaged the hose
- A reduction of steam flow indicating that the tube is swelling

When any of the above abnormalities appear it is good safety sense to immediately remove the hose from service. Once removed, the hose can be carefully inspected before further use. Steam hose failures occur near the ends due to flexing and strain at the couplings. In those cases the hose can frequently be cut back and recoupled, providing additional service life. Hose used in continuous high pressure/ temperature service should be inspected periodically for signs of tube hardening. In most cases it is necessary to remove a coupling for tube inspection.

Make Your Selection With Safety in Mind

- Be sure to select a hose identified as steam hose.
- Hose identification should be in the form of permanent branding on the hose outer cover, not just on the package.
- You must identify the type of service the steam hose is required to accomplish.
- a) Is the hose manually handled?
- b) What is the anticipated frequency of use?
- c) What is the actual pressure of the steam service?
- d) Is it subject to surges or peak pressures?
- e) What is the temperature of the steam?
- f) Saturated (wet) or superheated (dry) steam?
- g) What are the external conditions in the area where the hose will be used?
- You should recognize that spillage or accumulations of corrosive chemicals or petroleum based materials externally can have a deteriorating effect on the hose cover.

Making Sure the Hose is Installed Properly

- Be certain to use hose couplings designed for steam hose service. Follow the coupling manufacturer's instruction for coupling attachment. Check tightness with each use.
- Avoid extreme flexing of the hose near the coupling.
 If necessary use elbows in the piping system to assure a straight line connection with the hose.
- Installing and using a shut-off valve between the steam source and the hose will maximize service life and operator safety, and we consider such a value mandatory for safe operation.
- The use of spring guards can relieve some of the acute flexing encountered in heavy manual handling applications.
- Provide a suitable means of storing the hose when not in use.
 A permanent rack or tray will minimize the damage to the hose in storage. Do not hang the hose on a hook, nail, or other device which could cut or damage the hose.

Steam

Recommendations

Recommendations

- Install an OSHA approved safety cable on the hose at every junction to prevent whipping of the end if the coupling should disconnect.
- 2. Ensure continuous static grounding of the hose at each coupling.
- If the clamps are a bolt-on style, tighten them to the correct torque before use. Use calibrated torque wrenches, not impact or other types.
- Repairs on steam hoses and couplings should be done only by fully qualified distributors or fabricators.
- 5. All workers near the hose should wear full protective safety gear including gloves, safety shoes, full-length protective clothing and protective glasses or goggles.
- **6.** Perform a complete safety check before the steam is turned on. Inspect the area and remove all unnecessary objects and debris. Inspect the hose for gouges, kinks, worn areas, loose couplings and other potential safety problems.
- Install a shut-off valve between the source of steam and hose assembly.
- **8.** Use spring guards to protect the hose from kinking when handling of the hose is required.
- Avoid excessive flexing of the hose, particularly near couplings. Flexing can weaken the assembly.

- 10. Examine connections to the steam source. Use straight connections instead of bending the hose. Install pipe elbows to ensure either straight vertical connections pointing downward, or a 45° downward angle that allows the hose to gently contact the ground without too much flexing.
- 11. Be aware of the danger of hammer effect and take steps to prevent it. Hammer effect is caused by spikes of extreme pressure; it can damage hose assemblies and break couplings free. The usual causes are blockage, pinched-off flow or valves being opened or closed too fast. Make personnel aware of both the danger and causes, and urge them to avoid actions that can cause the hammer effect.
- 12. When finished using steam, always close the pressure valve from the steam source. In addition to providing an extra safety margin, this action can extend the working life of the hose.
- 13. Add an extra measure of safety by ensuring that all steam hose connections are incompatible with other hoses in the plant or by color-coding for different applications. Manufacturers can often cooperate with these requests and suggest good color-coding systems.
- **14.** Train workers to look for signs of problems during usage, such as steam leakage, loose clamps, hose shrinkage, cover damage or exposed reinforcement.

Steam Hose

Refer to warnings and safety information on pages 0-1 – 0-16.

Use of damaged hose or improper use may result in bodily injury or property damage. Please consult Eaton catalog or Technical Support for proper application.

EH084

STEAM SLAYER™



Construction:

Tube: Special chlorobutyl

blend

Reinforcement:

2-wire braid

Cover: Pin-pricked EPDM

Operating Temperature:

 -40° C to $+208^{\circ}$ C (-40°F to $+407^{\circ}$ F)

For superheated steam +232°C (+450°F)

Application:

 Transfer of steam for processing products and cleaning equipment

Markets:

- Refining and petrochemical
- Paper industry
- Industrial cleaning markets
- Oil and gas exploration
- Stee
- Ship building

Type of Couplings:

• Eaton EJ series

# Part No.			O e I.D.	16	O.D.	(Max Op Pres		∭ Bu Pres	rst		ght	← Leng	→ gth
	DN	mm	in	mm	in	bar	psi	bar	psi	kg/m	lbs/ft	mtr	ft
EH08408	12	12,7	0.50	27,7	1.09	17,2	250	172	2500	0,73	0.49	15,2	50
EH08412	19	19,0	0.75	33,5	1.32	17,2	250	172	2500	0,94	0.63	15,2	50
EH08416	25	25,4	1.00	40,4	1.59	17,2	250	172	2500	1,28	0.86	15,2	50

Use of damaged hose or improper use may result in bodily injury or property damage. Please consult Eaton catalog or Technical Support for proper application.

EH080 & EH081

STEAM SLAYER™



Construction:

Tube: Special chlorobutyl

blend

Reinforcement:

2-wire braid

Cover: Pin-pricked EPDM

Operating Temperature:

 -40° C to $+208^{\circ}$ C (-40°F to $+407^{\circ}$ F)

For superheated steam +232°C (+450°F)

Application:

• Transfer of steam for processing products and cleaning equipment

Markets:

- Refining and petrochemical
- Paper industry
- Industrial cleaning markets
- Oil and gas exploration
- Steel
- Ship building

Type of Couplings:

• Eaton EJ series

#		<u> </u>	Ō:	10	\supset		7	*		A)	A	├	\rightarrow
Part No.		Hos	e I.D.	Hose	O.D.	Max Op Pres		Bu Pres		Wei	ight	Leng	jth
EH080	DN	mm	in	mm	in	bar	psi	bar	psi	kg/m	lbs/ft	mtr	ft
EH08008	12	12,7	0.50	27,7	1.09	17,2	250	172	2500	0,73	0.49	15,2	50
EH08012	19	19,0	0.75	33,5	1.32	17,2	250	172	2500	0,94	0.63	15,2	50
EH08016	25	25,4	1.00	40,4	1.59	17,2	250	172	2500	1,28	0.86	15,2	50
EH081													
EH08108	12	12,7	0.50	27,7	1.09	17,2	250	172	2500	0,73	0.49	15,2	50
EH08112	19	19,0	0.75	33,5	1.32	17,2	250	172	2500	0,94	0.63	15,2	50
EH08116	25	25,4	1.00	40,4	1.59	17,2	250	172	2500	1,28	0.86	15,2	50

Refer to warnings and safety \blacksquare information on pages 0-1 – 0-16.

Use of damaged hose or improper use may result in bodily injury or property damage. Please consult Eaton catalog or Technical Support for proper application.

H0084

Concord Standard



Construction:

Tube: Special chlorobutyl

blend

Reinforcement:

2-wire braid with stainless steel anti-static wire

Cover: Pin-pricked EPDM

Operating Temperature:

Maximum Operating +232°C (+450°F)

Application:

• Transfer of steam for processing products and cleaning equipment

Markets:

- Refining and petrochemical
- Paper industry
- Industrial cleaning markets
- Oil and gas exploration
- Steel
- Ship building

Type of Couplings:

- Ground joint female
- Boss male

#		1	O	10		(2	*	_	45	^	 	\rightarrow
Part No.		Hos	e I.D.	Hose	O.D.	Max Op Pres		Bu Pres		Wei	ght	Leng	ıth
	DN	mm	in	mm	in	bar	psi	bar	psi	kg/m	lbs/ft	mtr	ft
H008420BK	31	31,8	1.25	50,0	1.97	17,2	250	172	2500	2,0	1.35	15,2	50
H008424BK	38	38,1	1.50	56,4	2.22	17,2	250	172	2500	2,3	1.55	15,2	50
H008432BK	51	50,8	2.00	69,1	2.72	17,2	250	172	2500	2,9	1.94	15,2	50
H008432BK	51	50,8	2.00	69,1	2.72	17,2	250	172	2500	2,9	1.94	15,2	50

Use of damaged hose or improper use may result in bodily injury or property damage. Please consult Eaton catalog or Technical Support for proper application.

H9568

Concord 250 Steam



Construction:

Tube: EPDM **Reinforcement:** 2-wire braid

Cover: Pin-pricked EPDM

Operating Temperature:

Maximum Operating +232°C (+450°F)

Application:

• Transfer of steam for processing products and cleaning equipment

Markets:

- Refining and petrochemical
- Paper industry
- Industrial cleaning markets
- Oil and gas exploration
- Steel
- Ship building

Type of Couplings:

• Eaton EJ Series

#		<u> </u>	<u>Ç</u>	10	\supset	C	9		<u>C</u>	Á	P	 	\rightarrow
Part No.		Hos	e I.D.	Hose	O.D.	Max Op Pres		Bu Pres	rst sure	Wei	ight	Leng	gth
	DN	mm	in	mm	in	bar	psi	bar	psi	kg/m	lbs/ft	mtr	ft
H956808BK	12	12,7	0.50	26,2	1.03	17,2	250	172	2500	0,68	0.46	15,2	50
H95608BK-100*	12	12,7	0.50	26,2	1.03	17,2	250	172	2500	0,68	0.46	30,5	100
H956812BK	19	19,0	0.75	34,0	1.34	17,2	250	172	2500	1,04	0.70	15,2	50
H956812BK-100*	19	19,0	0.75	34,0	1.34	17,2	250	172	2500	1,04	0.70	30,5	100
H956816BK	25	25,4	1.00	39,6	1.56	17,2	250	172	2500	1,43	0.96	15,2	50
H956816BK-100*	25	25,4	1.00	39,6	1.56	17,2	250	172	2500	1,43	0.96	30,5	100

^{**}Also product available in RD-Red for select items

Refer to warnings and safety information on pages 0-1 – 0-16.

Use of damaged hose or improper use may result in bodily injury or property damage. Please consult Eaton catalog or Technical Support for proper application.

H9682

Concord Steam Oil-Resistant*



Construction:

Tube: EPDM Reinforcement: 2-wire braid Cover: Pin-pricked,

oil-resistant compound

Operating Temperature:

Maximum Operating +232°C (+450°F)

Application:

• Transfer of steam for processing products and cleaning equipment

Markets:

- Refining and petrochemical
- Paper industry
- Industrial cleaning markets
- Oil and gas exploration
- Steel
- Ship building

Type of Couplings:

• Eaton EJ Series

#		<u> '.(</u>	Ď.			Max Op	Derating	₩ Bu	_		P	 -	\rightarrow
Part No.		Hos	e I.D.	Hose	O.D.	Pres	sure	Pres	sure	Wei	ight	Leng	gth
	DN	mm	in	mm	in	bar	psi	bar	psi	kg/m	lbs/ft	mtr	ft
H968212BK*	19	19,0	0.75	34,1	1.34	17,2	250	172	2500	1,04	0.70	15,2	50
H968212RD*	19	19,0	0.75	34,1	1.34	17,2	250	172	2500	1,04	0.70	15,2	50

^{*} Product is not stocked and only available as an MTO item.

Use of damaged hose or improper use may result in bodily injury or property damage. Please consult Eaton catalog or Technical Support for proper application.

EHS001

Industrial Steam

BS 5342 Type 2 Class A



Construction:

Tube: EPM blend
Reinforcement:
High-tensile steel wire
Cover: Pin-pricked EPM

Operating Temperature:

-40°C to +208°C (-40°F to +407°F)

Application:

 Transfer of steam for processing products and cleaning equipment

Markets:

- Refining and petrochemical
- Paper industry
- Industrial cleaning markets
- Oil and gas exploration
- Steel
- Ship building

Type of Couplings:

- Eaton EJ series
- Boss male
- Ground joint female

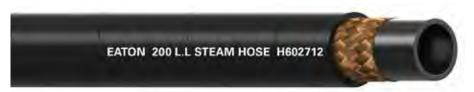
#				Ţ <u>(</u>	Ç		\supset	(9		<u>C</u>		7	A)	<u> </u>	├	→
Part N	lo.			Hose	e I.D.	Hose	O.D.	Max Pres			rst sure		mum Radius	Weight		Length	
	mtr	ft	DN	mm	in	mm	in	bar	psi	bar	psi	kg/m	lbs/ft	mtr	ft	mtr	ft
EHS001-08-	MXX	50	12	12,7	0.50	24,0	0.94	17,2	250	172	2500	70	2.76	0,49	0.82	40	50
EHS001-10-	MXX	50	16	15,9	0.62	27,0	1.06	17,2	250	172	2500	80	3.15	0,56	0.38	40	50
EHS001-12-	MXX	50	19	19,0	0.75	32,0	1.26	17,2	250	172	2500	100	3.94	0,72	0.48	40,61	50
EHS001-16-	MXX	50	25	25,4	1.00	38,5	1.52	17,2	250	172	2500	140	5.51	0,96	0.65	40,61	50
EHS001-20-	MXX	50	31	31,8	1.25	46,0	1.81	17,2	250	172	2500	200	7.87	1,27	0.85	40,61	50
EHS001-24-	MXX	50	38	38,1	1.50	52,0	2.05	17,2	250	172	2500	250	9.84	1,58	1.06	40,61	50
EHS001-32-	MXX	50	51	50,8	2.00	67,0	2.64	17,2	250	172	2500	350	13.78	2,37	1.59	40,61	50
EHS001-40-	MXX	50	60	63,5	2.50	79,5	3.13	17,2	250	172	2500	450	17.72	2,97	2.00	40,61	50
EHS001-48-	MXX	50	80	76,2	3.00	93,0	3.66	17,2	250	172	2500	550	21.65	3,88	2.61	40,61	50
EHS001-64-	MXX	50	102	101,6	4.00	124,0	4.88	17,2	250	172	2500	750	29.53	6,60	4.44	40,61	50

Refer to warnings and safety information on pages 0-1 – 0-16.

Use of damaged hose or improper use may result in bodily injury or property damage. Please consult Eaton catalog or Technical Support for proper application.

H6027

200 L. L. Steam



Construction:

Tube: EPDM **Reinforcement:** 1-wire braid

Cover: Pin-pricked EPDM

Operating Temperature:

Maximum Operating +197°C (+386°F)

Application:

• Transfer of steam for processing products and cleaning equipment

Markets:

- Refining and petrochemical
- Paper industry
- Industrial cleaning markets
- Oil and gas exploration
- Stee
- Ship building

Type of Couplings:

• Eaton EJ Series

# Part No.		Hos	e I.D.	Hose	O.D.	Max Op Pres	erating sure	Bu Pres	rst	∆ ̃ Wei	ght	← Lenç	→ gth
	DN	mm	in	mm	in	bar	psi	bar	psi	kg/m	lbs/ft	mtr	ft
H602706	10	9,5	0.38	20,6	0.81	13,8	200	138	2000	0,34	0.23	15,2	50
H602706-350R	10	9,5	0.38	20,6	0.81	13,8	200	138	2000	0,34	0.23	106,7	350
H602708	12	12,7	0.50	23,8	0.94	13,8	200	138	2000	0,43	0.29	15,2	50
H602712	19	19,0	0.75	30,2	1.19	13,8	200	138	2000	0,61	0.41	15,2	50
H602712-350R	19	19,0	0.75	30,2	1.19	13,8	200	138	2000	0,61	0.41	106,7	350

Use of damaged hose or improper use may result in bodily injury or property damage. Please consult Eaton catalog or Technical Support for proper application.

H969

Hydrocarbon Drain



Construction:

Tube: Nitrile (RMA Class A)

Reinforcement:

2-wire braid

Cover: Pin-pricked CPE

Operating Temperature:

Maximum Operating +176°C (+350°F)

Application:

• For hydrocarbon drain service

Markets:

- Refining and petrochemical
- Paper industry
- Industrial cleaning markets
- Oil and gas exploration
- Steel
- Ship building

Type of Couplings:

- Boss male
- Ground joint female

# Part No.		↓(C Hos	e I.D.	Hose	O.D.	Max Op Pres			rst sure	ි Wei	<u>^</u> ght	↓ Len	→ gth
	DN	mm	in	mm	in	bar	psi	bar	psi	kg/m	lbs/ft	mtr	ft
H969012	19	19,0	0.75	34,1	1.31	20,7	300	207	3000	0,89	0.60	15,2	50
H969012-25	19	19,0	0.75	34,1	1.31	20,7	300	207	3000	0,89	0.60	7,6	25

EJ Series Crimp Couplings

Part Number

Wing Nut Swivel Ground Joint

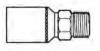


	mm	in	NPSM	mm	in	mm	in	mm	in
EJ5323-0808S	12,7	0.50	$1^{1}/_{2} - 11^{1}/_{2}$	72,3	2.85	12,7	0.50	60,5	2.38
EJ5323-1212S	19,1	0.75	$1^{1}/_{2} - 11^{1}/_{2}$	72,3	2.85	12,7	0.50	90,4	3.56
EJ5323-1216S	25,4	1.00	$1^{1}/_{2} - 11^{1}/_{2}$	72,3	2.85	12,7	0.50	90,4	3.56

DIM A

Thread Size

Male Pipe (NPTF) Rigid



Part Number	Hose	I.D.	Thread Size	DIM A		Hole	Dia	Hex E	
	mm	in	NPTF	mm	in	mm	in	mm	in
EJ5324-0808S	12,7	0.50	1/2 – 14	76,5	3.01	9,1	0.36	22,2	0.875
EJ5324-1212S	19,1	0.75	3/4 – 14	77,8	3.08	15,5	0.61	30,2	1.188
F.J5324-1616S	25.4	1 00	1 - 111/2	82.6	3 25	20.6	0.81	34.9	1 375

Female Spud



Part Number	Hose	I.D.	Thread Size (M) Thread Size (F) DIF		DIM A		Hole Dia		Hex E	
	mm	in	NPSM	NPTF	mm	in	mm	in	mm	in
FF91058-08S	12,7	0.50	$1^{1}/_{2} - 11^{1}/_{2}$	11/2 - 14	30,1	1.185	9,1	0.36	50,8	2.00
FF91058-12S	19,1	0.75	$1\frac{1}{2} - 11\frac{1}{2}$	3/4 – 14	30,1	1.185	15,5	0.61	50,8	2.00
FF91058-16S	23,9	1.00	$1\frac{1}{2} - 11\frac{1}{2}$	1 - 111/2	30,1	1.185	20,6	0.81	50,8	2.00

^{*} NOTE: EJ Series couplings were specifically designed and tested for use with Eaton hoses and wall thicknesses, use on other hose is not recommended.

Assembly Instructions

Step 1

Cut the hose square to the required length using a cut-off wheel. Clean the cut end and hose bore.

Step 2

Mark the end of the hose with the correct insertion depth by size. See chart.

Step 3

Lubricate the I.D. of the hose with a water based lubricant such as P-80. You can also utilize a 5% dish soap/95% water mixture.

Step 4

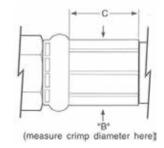
Insert the fitting into the hose. Twist the fitting while inserting to help with spreading the lubricant and easier insertion.

Be sure the fitting is fully inserted by checking the end of the socket is aligned with the insertion depth mark on the hose.

Hose I.D.

Step 5

Crimp the hose to the specifications found in chart. Measure the crimp diameter in 3 locations utilizing calipers and take the average to verify that the crimp is within the specified range. Also verify that the insertion depth mark on the hose is still at the end of the socket and that the hose has not pulled off of the fitting during the crimping process.



DIM D

Hole Dia

Hose Dash Size	Fitting Insertion Depth	Crimp Diameter "B"	Crimp Position "C"
		±0.12 mm ±0.005 in	±0.75 mm ±0.030 in
Steam S	layer Hose: EH080	, EH081, EH084	
-08	34,7 mm	30,23 mm	32,39 mm
	1.37 in	1.190 in	1.275 in
-12	35,5 mm	35,94 mm	32,39 mm
	1.40 in	1.415 in	1.275 in
-16	34,7 mm	41,40 mm	32,39 mm
	1.37 in	1.630 in	1.275 in
Concord	250 Hose: H9568		
-08	34,7 mm	30,23 mm	32,39 mm
	1.37 in	1.190 in	1.275 in
-12	35,5 mm	35,94 mm	32,39 mm
	1.40 in	1.415 in	1.275 in
-16	34,7 mm	41,78 mm	32,39 mm
	1.37 in	1.645 in	1.275 in

None of the hoses listed are to be used as a pressure washer hose.

MTO (Made-to-Order) — Contact Eaton at 800-833-3837 for availability, minimum run quantity, and ordering information.

Steam applications are hazardous to both personnel and equipment. These hazards are due to the high pressures and temperatures of steam conveyance. Hot water, low pressure steam and high pressure steam can cause severe scalding or bodily injury. Operators

should use extreme caution to avoid burns. Eaton understands the importance of utilizing quality products that provide maximum safety, especially when it comes to steam application, **safety always comes first.**

Use of damaged hose or improper use may result in bodily injury or property damage. Please consult Eaton catalog or Technical Support for proper application.

FK6496 & FK6500 Eaton Steam Hose Assemblies



Losses from a leaking steam system can cost in many ways. Personal safety, procurement, maintenance, and premature product replacement can all affect the bottom line. Eaton's new steam hose assembly system with our STEAM SLAYER hose and the EJ Series fitting offer a matched engineered assembly that was tested for over 2000 hours without any leakage.

This new matched assembly will also reduce the affects of static electric discharge. These new assemblies not only reduce maintenance cost, but also reduce operator's exposure to hazardous situations. Be sure to choose a matched hose and fitting engineered system designed specifically for steam applications.



50' Steam Hose Assemblies



Part Number	Hose I.D. (mm)	Hose I.D. (in)	End "A" Male Pipe	End "B" Wing Nut Female Swivel	Hose
FK6496HHH6000	13,0	1/2	- 8	- 8	EH08408 Steam Slayer
FK6496KKK6000	19,1	3/4	-12	-12	EH08412 Steam Slayer
FK6496MMK6000	25,4	1	-16	-12	EH08416 Steam Slayer
FK6500HHH6000	12,7	1/2	- 8	- 8	H956808 Concord 250
FK6500KKK6000	19,1	3/4	-12	-12	H956812 Concord 250
FK6500MMK6000	25,4	1	-16	-12	H956816 Concord 250



Suction & Discharge	
EHW030 OTTER™ PLUS Water Suction & Discharge	L-5
H0364 OTTER™ Water Suction & Discharge	L-6
EHW005 Flat Corrugated Water Suction & Discharge .	L-7
EH360 Water Suction & Discharge	L-8
EHT005 Medium Duty Suction & Discharge	L-9
Discharge	
EHW029 OTTER™ Layflat Water Discharge	. L-10
EHW003 Medium Duty Water Discharge	. L-11
EHW001 Layflat Water Discharge	. L-12
H0307 & H0379 LEADER™ Water Discharge	. L-13
EHW012 Low Pressure Layflat Water Discharge	. L-14
EHT305 & EHT306 Flame Resistant MSHA Flat Delivery.	. L-15
EHT303 Medium Duty Discharge	. L-16
EHT301 Light Duty Discharge	. L-17

SpecialtyH1196 ROYALFLEX™ Water

TITIOO TO IT LE LEXT VICTOR
EHW028 Heavy Duty MSHA Mine Spray L-1
H345 Pressure Washer L-2
Sewer Cleaning
FC701 Eaton GATOR™ Hose
FC702 Eaton GATOR™ Hose
Permanent Fittings, Eaton GATOR™ HoseL-2



Suction & Discharge

EHW030 OTTER™ PLUS Water Suction & Discharge



Application: S & D of water, mud and slurries; ag fertilizers, salt water (brine)

Reinforcement: High-tensile synthetic textile / dual helical wires

Cover: EPDM

Temp: -40°C to +120°C, (-40°F to +248°F) **Pressure:** 17,2-20,7 bar / 250-300 psi

H0364 OTTER™ Water Suction & Discharge



Application: S & D of water, mud and slurries; ag fertilizers, salt water (brine)

Reinforcement: High-tensile synthetic textile / steel helical wire

Cover: EPDM

Temp: -40°C to +120°C. (-40°F to +248°F)

Pressure: 10,5 bar / 150 psi

EHW005 Flat Corrugated Water Suction & Discharge



Application: Suction and discharge of water

Tube: Synthetic rubber

Reinforcement: High-tensile synthetic textile and steel helical wire

Cover: Synthetic rubber

Temp: -25°C to +70°C, (-13°F to +158°F)

Pressure: 10,5 bar / 150 psi

EH360 Water Suction & Discharge



Application: S & D, pumping of water, mud and slurries; transfer salt water

Tube: Synthetic rubber

Reinforcement: Textile and a single or dual steel helical wire

Cover: Synthetic rubber

Temp: -25°C to +70°C, (-13°F to +158°F)

Pressure: 10,5 bar / 150 psi

EHT005 Medium Duty Suction & Discharge



Application: Medium-duty suction of water, salt water, light chemicals

Tube: PVC spiral Cover: PVC

Temp: -5°C to +60° C, (+23°F to +140°F) **Pressure:** 9,0-32,0 bar / 131-464 psi

Discharge

EHW029 OTTER™ Layflat Water Discharge



Application: Water discharge

Tube: EPDM

Reinforcement: High-tensile synthetic textile Cover: EPDM **Temp:** -40°C to +120°C, (-40°F to +248°F)

Pressure: 10,5 bar / 150 psi


EHW003 Medium Duty Water Discharge



Application: Water discharge Tube: Synthetic rubber

Reinforcement: High-tensile synthetic textile Cover: Synthetic rubber **Temp:** -25°C to +70°C, (-13°F to +158°F) Pressure: 10,5 bar / 150 psi

EHW001 Layflat Water Discharge



Application: Discharge of water in agricultural and industrial applications

Tube: Synthetic rubber

Reinforcement: High-tensile synthetic textile Cover: Synthetic rubber

Temp: -25° C to $+70^{\circ}$ C, $(-13^{\circ}$ F to $+158^{\circ}$ F)

Pressure: 10,5 bar / 150 psi

H0307 and H0379 LEADER™ Water Discharge



Application: Discharge of water

Tube: EPDM

Reinforcement: 2-ply, 2 or 4 spiral fiber

Cover: EPDM

Temp: -23°C to +66°C, (-10°F to +150°F) Pressure: 5,5-10,5 bar / 80-150 psi

EHW012 Low Pressure Layflat Water Discharge



Application: Discharge of water

Tube: Synthetic rubber

Reinforcement: High-tensile synthetic textile

Cover: Synthetic rubber

Temp: -25°C to +70°C, (-13°F to +158°F)

Pressure: 5 bar / 75 psi

EHT305 & EHT306 Flame Resistant MSHA Flat Delivery



Application: Mines and quarries Tube: Flame resistant PVC/NBR lining Reinforcement: High-tensile synthetic textile

Cover: Flame resistant PVC

Temp: -5°C to +60° C, (+23°F to +140°F) **Pressure:** 10-14 bar / 145-203 psi

EHT303 Medium Duty Discharge



Application: Discharge of water in agriculture and industry

Tube: PVC/NBR lining

Reinforcement: High-tensile synthetic textile

Cover: PVC

Temp: -5°C to +60°C, (+23°F to +140°F) **Pressure:** 2,5-10 bar / 35-145 psi

EHT301 Light Duty Discharge



Application: Discharge of water in agriculture and industry

Tube: PVC lining

Reinforcement: High-tensile synthetic textile Cover: PVC Temp: -5°C to +60°C, (+23°F to +140°F) Pressure: 2,5-5 bar / 40-75 psi

- 1000 a. c. 2/0 0 5 a. / 10 / 1

Specialty

H1196 ROYALFLEX™ Water



Application: Transfer of water, liquid, diluted fertilizers and pesticides;

pumping, S & D of water and slurries **Tube:** Thermoplastic vinyl nitrile

Reinforcement: 100% polyester and helical wire

Cover: Thermoplastic vinyl nitrile **Temp:** -29°C to +82°C, (-20°F to +180°F)

Pressure: 20,7 bar / 300 psi

EHW028 Heavy Duty MSHA Mine Spray



Application: High pressure water in mines Tube: Oil-mist resistant NBR blend Reinforcement: High-tensile steel wire Cover: MSHA pin-pricked neoprene blend Temp: -35°C to +100°C, (-31°F to +212°F)

Pressure: 70 bar / 1000 psi

H345 Pressure Washer



Application: High pressure cleaning and degreasing

Tube: Nitrile (RMA Class A) **Reinforcement:** 1-braid wire

Cover: Vinyl

Temp: -18°C to +93°C, (0°F to +200°F)

Pressure: 207 bar / 3000 psi

Sewer Cleaning

FC701 Eaton GATOR™ Hose



Application: High-pressure sewer cleaning

Tube: Elastomer

Reinforcement: Single braid high-textile Cover: Ether-based polyurethane Temp: -40°C to +66°C, (-40°F to +150°F)

Pressure: 172 bar / 2,500 psi

FC702 Eaton GATOR™ Hose



Application: High-pressure sewer cleaning

Tube: Elastomer

Reinforcement: Single braid high-textile Cover: Ether-based polyurethane Temp: -40°C to +66°C, (-40°F to +150°F)

Pressure: 207 bar / 3,000 psi

Water Hose

Introduction and Safety Information



Job Related Construction Service

 Eaton makes a wide variety of hose styles for water suction and discharge applications. Each product is manufactured utilizing the components and construction which makes it best suited for the job to be performed.

Pressure and Vacuum Rated

 Eaton manufactures braided and spiral hoses using the latest technology in wire and synthetic yarns. As a result, Eaton hoses are pressure and vacuum resistant, as well as flexible and easy to handle.

Quality Assured

 Value through design and quality control assures you of maximum performance from Eaton products.

Water Suction and Discharge Hose Safety Information

Important!

WARNING: Testing can be dangerous and should be done only by trained personnel using proper tools and procedures. Failure to follow such procedures might result in serious injury, death, or damage to property.

WARNING: Failure to properly follow the manufacturer's recommended procedures for the care, maintenance, and storage of a particular hose may result in its failure to perform in the manner intended and may result in serious injury, death, or damage to property.

WARNING: Never use a hose to transfer material it is not specifically meant to transfer. Doing so could deteriorate the hose and result in leaking, hose bursting, or end blow-offs. This could lead to serious personal injury or death. Always transfer material in a hose that is designed specifically to transfer that material. This information is listed in this catalog.

warning: Consider both working pressure and pressure surges when determining "maximum" pressure. Failure to select a hose that meets both these requirements could lead to end blow-offs, hose leakage, and hose bursting. The result could be serious injury or death. The Eaton hose you choose must meet or exceed the required working pressure, and must have a safety factor to allow for surge pressure.

WARNING: Do not use hose at temperatures that exceed the hose temperature rating. Doing so could deteriorate the hose, leading to leaks, hose bursting, and end blow-offs. This could result in serious personal injury or death.

WARNING: Selection of the proper hose for the application is essential to the proper operation and safe use of the hose and related equipment. Inadequate attention to selection of hose for the application can result in serious bodily injury or property damage. In order to avoid serious bodily injury or property damage resulting from selection of the wrong hose, you should carefully review the information in this catalog.

Suction & Discharge

Refer to warnings and safety information on pages 0-1 – 0-16.

Use of damaged hose or improper use may result in bodily injury or property damage. Please consult Eaton catalog or Technical Support for proper application.

EHW030

OTTER™ PLUS Water Suction & Discharge



Construction:

Tube: EPDM

Reinforcement: High-tensile synthetic textile with dual helical wires

Cover: EPDM

Operating Temperature:

-40°C to +120°C $(-40^{\circ}F \text{ to } +248^{\circ}F)$

Application:

- Pumping, suction, and discharge of water, mud and slurries
- Diluted agricultural fertilizers
- Convey water
- Transfer and haul salt water (brine)

Markets:

- Agriculture
- Construction
- Equipment rental
- Mining
- Ship building
- Oil and gas exploration
- Tank truck

Type of Couplings:

- Cam and groove
- Combination nipple

#	=) (C	Ć	[C		(2		0		7	3) (A		\rightarrow
Part N	No.			Hose	I.D.	Hose	O.D.	Max Pres	•	l .	urst ssure		mum Radius	Vac	uum	We	ight	Le	ngth
	mtr ft DN mm		in	mm	in	bar	psi	bar	psi	mm	in	kPa	in/Hg	kg/m	lbs/ft	mtr	ft		
EHW030-12-	MXX	100	19	19,1	0.75	29,4	1.16	17,2	250	70	1000	90	3.54	100	30	0,57	0.38	40-61	100-150
EHW030-16-	MXX	100	25	25,4	1.00	38,1	1.49	17,2	250	70	1000	100	3.94	100	30	0,88	0.59	40-61	100-150
EHW030-24-	MXX	100	38	38,1	1.50	52,4	2.06	20,7	300	83	1200	150	5.91	100	30	1,54	1.04	40-61	100-150
EHW030-32-	MXX	100	51	50,8	2.00	65,0	2.56	20,7	300	83	1200	200	7.87	100	30	1,98	1.33	40-61	100-150
EHW030-40-	MXX	100	60	63,5	2.50	81,0	3.19	20,7	300	83	1200	250	9.84	100	30	2,98	2.00	40-61	100-150
EHW030-48-	MXX	100	80	76,2	3.00	93,7	3.69	20,7	300	83	1200	300	11.81	100	30	3,63	2.44	40-61	100-150
EHW030-64-	MXX	100	102	101,6	4.00	123,0	4.84	20,7	300	83	1200	400	15.75	100	30	5,49	3.69	40-61	100-150
EHW030-80-	MXX	100	130	127,0	5.00	146,0	5.76	17,2	250	70	1000	580	22.83	100	30	6,32	4.25	30	100

Suction & Discharge



Refer to warnings and safety information on pages 0-1 – 0-16.

Use of damaged hose or improper use may result in bodily injury or property damage. Please consult Eaton catalog or Technical Support for proper application.

H0364

OTTER™ Water Suction & Discharge



Construction:

Tube: EPDM

Reinforcement: High-tensile synthetic textile and steel

helical wire Cover: EPDM

Operating Temperature:

-40°C to +120°C $(-40^{\circ}F \text{ to } +248^{\circ}F)$

Application:

- Pumping, suction, and discharge of water, mud, and slurries
- Diluted agricultural fertilizers
- · Convey water
- Transfer and haul salt water (brine)

Markets:

- Agriculture
- Construction
- Equipment rental
- Mining
- Ship building
- Oil and gas exploration
- Tank truck

Type of Couplings:

- Cam and groove
- Combination nipple

=	#			<u> </u>	Ō:	10)	(<u> </u>		<u></u>	_	?]	3	\in	Ą	À	 	→
Part	No.			Hose	I.D.	Hose O.D.		Max Oper Pressure		Burst Pressure			mum Radius	Vac	uum	Wei	ght	Lei	ngth
	mtr	ft	DN	mm	in	mm	in	bar	psi	bar	psi	mm	in	kPa	in/Hg	kg/m	lbs/ft	mtr	ft
H036420-	MXX	100	31	31,8	1.25	42,0	1.65	10,5	150	31,5	450	110	4.33	94,8	28	0,86	0.58	40-61	50,100
H036424-	MXX	100	38	38,1	1.50	48,0	1.89	10,5	150	31,5	450	135	5.31	94,8	28	1,09	0.73	40-61	50,100
H036432-	MXX	100	51	50,8	2.00	62,0	2.44	10,5	150	31,5	450	200	7.87	94,8	28	1,63	1.10	40-61	50,100
H036440-	MXX	100	60	63,5	2.50	75,0	2.95	10,5	150	31,5	450	270	10.63	94,8	28	2,07	1.39	40-61	50,100
H036448-	MXX	100	80	76,2	3.00	89,0	3.50	10,5	150	31,5	450	340	13.39	94,8	28	2,69	1.81	40-61	100
H036464-	MXX	100	102	101,6	4.00	115,0	4.53	10,5	150	31,5	450	450	17.72	80	24	3,72	2.50	40-61	50,100
H036480-	MXX	100	130	127,0	5.00	142,0	5.59	10,5	150	31,5	450	572	22.52	80	24	5,32	3.57	40-61	100
H036496-	MXX	20	150	152,4	6.00	168,0	6.61	10,5	150	31,5	450	700	27.56	80	24	6,98	4.69	20-40	20,25
H03648A-	MXX	20	200	203,2	8.00	225,0	8.86	10,5	150	31,5	450	1100	43.31	80	24	12,84	8.62	10	20,25

^{*}Additional lengths available on select sizes

Suction & Discharge

Refer to warnings and safety information on pages 0-1-0-16.

Use of damaged hose or improper use may result in bodily injury or property damage. Please consult Eaton catalog or Technical Support for proper application.

EHW005

Flat Corrugated Water Suction & Discharge



Construction:

Tube: Synthetic rubber

Reinforcement: High-tensile synthetic textile and steel

helical wire

Cover: Flat corrugated, abrasion, and weather resistant synthetic rubber

Operating Temperature:

-25°C to +70°C $(-13^{\circ}F \text{ to } +158^{\circ}F)$

Application:

• For suction and discharge of water

Markets:

- Construction
- Industrial
- Agricultural

Type of Couplings:

- Cam and groove
- Combination nipple

#				<u> </u>	Ö](9	A	<u> </u>		a	\ni	\in	4	À	├	→
Part N	о.			Hose	e I.D.	Hose	O.D.	Max Pres			ırst ssure		mum Radius	Vacı	ıum	Wei	ight	Leng	gth
	mtr	ft	DN	mm	in	mm	in	bar	psi	bar	psi	mm	in	kPa	in/Hg	kg/m	lbs/ft	mtr	ft
EHW005-12-	MXX	100	19	19,0	0.75	27,0	1.06	10,5	150	31	450	50	1.97	94,8	28	0,44	0.30	40-61	100
EHW005-16-	MXX	100	25	25,4	1.00	34,0	1.34	10,5	150	31	450	65	2.56	94,8	28	0,61	0.41	40-61	100
EHW005-20-	MXX	100	31	31,8	1.25	41,0	1.61	10,5	150	31	450	80	3.15	94,8	28	0,81	0.54	40-61	100
EHW005-24-	MXX	100	38	38,1	1.50	47,0	1.85	10,5	150	31	450	100	3.94	94,8	28	0,92	0.62	40-61	100
EHW005-32-	MXX	100	51	50,8	2.00	61,0	2.40	10,5	150	31	450	140	5.51	94,8	28	1,44	0.97	40-61	100
EHW005-40-	MXX	100	60	63,5	2.50	74,0	2.91	10,5	150	31	450	175	6.89	94,8	28	1,78	1.20	40-61	100
EHW005-48-	MXX	100	80	76,2	3.00	88,0	3.46	10,5	150	31	450	250	9.84	94,8	28	2,30	1.55	40-61	100
EHW005-64-	MXX	100	102	101,6	4.00	115,0	4.53	10,5	150	31	450	350	13.78	94,8	28	3,74	2.51	40-61	100
EHW005-80-	MXX	100	130	127,0	5.00	143,0	5.63	10,5	150	31	450	440	17.32	80,0	24	5,74	3.86	40-61	100
EHW005-96-	MXX	100	150	152,4	6.00	169,0	6.65	10,5	150	31	450	600	23.62	80,0	24	7,40	4.97	40-61	100

Suction & Discharge

Refer to warnings and safety \bullet information on pages 0-1 – 0-16.

Use of damaged hose or improper use may result in bodily injury or property damage. Please consult Eaton catalog or Technical Support for proper application.

EH360

Water Suction & Discharge



Construction:

Tube: Synthetic rubber Reinforcement: Textile and a single steel helical wire with a dual steel helical wire on 8.00", 10.00" and 12.00"

Cover: Abrasion and weather resistant synthetic rubber

Operating Temperature:

-25°C to +70°C $(-13^{\circ}F \text{ to } +158^{\circ}F)$

Application:

- Pumping, suction and discharge of water, mud and slurries
- Convey water
- Transfer and haul salt water (brine)

Markets:

- Construction
- Equipment rental
- Mining
- Ship building
- Oil and gas exploration
- Tank truck

Type of Couplings:

- Cam and groove
- Combination nipple

#				I); (C	<u> </u>			<u> </u>	¾	\smile		7)	\ni	\in	4	<u> </u>		→
Part N	lo.			Hose	e I.D.	Hose	O.D.	Max Pres	•	l	ırst ssure		mum Radius	Vacu	um	Wei	ght	Ler	igth
	mtr	ft	DN	mm	in	mm	in	bar	psi	bar	psi	mm	in	kPa	in/Hg	kg/m	lbs/ft	mtr	ft
EH36016-	MXX	100	25	25,4	1.00	34,0	1.34	10,5	150	31	450	95	2.76	94,8	28	0,64	0.43	40-61	100
EH36020-	MXX	100	31	31,8	1.25	42,0	1.65	10,5	150	31	450	125	4.92	94,8	28	0,97	0.65	40-61	100
EH36024-	MXX	100	38	38,1	1.50	48,0	1.89	10,5	150	31	450	150	5.91	94,8	28	1,20	0.81	40-61	100
EH36028-	MXX	100	45	44,5	1.75	55,0	2.17	10,5	150	31	450	185	7.28	94,8	28	1,44	0.97	40-61	100
EH36032-	MXX	100	51	50,8	2.00	62,0	2.44	10,5	150	31	450	215	8.46	94,8	28	1,76	1.18	40-61	100
EH36040-	MXX	100	60	63,5	2.50	75,0	2.95	10,5	150	31	450	280	11.02	94,8	28	2,22	1.49	40-61	100
EH36044-	MXX	100	70	70,0	2.75	82,0	3.23	10,5	150	31	450	320	12.60	91,8	28	2,54	1.71	40-61	100
EH36048-	MXX	100	80	76,2	3.00	89,0	3.50	10,5	150	31	450	350	13.78	94,8	28	2,91	1.96	40-61	100
EH36064-	MXX	100	102	101,6	4.00	115,0	4.53	10,5	150	31	450	490	19.29	94,8	28	4,02	2.70	40-61	100
EH36080-	MXX	100	130	127,0	5.00	142,0	5.59	10,5	150	31	450	650	25.59	80,0	24	5,62	3.78	40-61	100
EH36096-	MXX	100	150	152,4	6.00	169,0	6.65	10,5	150	31	450	760	29.92	80,0	24	8,20	5.51	40-61	100
EH3608A-	MXX	20	200	203,2	8.00	224,0	8.82	10,5	150	31	450	1120	44.09	80,0	24	12,54	8.43	20	20,25
EH360160-	MXX	20	250	254,0	10.00	276,0	10.87	7,0	100	21	300	1625	63.98	80,0	24	16,61	11.16	10	20,25
EH360160A-	MXX	20	250	254,0	10.00	279,0	10.99	10,5	150	31	450	1525	60.04	80,0	24	18,17	12.21	10	20
EH360192-	MXX	20	305	304,8	12.00	327,0	12.87	7,0	100	21	300	2015	79.33	80,0	24	19,60	13.17	10	20,25
EH360192A-	MXX	20	305	304,8	12.00	329,0	12.95	10,5	150	31	450	1950	76.77	80,0	24	20,52	13.79	10	20

Suction & Discharge

lack A Refer to warnings and safety information on pages 0-1 - 0-16.

Use of damaged hose or improper use may result in bodily injury or property damage. Please consult Eaton catalog or Technical Support for proper application.

EHT005

Medium Duty Suction & Discharge

EATON MEDIUM DUTY SUCTION & DISCHARGE EHT005

Construction:

Tube: PVC spiral **Cover:** PVC

Operating Temperature:

-5°C to +60° C (+23°F to +140°F)

Application:

• For medium-duty suction and delivery of water, salt water, light chemicals

Markets:

- Agriculture
- Industry
- Construction

Type of Couplings:

- Cam & Groove
- Combination nipples

#				<u> </u>	(<u>)</u>	¾ (7)	\in	45	A	 	→
Part No	0.			Hose	e I.D.		irst sure		mum Radius	Vacı	uum	We	ight	Len	igth
	mtr	ft	DN	mm	in			bar	psi	mm	in	kg/m	lbs/ft	mtr	ft
EHT005-12GN-	MXX	150	19	19,0	0.75	32	464	130	5.12	88,0	26	0,36	0.24	30,50	150
EHT005-16GN-	MXX	150	25	25,4	1.00	28	406	140	5.51	88,0	26	0,48	0.32	30,50	150
EHT005-19GN-	MXX	N/A		30,0	1.18	24	348	145	5.71	88,0	26	0,55	0.37	30,50	N/A
EHT005-20GN-	MXX	150	31	31,8	1.25	24	348	150	5.91	88,0	26	0,58	0.39	30,50	150
EHT005-22GN-	MXX	N/A		35,0	1.38	24	348	160	6.30	88,0	26	0,64	0.43	30,50	N/A
EHT005-24GN-	MXX	150	38	38,1	1.50	24	348	180	7.09	88,0	26	0,67	0.45	30,50	150
EHT005-25GN-	MXX	N/A		40,0	1.57	24	348	190	7.48	88,0	26	0,70	0.47	30,50	N/A
EHT005-28GN-	MXX	N/A		45,0	1.77	22	319	200	7.87	88,0	26	0,87	0.58	30,50	N/A
EHT005-32GN-	MXX	150	51	50,8	2.00	22	319	220	8.66	88,0	26	0,98	0.66	30,50	150
EHT005-35GN-	MXX	N/A		55,0	2.17	20	290	250	9.84	88,0	26	1,08	0.73	30,50	N/A
EHT005-38GN-	MXX	N/A		60,0	2.36	20	290	290	11.42	88,0	26	1,25	0.84	30,50	N/A
EHT005-40GN-	MXX	150	60	63,5	2.50	20	290	300	11.81	88,0	26	1,35	0.91	30,50	150
EHT005-44GN-	MXX	N/A		70,0	2.76	18	261	350	13.78	88,0	26	1,58	1.06	30,50	N/A
EHT005-48GN-	MXX	150	80	76,2	3.00	18	261	380	14.96	88,0	26	1,70	1.14	30,50	150
EHT005M80GN-	MXX	N/A		80,0	3.15	15	218	400	15.75	88,0	26	1,80	1.21	20,30	N/A
EHT005-56GN-	MXX	N/A		90,0	3.54	15	218	440	17.32	77,9	23	2,10	1.41	20,30	N/A
EHT005-64GN-	MXX	150	102	101,6	4.00	14	203	490	19.29	77,9	23	2,60	1.74	20,30	150
EHT005-69GN-	MXX	N/A		110,0	4.33	13	189	540	21.26	77,9	23	2,90	1.95	20,30	N/A
EHT005-76GN-	MXX	N/A		120,0	4.72	13	189	660	25.98	67,7	20	3,20	2.15	20,30	N/A
EHT005-80GN-	MXX	N/A		127,0	5.00	12	174	690	27.17	67,7	20	3,65	2.45	20,30	N/A
EHT005-96GN-	MXX	30	150	152,4	6.00	11	160	800	31.50	67,7	20	5,10	3.43	20,30	30
EHT005-128GN-	MXX	N/A		203,0	8.00	9	131	1250	49.21	57,6	17	7,85	5.28	10	N/A

^{*} Product also available in CL-Clear, GY-Gray, OG-Olive Green

Discharge

Refer to warnings and safety information on pages 0-1 – 0-16.

Use of damaged hose or improper use may result in bodily injury or property damage. Please consult Eaton catalog or Technical Support for proper application.

EHW029

OTTER™ Layflat Water Discharge



Construction:

Tube: EPDM

Reinforcement: High-tensile

synthetic textile Cover: EPDM

Operating Temperature:

-40°C to +120°C $(-40^{\circ}F to +248^{\circ}F)$

Application:

• For water discharge

Markets:

- Agriculture
- Construction
- Equipment rental
- Mining
- Ship building
- Oil and gas exploration
- Tank truck

Type of Couplings:

- Shank type male x female
- Cam and groove

#				Ţ.	Ç				Ø		<u>C</u>	Ą	<u> </u>	ŀ	\rightarrow
Part No				Hose	I.D.	Hose	O.D.	Max (Press			rst sure	Wei	ght	Le	ngth
	mtr	ft	DN	mm	in	mm	in	bar	psi	bar	psi	kg/m	lbs/ft	mtr	ft
EHW029-20-		100	31	31,8	1.25	38,0	1.50	10,5	150	31,5	450	0,45	0.30		100
EHW029-24-		100	38	38,1	1.50	44,0	1.73	10,5	150	31,5	450	0,52	0.35		100
EHW029-32-		100	51	50,8	2.00	57,0	2.24	10,5	150	31,5	450	0,73	0.49		100
EHW029-40-		100	60	63,5	2.50	70,0	2.76	10,5	150	31,5	450	0,90	0.60		100
EHW029-48-		100	80	76,2	3.00	83,0	3.27	10,5	150	31,5	450	1,15	0.77		100
EHW029-64-		100	102	101,6	4.00	109,0	4.29	10,5	150	31,5	450	1,67	1.12		100
EHW029-80-		100	130	127,0	5.00	136,0	5.35	10,5	150	31,5	450	2,51	1.69		100
EHW029-96-		100	150	152,4	6.00	162,0	6.38	10,5	150	31,5	450	3,36	2.26		100
EHW029-128-		100	200	203,2	8.00	216,5	8.52	10,5	150	31,5	450	5,94	3.99		20, 100
EHW029-160-		100	250	254,0	10.00	268,0	10.55	10,5	150	31,5	450	8.00	5.37		20, 100
EHW029-192-		100	305	304,8	12.00	320,0	12,60	10,5	150	31,5	450	8,70	5.84		20, 100

Discharge

Refer to warnings and safety information on pages 0-1-0-16.

Use of damaged hose or improper use may result in bodily injury or property damage. Please consult Eaton catalog or Technical Support for proper application.

EHW003

Medium Duty Water Discharge

TS EN ISO 1403 Type 2



Construction:

Tube: Synthetic rubber

Reinforcement: High-tensile

synthetic textile

Cover: Weather and ozone resistant synthetic rubber

Operating Temperature:

-25°C to +70°C $(-13^{\circ}F \text{ to } +158^{\circ}F)$

Application:

• For water discharge

Markets:

- Construction
- Industrial
- Agricultural

Type of Couplings:

- Cam and groove
- Combination nipple

#			IO		\bigcirc		Ø			<u>C</u>	<u> </u>	2	├	→	
Part N	о.			Hose	I.D.	Hose	O.D.	Max (Press			rst sure	Wei	ight	Len	gth
	mtr	ft	DN	mm	in	mm	in	bar	psi	bar	psi	kg/m	lbs/ft	mtr	ft
EHW003-06BK-	MXX	100	10	9,5	0.38	17,0	0.67	10,5	150	31,0	450	0,23	0.16	40-61	100
EHW003-08BK-	MXX	100	12	12,7	0.50	20,0	0.79	10,5	150	31,0	450	0,28	0.19	40-61	100
EHW003-10BK-	MXX	100	16	15,9	0.64	23,0	0.91	10,5	150	31,0	450	0,32	0.22	40-61	100
EHW003-12BK-	MXX	100	19	19,0	0.75	27,0	1.06	10,5	150	31,0	450	0,44	0.29	40-61	100
EHW003-16BK-	MXX	100	25	25,4	1.00	33,0	1.30	10,5	150	31,0	450	0,50	0.34	40-61	100
EHW003-20BK-	MXX	100	31	31,8	1.25	41,0	1.61	10,5	150	31,0	450	0,75	0.50	40-61	100
EHW003-24BK-	MXX	100	38	38,0	1.50	47,0	1.85	10,5	150	31,0	450	0,90	0.60	40-61	100
EHW003-28BK-	MXX	100	45	44,5	1.75	54,0	2.13	10,5	150	31,0	450	1,10	0.74	40-61	100
EHW003-32BK-	MXX	100	51	50,8	2.00	60,0	2.36	10,5	150	31,0	450	1,18	0.80	40-61	100
EHW003-40BK-	MXX	100	60	63,5	2.50	74,0	2.91	10,5	150	31,0	450	1,67	1.12	40-61	100
EHW003-44BK-	MXX	100	70	70,0	2.75	82,0	3.23	10,5	150	31,0	450	2,06	1.39	40-61	100
EHW003-48BK-	MXX	100	80	76,2	3.00	88,0	3.46	10,5	150	31,0	450	2,19	1.47	40-61	100
EHW003-64BK-	MXX	100	102	101,6	4.00	115,0	4.53	10,5	150	31,0	450	3,29	2.21	40-61	100
EHW003-80BK-	MXX	100	130	127,0	5.00	140,0	5.51	10,5	150	31,0	450	3,86	2.60	40-61	100
EHW003-96BK-	MXX	100	150	152,4	6.00	165,0	6.50	10,5	150	31,0	450	4,56	3.07	40-61	100
EHW003-128BK-	MXX	20	200	203,2	8.00	222,0	8.74	10,5	150	31,0	450	8,11	5.45	20-40	20
EHW003-160BK-	MXX	20	250	254,0	10.00	270,0	10.63	10,5	150	31,0	450	10,67	7.17	20	20

Discharge

Refer to warnings and safety information on pages 0-1 – 0-16.

Use of damaged hose or improper use may result in bodily injury or property damage. Please consult Eaton catalog or Technical Support for proper application.

EHW001

Layflat Water Discharge



Construction:

Tube: Synthetic rubber Reinforcement: High-tensile

synthetic textile

Cover: Weather resistant

synthetic rubber

Operating Temperature:

-25°C to +70°C (-13°F to +158°F)

Application:

• For discharge of water in agricultural and industrial applications

Markets:

- Construction
- Industrial
- Agricultural

Type of Couplings:

- Shank type male x female
- Cam and groove

#				10	Į(O)				\bigcirc		<u> </u>	A]	<u> </u>		
Part No).			Hose I.D.		Hose O.D.		Max (Press			rst sure	Wei	ght	Lei	ngth
	mtr	ft	DN	mm	in	mm	in	bar	psi	bar	psi	kg/m	lbs/ft	mtr	ft
EHW001-32-	MXX	100	51	50,8	2.00	57,0	2.24	10,5	150	31	450	0,79	0.53	40-61	100
EHW001-40-	MXX	100	60	63,5	2.50	70,0	2.76	10,5	150	31	450	0,99	0.66	40-61	100
EHW001-44-	MXX	100	70	70,0	2.75	77,0	3.03	10,5	150	31	450	1,14	0.79	40-61	100
EHW001-48-	MXX	100	80	76,2	3.00	83,0	3.27	10,5	150	31	450	1,23	0.83	40-61	100
EHW001-64-	MXX	100	102	101,6	4.00	109,0	4.29	10,5	150	31	450	1,79	1.20	40-61	100
EHW001-80-	MXX	100	130	127,0	5.00	136,0	5.35	10,5	150	31	450	2,65	1.78	40-61	100
EHW001-96-	MXX	100	150	152,4	6.00	162,0	6.38	10,5	150	31	450	3,56	2.39	40-61	100
EHW001-128-	MXX	100	200	203,2	8.00	217,0	8.54	10,5	150	31	450	6,29	4.23	20-40	20,100
EHW001-160-	MXX	100	250	254,0	10.00	268,0	10.55	10,5	150	31	450	8,28	5.56	20	20,100

Discharge

Refer to warnings and safety information on pages 0-1-0-16.

Use of damaged hose or improper use may result in bodily injury or property damage. Please consult Eaton catalog or Technical Support for proper application.

H0307 and H0379 **LEADER™ Water Discharge**



Construction:

Tube: EPDM

Reinforcement: 2-ply, 2 or 4-spiral fiber Cover: EPDM

Operating Temperature:

-23°C to +66°C (-10°F to +150°F)

Application:

• For water discharge

Markets:

- Mining
- Construction
- Equipment rental
- · Ship building
- Tank truck

Type of Couplings:

- Cam and groove
- Combination nipple

#				1.0	Ď.	10		0)		0	Ą	<u> </u>	ŀ	\rightarrow
Part No).			Hose	I.D.	Hose	O.D.	Max (Press		Bu Pres	rst sure	Wei	ght	Le	ngth
H0307	mtr	ft	DN	mm	in	mm	in	bar	psi	bar	psi	kg/m	lbs/ft	mtr	ft
H030724-		100	38	38,1	1.50	45,7	1.80	7,0	100	20,7	300	0,85	0.57		100
H030732-		100	51	50,8	2.00	58,7	2.31	7,0	100	20,7	300	1,09	0.73		100
H030740-		100	60	63,5	2.50	73,5	2.89	7,0	100	20,7	300	1,34	0.90		100
H030748-		100	80	76,2	3.00	86,5	3.41	7,0	100	20,7	300	1,64	1.10		100
H030764-		100	102	101,6	4.00	111,9	4.41	7,0	100	20,7	300	2,16	1.45		100
H030796		50	150	152,4	6.00	161,8	6.37	5,5	80	17,2	250	3,18	2.14		50
H0379															
H037924-		100	38	38,1	1.50	52,4	2.06	10,5	150	31	450	0,95	0.64		100
H037932-		100	51	50,8	2.00	65,1	2.56	10,5	150	31	450	1,26	0.85		100
H037940-		100	60	63,5	2.50	73,9	2.91	10,5	150	31	450	1,55	1.04		100
H037948-		100	80	76,2	3.00	90,5	3.56	10,5	150	31	450	1,83	1.23		100
H037964-		100	102	101,6	4.00	115,9	4.56	10,5	150	31	450	2,40	1.61		100
H037980-		100	130	127,0	5.00	137,5	5.41	10,5	105	31	450	3,08	2.07		100
H037996-		100	150	152,4	6.00	163,9	6.45	10,5	150	31	450	3,79	2.55		50,100

Discharge

Refer to warnings and safety information on pages 0-1 – 0-16.

Use of damaged hose or improper use may result in bodily injury or property damage. Please consult Eaton catalog or Technical Support for proper application.

EHW012

Low Pressure Layflat Water Discharge*



Construction:

Tube: Synthetic rubber

Reinforcement: High-tensile

synthetic textile

Cover: Weather resistant

synthetic rubber

Operating Temperature:

-25°C to +70°C (-13°F to +158°F)

Application:

• For water discharge

Markets:

- Construction
- Industrial
- Agriculture

Type of Couplings:

- Shank type male x female
- Cam and groove

#			1	1	Ć.			(9		<u>C</u>	A)	<u> </u>	ļ	→
Part N	lo.			Hose	I.D.	Hose	O.D.	Max Pres		Bu Pres	rst sure	Wei	ght	Leng	gth
	mtr	ft	DN	mm	in	mm	in	bar	psi	bar	psi	kg/m	lbs/ft	mtr	ft
EHW012-32-*	MXX	100	51	50.8	2.00	56	2.20	5,0	75	15,0	225	0,71	0.47	40-61	100
EHW012-40-*	MXX	100	60	63,5	2.50	69	2.72	5,0	75	15,0	225	0,87	0.59	40-61	100
EHW012-44-*	MXX	100	70	70,0	2.75	76	2.99	5,0	75	15,0	225	1,03	0.69	40-61	100
EHW012-48-*	MXX	100	80	76,2	3.00	82	3.23	5,0	75	15,0	225	1,09	0.73	40-61	100
EHW012-64-*	MXX	100	102	101,6	4.00	108	4.25	5,0	75	15,0	225	1,59	1.07	40-61	100
EHW012-80-*	MXX	100	130	127,0	5.00	134	5.28	5,0	75	15,0	225	2,15	1.44	40-61	100
EHW012-96-*	MXX	100	150	152,4	6.00	160	6.30	5,0	75	15,0	225	2,72	1.83	40-61	100
EHW012-128-*	MXX	20	200	203,2	8.00	212	8.35	5,0	75	15,0	225	4,16	2.80	20-40	20
EHW012-160-*	MXX	20	250	254,0	10.00	264	10.39	5,0	75	15,0	225	6,04	4.06	20	20
EHW012-192-*	MXX	20	305	304,8	12.00	315	12.40	5,0	75	15,0	225	7,08	4.76	20	20
EHW012-224-*	MXX	20	350	355,6	14.00	367	14.45	5,0	75	15,0	225	9,04	6.07	6	20
EHW012-256-*	MXX	20	406	406,4	16.00	417	16.42	5,0	75	15,0	225	10,72	7.20	6	20
EHW012-320-*	MXX	20	508	508,0	20.00	519	20.43	5,0	75	15,0	225	12,21	8.20	6	20

^{*} Product is not stocked and only available as an MTO item.

Discharge

EHT305 & EHT306

Flame Resistant MSHA Flat Delivery

MSHA IC-26110

EATON MINE FLAT DELIVERY EHT306

Construction:

Tube: Flame resistant PVC/NBR lining

Reinforcement: High-tensile

synthetic textile

Cover: Flame resistant PVC

Operating Temperature:

-5°C to +60°C (+23°F to +140°F)

Application:

• Dewatering in mines and quarries

Markets:

Mining

Type of Couplings:

- Cam and groove
- Combination nipples

Contact coupling manufacturer for attachment procedure and other coupling recommendations

Part N	# No.			Hose		Max Pres	•	Bu Pres	rst	∆_] Wei	ght	ļ← Len	→ gth
EHT305	mtr	ft	DN	mm	in	bar	psi	bar	psi	kg/m	lbs/ft	mtr	ft
EHT305-24RD-	M100	300	38	38,1	1.50	10,0	145	30,0	435	0,33	0.22	100	300
EHT305-32RD-	M100	300	51	50,8	2.00	10,0	145	30,0	435	0,51	0.34	100	300
EHT305-40RD-	M100	300	60	63,5	2.50	10,0	145	30,0	435	0,75	0.50	100	300

EHT306

EHT306-24RD-	M100	300	38	38.1	1.50	14.0	203	42.0	609	0.37	0.25	100	300
				/		, ,		, -		- / -			
EHT306-32RD-	M100	300	51	50,8	2.00	14,0	203	42,0	609	0,54	0.36	100	300
EHT306-32RD-	M100	300	60	63,5	2.50	14,0	203	42,0	609	0,77	0.52	100	300

Discharge

EHT303

Medium Duty Discharge



Construction:

Tube: PVC/NBR lining

Reinforcement: High-tensile

synthetic textile **Cover:** PVC

Operating Temperature:

-5°C to +60° C (+23°F to +140°F)

Application:

• Medium duty discharge of water in agriculture and industry

Markets:

- Agriculture
- Industry

Type of Couplings:

- Cam and groove
- Combination nipples

#				1.0	Ď,		9			4	<u>a</u>	ļ-	+
Part N	No.			Hose	ı.D.	Max Pres		Bu Pres		Wei	ight	Leng	ıth
	mtr	ft	DN	mm	in	bar	psi	bar	psi	kg/m	lbs/ft	mtr	ft
EHT303M20RD-	M100	N/A		20,0	0.79	10,0	145	30,0	435	0,16	0.11	50,100	N/A
EHT303-16RD-	M100	N/A	25	25,4	1.00	10,0	145	30,0	435	0,20	0.13	50,100	N/A
EHT303-19RD-	M100	N/A		30,0	1.18	10,0	145	30,0	435	0,23	0.15	50,100	N/A
EHT303-20RD-	M100	N/A	31	31,8	1.25	9,0	130	28,0	400	0,24	0.16	50,100	N/A
EHT303-22RD-	M100	N/A		35,0	1.38	8,0	115	24,0	350	0,28	0.19	50,100	N/A
EHT303-24RD-	M100	300	38	38,1	1.50	8,0	115	24,0	350	0,30	0.20	50,100	300
EHT303-25RD-	M100	N/A		40,0	1.57	8,0	115	24,0	350	0,33	0.22	50,100	N/A
EHT303-28RD-	M100	N/A		45,0	1.77	8,0	115	24,0	350	0,36	0.24	50,100	N/A
EHT303-32RD-	M100	300	51	50,8	2.00	8,0	115	24,0	350	0,41	0.28	50,100	300
EHT303-35RD-	M100	N/A		55,0	2.17	8,0	115	24,0	350	0,49	0.33	50,100	N/A
EHT303-38RD-	M100	N/A		60,5	2.38	8,0	115	24,0	350	0,54	0.36	50,100	N/A
EHT303-40RD-	M100	300	60	63,5	2.50	8,0	115	24,0	350	0,57	0.38	50,100	300
EHT303-44RD-	M100	N/A		70,0	2.76	7,0	100	21,0	305	0,62	0.42	50,100	N/A
EHT303-48RD-	M100	300	80	76,2	3.00	7,0	100	21,0	305	0,69	0.46	50,100	300
EHT303-51RD-	M100	N/A		81,0	3.19	7,0	100	21,0	305	0,74	0.50	50,100	N/A
EHT303M84RD-	M100	N/A		84,0	3.31	7,0	100	21,0	305	0,77	0.52	50,100	N/A
EHT303-56RD-	M100	N/A		90,0	3.54	7,0	100	21,0	305	0,87	0.58	50,100	N/A
EHT303-64RD-	M100	300	102	101,6	4.00	7,0	100	21,0	305	1,00	0.67	50,100	300
EHT303-69RD-	M100	N/A		110,0	4.33	7,0	100	21,0	305	1,15	0.77	50,100	N/A
EHT303-80RD-	M100	N/A	130	127,0	5.00	6,0	90	18,0	260	1,35	0.91	50,100	300
EHT303-96RD-	M50	150	150	152,4	6.00	4,0	60	12,1	175	1,65	1.11	50	150
EHT303-128RD-	M50	150	200	203,2	8.00	2,5	35	7,5	110	2,30	1.55	50	150

Discharge

EHT301

Light Duty Discharge



Construction:

Tube: PVC lining

Reinforcement: High-tensile

synthetic textile

Cover: PVC

Operating Temperature:

-5°C to +60°C (+23°F to +140°F)

Application:

 Light duty discharge of water in agriculture and industry

Markets:

- Agriculture
- Industry

Type of Couplings:

- Cam and groove
- Combination nipples

	#			1	Ć.		9		<u>C</u>	Ą	<u>^</u>	ļ-	+
Part N	No.			Hose	l.D.	Max Pres			ırst sure	Wei	ght	Leng	th
	mtr	ft	DN	mm	in	bar	psi	bar	psi	kg/m	lbs/ft	mtr	ft
EHT301-20BU-	M100	N/A	31	31,8	1.25	5,0	75	14,0	200	0,18	0.12	50,100	N/A
EHT301-24BU-	M100	300	38	38,1	1.50	4,0	60	12,0	175	0,21	0.14	50,100	300
EHT301-32BU-	M100	300	51	50,8	2.00	4,0	60	12,0	175	0,28	0.19	50,100	300
EHT301-38BU-	M100	N/A		60,5	2.38	3,5	50	10,0	145	0,33	0.22	50,100	N/A
EHT301-40BU-	M100	300	60	63,5	2.50	3,5	50	10,0	145	0,36	0.24	50,100	300
EHT301-48BU-	M100	300	80	76,2	3.00	3,5	50	10,0	145	0,42	0.28	50,100	300
EHT301-51BU-	M100	N/A		81,0	3.19	3,0	45	8,0	115	0,46	0.31	50,100	N/A
EHT301-64BU-	M100	300	102	101,6	4.00	3,0	45	8,0	115	0,60	0.40	50,100	300
EHT301-96BU-	M50	150	150	152,4	6.00	2,5	40	7,0	100	1,20	0.81	50	150

Specialty

Refer to warnings and safety information on pages 0-1 – 0-16.

Use of damaged hose or improper use may result in bodily injury or property damage. Please consult Eaton catalog or Technical Support for proper application.

H1196

ROYALFLEX™ Water

EATON ROYALFLEX 1196 HOSE

Construction:

Tube: Thermoplastic vinyl nitrile

Reinforcement: 100% polyester and helical wire

Cover: Thermoplastic

vinyl nitrile

Operating Temperature:

-29°C to +82°C (-20°F to +180°F)

Application:

- Transfer of water, liquid diluted fertilizers and pesticides
- Pumping, suction, and discharge of water and slurries

Markets:

- Petroleum industry
- Oil and gas exploration
- Tank trucks
- Waste hauling
- Batch plants

Type of Couplings:

- Male NPT
- Cam and groove

#		IĆ))	10)	C)	¾ (<u> </u>	ſ	7)(€	4	Δ	 	>
Part No.		Hose	e I.D.	Hose	O.D.	Max (Press	Oper sure		ırst ssure		mum Radius	Vacu	ıum	Wei	ight	Len	gth
	DN	mm	in	mm	in	bar	psi	bar	psi	mm	in	kPa	in/Hg	kg/m	lbs/ft	mtr	ft
H119624	38	38,1	1.50	50,8	2.00	20,7	300	83	1200	152,4	6.00	100	30	1,19	0.81	15,2	50
H119624-100	38	38,1	1.50	50,8	2.00	20,7	300	83	1200	152,4	6.00	100	30	1,19	0.81	30,5	100
H119624-120	38	38,1	1.50	50,8	2.00	20,7	300	83	1200	152,4	6.00	100	30	1,19	0.81	36,6	120
H119632	51	50,8	2.00	63,5	2.50	20,7	300	83	1200	203,2	8.00	100	30	1,64	1.10	15,2	50
H119632-100	51	50,8	2.00	63,5	2.50	20,7	300	83	1200	203,2	8.00	100	30	1,64	1.10	30,5	100
H119632-120	51	50,8	2.00	63,5	2.50	20,7	300	83	1200	203,2	8.00	100	30	1,64	1.10	36,6	120
H119640	60	63,5	2.50	76,2	3.00	20,7	300	83	1200	254,0	10.00	100	30	1,99	1.34	15,2	50
H119640-100	60	63,5	2.50	76,2	3.00	20,7	300	83	1200	254,0	10.00	100	30	1,99	1.34	30,5	100
H119640-120	60	63,5	2.50	76,2	3.00	20,7	300	83	1200	254,0	10.00	100	30	1,99	1.34	36,0	120
H119648	80	76,2	3.00	88,9	3.50	17,2	250	70	1000	304,8	12.00	100	30	2,98	2.00	15,2	50
H119648-100	80	76,2	3.00	88,9	3.50	17,2	250	70	1000	304,8	12.00	100	30	2,98	2.00	30,5	100
H119648-120	80	76,2	3.00	88,9	3.50	17,2	250	70	1000	304,8	12.00	100	30	2,98	2.00	36,6	120
H119664	102	101,6	4.00	114,3	4.50	13,8	200	41	600	406,4	16.00	100	30	4,05	2.72	15,2	50
H119664-100	102	101,6	4.00	114,3	4.50	13,8	200	41	600	406,4	16.00	100	30	4,05	2.72	30,5	100
H119664-120	102	101,6	4.00	114,3	4.50	13,8	200	41	600	406,4	16.00	100	30	4,05	2.72	36,6	120

^{*}Additional lengths available

Specialty

Refer to warnings and safety information on pages 0-1 – 0-16.

Use of damaged hose or improper use may result in bodily injury or property damage. Please consult Eaton catalog or Technical Support for proper application.

EHW028

Heavy Duty MSHA Mine Spray



Construction:

Tube: Oil-mist resistant NBR blend

Reinforcement: High-tensile

steel wire

Cover: MSHA pin-pricked

neoprene blend

Operating Temperature:

-35°C to +100°C (-31°F to +212°F)

Application:

• High pressure air in mines

Markets:

- Mining
- Construction
- Equipment rental

Type of Couplings:

• Male NPT

#	 ‡			10	<u> </u>		$\overline{\mathbb{C}}$		9		0	ſí	<u> </u>	A)	À	 	→
Part I	No.			Hose	ı I.D.	Hose	O.D.		Oper ssure		rst sure		mum Radius	Wei	ight	Le	ngth
	mtr	ft	DN	mm	in	mm	in	bar	psi	bar	psi	mm	in	kg/m	lbs/ft	mtr	ft
EHW028-08-	MXX	100	12	12,7	0.50	24,4	0.94	70,0	1000	20,7	3000	150	5.91	0,60	0.40	40-61	50, 100
EHW028-12-	MXX	100	19	19,0	0.75	28,0	1.10	70,0	1000	20,7	3000	203	9.06	0,61	0.41	40-61	50, 100
EHW028-16-	MXX	100	25	25,4	1.00	34,3	1.35	70,0	1000	20,7	3000	305	12.01	0,82	0.55	40-61	50, 100
EHW028-20-	MXX	100	31	31,8	1.25	41,4	1.63	70,0	1000	20,7	3000	385	15.16	1,10	0.74	40-61	50, 100
EHW028-24-	MXX	100	38	38,1	1.50	48,0	1.89	70,0	1000	20,7	3000	455	17.91	1,41	0.95	40-61	50, 100
EHW028-32-	MXX	100	51	50,8	2.00	62,0	2,44	70,0	1000	20,7	3000	610	24.02	2,19	1.47	40-61	50, 100
EHW028-40-	MXX	100	60	63,5	2.50	82,0	3,23	70,0	1000	20,7	3000	765	30.12	3,93	2.64	40-61	50, 100

Specialty

Refer to warnings and safety information on pages 0-1 – 0-16.

Use of damaged hose or improper use may result in bodily injury or property damage. Please consult Eaton catalog or Technical Support for proper application.

H345

Pressure Washer



Construction:

Tube: Oil-resistant Nitrile (RMA Class A)

Reinforcement:

1-braid wire

Cover: Vinyl nitrile MSHA approved

Operating Temperature:

-18°C to +93°C $(0^{\circ}F to +200^{\circ}F)$

Application:

- High pressure cleaning and degreasing
- Washdown of food processing equipment
- Pressure wash engines, equipment, tanks, building, etc.

Markets:

- Construction
- Food
- Marine
- Agriculture
- Oil exploration/drilling
- General industry
- Mining

Type of Couplings:

- TTC Fittings
- "Z" Series

#		Į (C);		\supset		9		D	S i	<u> </u>	A)	<u> </u>	-	→
Part No.		Hose	l.D.	Hose	O.D.		perating sure		urst ssure		mum Radius	Wei	ight	Leng	gth
	DN	mm	in	mm	in	bar	psi	bar	psi	mm	in	kg/m	lbs/ft	mtr	ft
H34504	6	6,4	0.25	12,1	0.48	207	3000	828	12000	50,8	2.00	0,19	0.13	15,2	50
H34504-100	6	6,4	0.25	12,1	0.48	207	3000	828	12000	50,8	2.00	0,19	0.13	30,5	100
H34504-250R	6	6,4	0.25	12,1	0.48	207	3000	828	12000	50,8	2.00	0,19	0.13	76,2	250
H34504-500R	6	6,4	0.25	12,1	0.48	207	3000	828	12000	50,8	2.00	0,19	0.13	152,4	500
H34506	10	9,5	0.38	16,0	0.63	207	3000	828	12000	63,5	2.50	0,31	0.21	15,2	50
H34506-100	10	9,5	0.38	16,0	0.63	207	3000	828	12000	63,5	2.50	0,31	0.21	30,5	100
H34506-250R	10	9,5	0.38	16,0	0.63	207	3000	828	12000	63,5	2.50	0,31	0.21	76,2	250
H34506-500R	10	9,5	0.38	16,0	0.63	207	3000	828	12000	63,5	2.50	0,31	0.21	152,4	500
H34508	12	12,7	0.50	20,1	0.79	207	3000	828	12000	88,9	3.50	0,46	0.31	15,2	50
H34508-100	12	12,7	0.50	20,1	0.79	207	3000	828	12000	88,9	3.50	0,46	0.31	30,5	100
H34508-250R	12	12,7	0.50	20,1	0.79	207	3000	828	12000	88,9	3.50	0,46	0.31	76,2	250
H34508-500R	12	12,7	0.50	20,1	0.79	207	3000	828	12000	88,9	3.50	0,46	0.31	152,4	500

Sewer Cleaning

FC701

Eaton GATOR™ Hose



Construction:

Tube: Blue elastomer tube **Reinforcement:** Single braid, high strength textile

Cover: Orange ether-based

polyurethane

Operating Temperature:

-40°C to +66°C (-40°F to +150°F)

Application:

• High-pressure sewer cleaning

Agency Listing:

Meets WEMI specifications

Markets:

• Waste management

Type of Couplings:

Contact coupling manufacturer for attachment procedure and other coupling recommendations

# Part No.			Hose I.D		Hose	O.D.	Max Pres	Oper sure	В	urst ssure	Minir Bend F	num	ے Wei		Color	←→ Length
		DN	mm	in	mm	in	bar	psi	bar	psi	mm	in	kg/m	lbs/ft		
FC701-12XXX*	-12	19	19,1	0.75	29,2	1.15	172	2,500	430,9	6,250	241,3	9.50	0.40	0.27	Orange	Bulk
FC701-16XXX*	-16	25	25,7	1.01	35,8	1.41	172	2,500	430,9	6,250	304,8	12.00	0.54	0.36	Orange	Bulk
FC701-20XXX*	-20	31	32,0	1.26	45,5	1.79	172	2,500	430,9	6,250	304,8	12.00	0.86	0.58	Orange	Bulk

FC701-12 Gator Hose with FJ9372-1212S Fittings

Reel Length ft
100
200
300
400
500
600
800
1000

FC701-16 Gator Hose with FJ9372-1616S Fittings

Part Number	Reel Length ft
FB7186-0008	100
FB7186-0026	150
FB7186-0009	200
FB7186-0016	250
FB7186-0013	300
FB7186-0004	400
FB7186-0001	500
FB7186-0002	600
FB7186-0005	700
FB7186-0006	800
FB7186-0019	900
FB7186-0018	1000
FB7186-0049	1200

FC701-20 Gator Hose with FJ9372-2020S Fittings

Part Number	Reel Length ft
FB7186-0039	100
FB7186-0040	150
FB7186-0015	200
FB7186-0022	250
FB7186-0045	300
FB7186-0011	400
FB7186-0010	500
FB7186-0012	600
FB7186-0027	700
FB7186-0044	800
FB7186-0024	1000
FB7186-0042	1200
·	

Sewer Cleaning

FC702

Eaton GATOR™ Hose



Construction:

Tube: Blue elastomer tube **Reinforcement:** Single braid, high strength textile

Cover: Blue ether-based

polyurethane

Operating Temperature:

-40°C to +66°C (-40°F to +150°F)

Application:

• High-pressure sewer cleaning

Agency Listing:

Meets WEMI specifications

Markets:

Waste management

Type of Couplings:

Contact coupling manufacturer for attachment procedure and other coupling recommendations

# Part No.		I	IO Hose I.D		Hose	_)		Oper ssure	Ві	urst ssure	Minir Bend F	num	ے Wei	_	Color	←→ Length
		DN	mm	in	mm	in	bar	psi	bar	psi	mm	in	kg/m	lbs/ft		
FC702-12XXX*	-12	19	19,1	0.75	30,2	1.19	207	3,000	517,1	7,500	241,3	9.50	0,43	0.29	Blue	Bulk
FC702-16XXX*	-16	25	25,7	1.01	35,8	1.41	207	3,000	517,1	7,500	304,8	12.00	0,54	0.36	Blue	Bulk

^{*}Sold as assemblies only. Reference assembly part numbers below

FC702-12 Gator Hose with FJ5020-1212S Fittings

With FJ5020-1212	S Fittings
Part Number	Reel Length ft
FB7187-0020	100
FB7187-0019	150
FB7187-0013	200
FB7187-0010	300
FB7187-0004	400
FB7187-0005	500
FB7187-0006	600
FB7187-0029	700
FB7187-0016	800
FB7187-0011	900
FB7187-0014	1000

FC702-16 Gator Hose with FJ9372-1616S Fittings

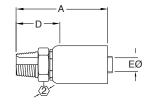
Part Number	Reel Length ft
FB7187-0012	50
FB7187-0008	100
FB7187-0028	150
FB7187-0009	200
FB7187-0022	250
FB7187-0007	300
FB7187-0002	400
FB7187-0001	500
FB7187-0003	600
FB7187-0015	700
FB7187-0017	800
FB7187-0018	1000

Sewer Cleaning

Permanent Fittings, GATOR™ Hose

Male Pipe (Swage Only)

Fittings for use with hose: FC701, FC702

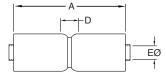


# Part Number	Terminal End	Thread		Hose Size		A.		O : Off ctor	E	Ø	<u></u>	2
	Dash Size		DN	Dash Size	mm	in	mm	in	mm	in	in	in
FJ9372-1212S	-12	3/4- 14	19	-12	81,3	3.20	34,3	1.35	14,7	0.58		1.12
FJ5020-1212S*	-12	3/4 - 14	19	-12	81,3	3.20	34,3	1.35	14,7	0.58		1.37
FJ9372-1616S	-16	1 - 11 1/2	25	-16	94,5	3.72	40,1	1.58	19,8	0.78		1.37
FJ9372-2020S	-20	1 1/4 - 11 1/2	31	-20	110,5	4.35	50,5	1.99	25,9	1.02		1.87

^{*}For FC702-12 hose only.

Hose Mender Fitting (Swage Only)

Fittings for use with hose: FC701, FC702



# Part Number	Terminal End	Thread	Hose	O Size	,	A.		Off tor	E	ø	(1)	<u></u>
	Dash Size		DN	Dash Size	mm	in	mm	in	mm	in	in	in
FJ9373-1212S	-12		19	-12	85,9	3.38	9,7	0.38	14,7	0.58		
FJ5021-1212S*	-12	_	19	-12	85,9	3.38	9,7	0.38	14,7	0.58		
FJ7938-1616S	-16	_	25	-16	101,6	4.00	11,7	0.46	20,6	0.81		
FJ9373-2020S	-20	_	31	-20	124,7	4.91	13,2	0.52	25,9	1.02		

^{*}For FC702-12 hose only.

Eaton Industrial Hose Reminder

Hose Maintenance



Hose Maintenance

Proper maintenance of the hose is essential to the safe use of the hose and related equipment. Hose should be stored in a dry place. Hose should also be visually inspected. Any hose that has a cut or gouge in the cover that exposes the reinforcement should be retired from service. Hoses should also be inspected for kinking or broken reinforcement. If the outside diameter of the hose is reduced by 20% or more, the hose should be repaired or removed from service. Inadequate attention to hose maintenance may result in hose leakage, bursting, or other failure which may cause serious bodily injury or property damage for spraying fluids, flying projectiles, or other substances.

Notes			



Coupling Selection

Coupling Selection

This catalog lists the most common type of coupling used for each hose. Consider the following items when selecting couplings for your application. Consult your coupling manufacturer and Eaton for further information about these items:

- Environment
- Temperature ranges external environment year round, temperature of material being conveyed, and temperature of cleaning solution
- Maximum pressure requirements
- Corrosive resistance and compatibility with material being conveyed
- Conductivity especially in flammable applications (non-spark brass cam lever arms)
- Gasket material required, if any, keeping in mind compatibility with the material being conveyed
- Port or fitting the hose assembly must be connected to
- Coating (if any) on coupling (i.e. zinc, etc.)

Selecting Couplings: Safety Information

Choosing the correct coupling is important for maximum hose efficiency and safety. Couplings must be applied properly. Incorrect or improperly applied couplings can result in shorter hose life and hose failures. These failures can result in serious bodily harm or property damage.

Hose couplings have been carefully engineered over the years to meet specific safety requirements.

Some factors you should consider when choosing the proper coupling for a particular application are:

- 1. What is the material to be handled?
 - a) Is it dangerous?
 - b) Is it corrosive?
 - c) Is it abrasive?
- 2. What are the pressures involved?
 - a) High pressure
 - b) Medium pressure
 - c) Low pressure
 - d) Suction
- 3. What means of connection are required?
 - a) Threads
 - b) Special locking
 - c) Flanged ends

When selecting couplings, the end user should inform the distributor of the application and pressures involved when ordering hose assemblies, and it's up to the distributor to supply the right hose and coupling for that application.

All hose assemblies should be treated with respect as potential hazards. Fittings, clamps or clips should be checked on a regular basis, and removed from service if damaged.

Shank length of coupling should be 1-1/2 times the inside diameter of the hose.

Combination nipples should only be used for suction and low pressure discharge applications.

WARNING: Consult with the Coupling

Manufacturer to make sure you choose the correct coupling and proper assembly for the application. Such matching of hose and couplings, and assembling of couplings, should be performed only by trained personnel using proper tools and procedures. Failure to follow manufacturer's instructions or failure to use trained personnel may result in serious bodily injury and/or property damage.

Coupling Selection

Coupling Selection

There are two general types of couplings to consider, **field-attachable and permanent.**

Field-attachable couplings are usually secured by one of the following methods; flat bands, single bolt, double bolt or interlocking clamps.

Band clamps are generally used for applications requiring cam and groove style couplings (less than 150 psi). Bolt clamps generally offer greater security than bands and are therefore chosen more often for higher pressure applications. They can also be retightened after a hose has been in service.







Double bolt clamp



Single bolt clamp



Permanent couplings are also used in applications where you could see pressures greater than 150 psi. These end fittings are swaged, crimped or internally expanded onto the hose. Internal expansion couplings exist for full-flow applications and allow easier assembly cleaning.



Cam and groove coupling



King combination nipple coupling or "KC"



Flange end

Coupling Configurations

Examples of Coupling Configurations

Short Shank

Service: Low pressure air and water service

3/16" to 1" Size Range:

Description: Cast brass with serrated shank; GHT, NPSM

or NPT male and NPSH female; washer seal

Attachment: Clamps or bands

Service: Medium pressure air, water, sanitary and

liquids in suction or discharge service

Size Range: 3/8" to 4"

Description: Machined steel or brass with serrated

shank; NPT or NPSM male and female; thread seal to NPT and washer seal to NPSM female Attachment Bands or clamps

Barbed Insets

Long Shank

Service:

Low or medium pressure air, water

and fluids

Size Range:

3/16" to 1"

Description: Machined brass with serrated shank; NPT

or NPTF male and rigid female, and NPSM swivel female; thread seal to NPT or NPTF female, and ball end or washer seal to NPSM

female

Attachment: Bands or clamps

Interlocking

Service:

High pressure air and water service, steam,

high pressure spray, and LPG

service

Size Range:

1/4" to 6"

Description: Plated malleable iron; insert and spud may

> be either steel or malleable iron; NPT male and female with ground joint or washer seal Attachment Four bolt or two bolt interlocking

clamps

Coupling Configurations

Quick Acting

Service: Low to medium pressure; air, water or oil

service where frequent and fast connections

must be made

Size Range: 1/4" to 2"

Description: Plated malleable iron, stainless steel

or bronze

Attachment: Interlocking clamps or bands

Water Suction

Service: Heavy duty water discharge and

suction service

Size Range: 1" to 8"

Description: Malleable iron, aluminum and/or brass

Attachment: Clamps or bands

Interlocking Clamp

Service: Heavy duty high pressure applications

such as air, steam, water, spray,

LPG service

Size Range: 9/16" to 7 3/16" hose O.D. **Description:** Malleable iron, plated

Attachment: Clamps bolted into position

Cam and Grove

Service: Low and medium pressure water, petroleum

and chemical transfer where fast connections are needed, also used for suction service

Size Range: 1/2" to 8"

Description: Aluminum, bronze, stainless steel, Monel,

malleable iron; washer seal with no threads

Attachment: Clamps, bands, or crimp/swage ferrules

Coupling Configurations

Examples of Coupling Configurations, continued

Swaged or Crimped Service: For use on all types of hose where high

pressures are used

Size Range: 1 1/4" to 8"

Description: Couplings consist of swaged fittings

having serrated steel shanks with ferrules of

plated steel

Attachment: Swaging or crimping equipment

Combination Nipple

Service: Low or medium pressure suction and dis-

charge of water, fluids, and material handling

Size Range:

Description: Tubular steel, stainless, malleable iron, alumi-

num or brass with serrated shank; NPT male threads, grooved, or beveled for welding

Attachment: Clamps or bands

Steel Nipple

Service: Medium to high pressure: wide variety of

applications.

Size Range: 1/4" to 1"

Description: Machined from cold drawn bar steel, heat

treated for toughness

Attachment: Interlocking clamps

Single Bolt Clamp

Service: Low pressure, and suction service on

shank couplings, combination nipples, and

pipe nipples

7/8" to 5 1/4" hose O.D. Size Range: **Description:** Cast malleable iron, plated.

Attachment: Bolted on hose

Coupling Configurations

Double Bolt Clamp

Service: Low or medium pressure, and suction ser-

vice with large sizes of combination nipples,

or couplings

Size Range: 3 1/2" to 17 1/2" hose O.D.

Description: Cast malleable iron, plated, and brass **Attachment:** Applied over hose and bolted into position

Band Clamp

Service: Low or medium pressure, and

suction service

Size Range: 3/4" to 6" hose O.D.

Description: Pre-formed flat stainless steel,

high carbon steel

Attachment: Special locking band tool

Wire Hose Clamp

Service: Suitable for medium pressure, air, water or general

purpose hose; good for hose with helical wire or corrugations; available in larger sizes for pin lug, serrated pipe nipple or combination nipples

Size Range: 5/8" to 13 1/4" hose O.D.

Description: Pre-formed round wire made of stainless steel,

galvanized steel, copper, bronze or aluminum

Attachment: Wire ends pulled and crimped with special tool or

machine

Brass Ferule

Service: Low or medium pressure air or water using

general purpose hose and brass inserts

Size Range: 31/64" to 1 1/2" hose O.D


Description: Made from various gauge brass tubing;

stamped with Standard Industrial

Part Number

Attachment: Crimped on using either ribbed or

plain die



Notes		



Charts

Fluid	Hos	se an	d Tuk	oing N	/lateri	ial														Meta	als	
	UHIMW	XLPE	PVC	Nitrile	Vinyl Nitrile	Neoprene	Teflon (PTFE)	Teflon (FEP)	Nylon 6/66	EPDM	Hypalon	Natural Rubber/SBR	Hytrel	Polyurethane	CPE	EVA	LLDPE	Nylon 11	PVC / PU Blends	Brass	Steel	316 Stainless
Aluminum Chloride	G	G	G	G	G	G	G	G	Χ	G	G	G	G	G	G	G	G	Χ	G	Х	Х	F
Aluminum Fluoride	G	G	G	G	G	F	G	G	Χ	G	G	G	_	G	Χ	G	G	Χ	G	Х	Х	Χ
Aluminum Hydroxide	G	G	G	G	G	G	G	G	G	G	G	G	_	G	G	G	G	G	G	Х	F	G
Aluminum Nitrate	G	G	G	G	G	G	G	G	F	G	G	G	_	Х	_	G	G	G	G	Х	Х	G
Aluminum Sulfate	G	G	G	G	G	G	G	G	F	G	G	G	G	G	G	G	G	G	G	Х	Х	G
Alums	G	G	G	G	G	G	G	G	G	G	G	G	Χ	G	G	G	G	F	G	Х	Χ	F
Ammonia, Anhydrous	_	_	_		_					_		_		_	_			_	_	Х	F	G
Ammonia Solution (10%)	G	G	G	G	G	F	G	G	Х	G	G	F	Х	Х	Х	_	G	G	_	Х	G	G
Ammonium Chloride	G	G	G	G	G	G	G	G	Х	G	G	G	G	F	G	G	G	Х	G	Х	G	F
Ammonium Hydroxide	G	G	Χ	F	F	F	G	G	Χ	G	G	F	Χ	Χ	G	G	G	G	F	Χ	F	G
Ammonium Nitrate	G	G	G	G	G	G	G	G	G	G	G	G	G	Χ	G	G	G	G	G	_	_	G
Ammonium Phosphate	G	G	F	G	G	G	G	G	G	G	G	G	G	F	G	G	G	G	G	Х	Χ	G
Ammonium Sulfate	G	G	G	G	G	G	G	G	G	G	G	G	G	G	G	G	G	G	G	Χ	Χ	F
Amyl Acetate	G	G	Χ	Χ	Χ	Χ	G	G	G	F	Χ	Χ	F	Χ	Χ	Χ	Χ	G	Χ	G	F	G
Amyl Alcohol	G	G	Χ	G	G	F	G	G	G	G	G	G	G	Χ	G	G	G	G	Χ	G	F	F
Aniline	G	G	Χ	Χ	Χ	Χ	G	G	Χ	Χ	Χ	Χ	Χ	Χ	Χ	Χ	Χ	Χ	Χ	Χ	G	G
Aniline Dyes	G	G	Χ	F	F	F	G	G	Χ	G	F	F	Χ	Χ	Χ	Χ	Χ	Χ	Χ	Χ	Χ	F
Animal Oils and Fats	G	G	G	G	G	Х	G	G	_	F	F	Х	G	Х	F	Х	Х	G	Х	G	G	G
Anti—Freeze (Glycol Base)	G	G	G	G	G	G	G	G	_	G	G	G	G	Χ	G	G	F	G	G	G	G	G
Aqua Regia	Χ	Χ	Χ	Χ	Χ	Χ	G	F	Χ	Χ	Χ	Χ	Χ	Χ	Χ	Χ	Χ	Χ	F	_	Χ	X
Aromatic Hydrocarbons	G*	G*	Χ	Х	Χ	Χ	G	G	G	Χ	Х	Х	Х	Χ	Х	_	G*	G	_	G	G	G
Asphalt Emulsion	Х	Χ	Χ	G	Χ	Χ	G	G	_	Х	Х	Х	G	Χ	F	Χ	_	G	F	G	G	G
Barium Chloride	G	G	G	G	G	G	G	G	_	G	G	G	G	G	G	G	G	G	G	Χ	F	G
Barium Hydroxide	G	G	G	G	G	G	G	G	G	G	G	G	G	Χ	G	G	G	G	G	Χ	G	G
Barium Sulfate	G	G	G	G	G	G	G	G	G	G	G	G	Х	G	Х	G	G	G	G	G	G	G
Barium Sulfide	G	G	G	G	G	G	G	G	_	G	G	G	Х	G	G	G	G	Х	G	Х	Х	G

G - Good F - Fair X
***Use Propane Approved Hose Only

— - Insufficient Information

X - Not Recommended

 $[\]diamondsuit \, \mathsf{Use} \, \mathsf{Pinpricked} \, \mathsf{Hose} \, \mathsf{for} \, \mathsf{Gas} \, \mathsf{Applications}$

^{*}For Intermittent Transfer Only

^{**}Use Approved Freon Hose

Charts

Fluid	Hos	se an	d Tul	oing l	Vlater	rial														Meta	als	
	UHMW	XLPE	PVC	Nitrile	Vinyl Nitrile	Neoprene	Teflon (PTFE)	Teflon (FEP)	Nylon 6/66	EPDM	Hypalon	Natural Rubber/SBR	Hytrel	Polyurethane	CPE	EVA	LLDPE	Nylon 11	PVC / PU Blends	Brass	Steel	316 Stainless
Beet Sugar Liquors	G	G	G	G	G	G	G	G	G	Χ	G	G	_	Χ	G	G	G	G	_	Χ	G	G
Benzaldehyde	G	G	Х	Х	Χ	Χ	G	G	G	F	Χ	Χ	Χ	Χ	Χ	Χ	Χ	G	Χ	F	F	G
Benzene, Benzol	G*	G*	Χ	Χ	Х	Χ	G	G	G	Χ	Х	Χ	Х	Х	F	Χ	Χ	G	F	G	G	G
Benzoic Acid	G	G	Χ	Χ	Χ	G	G	G	Χ	Χ	Χ	Χ	Χ	Χ	G	G	G	Χ	G	F	Χ	F
Black Sulfate Liquor	G	F	Χ	F	F	G	G	G	Х	G	F	Χ	G	Х	Х	G	G	Х	G	Χ	G	G
Bleach Solution	F	F	F	Χ	Х	Х	G	G	Х	G	F	Χ	F	F	G	G*	G	Х	G	Χ	Χ	G
Borax Solution	G	G	G	F	F	G	G	G	_	G	G	G	G	G	G	G	G	G	G	G	G	G
Boric Acid	G	G	G	G	G	G	G	G	G	G	G	G	G	G	Χ	G	G	G	G	Х	Χ	G
Brake Fluid (Glycol Ether Base)	G	G	Χ	Х	Χ	F	G	G	_	G	Х	Х	_	Х	G	_	Х	G	Х	G	G	G
Brine	G	G	G	G	G	G	G	G	_	G	G	G	G	Χ	G	G	G	G	G	_	Χ	F
Bromine	Χ	Χ	Χ	Χ	Χ	Χ	G	Χ	Χ	Χ	Χ	Χ	Χ	Χ	Χ	Χ	Χ	Χ	Χ	Χ	Χ	Χ
Butyl Acetate	G	G	Χ	Χ	Χ	Χ	G	G		F	Χ	Χ	F	Χ	F	_	Χ	G	Χ	G	G	G
Butyl Alcohol, Butanol	G	G	Χ	G	G	G	G	G	G	G	G	G	G	Χ	G	G	G	G	F	G	G	G
Calcium Bisulfite	G	G	G	G	G	G	G	G	Χ	G	G	G	Х	G	Χ	G	G	G	G	Χ	Χ	Χ
Calcium Chloride	G	G	G	G	G	G	G	G	Χ	G	G	G	G	G	G	G	G	G	G	Χ	F	F
Calcium Hydroxide	G	G	G	F	F	G	G	G	G	G	F	G	G	Χ	G	G	G	G	G	F	G	G
Calcium Hypochlorite	G	G	G	F	F	F	G	G	Х	G	F	Χ	F	Х	G	G	G	Х	G	F	Χ	F
Cane Sugar Liquors	G	G	G	G	G	G	G	G	_	G	G	G	G	Х	G	G	G	G	_	F	G	G
Carbon Dioxide (Dry)	G	G	G	G	G	G	G	G	G	G	G	F	G	G	G	G	G	G	G	G	G	G
Carbon Dioxide (Wet)	G	G	G	G	G	G	G	G	G	G	G	F	_	G	_	G	G	G	G	F	G	G
Carbon Disul- fide (Bisulfide)	F	Χ	Х	Х	Χ	Х	G	G	Χ	Χ	Χ	Χ	Χ	G	Χ	_	Χ	Х	_	G	G	G
Carbon Monoxide (Hot)	_	_	Χ	F	F	F	G	G	Χ	F	G	Х	G	F	G	G	Χ	Х	G	Χ	F	G
Carbon Tetrachloride	G*	G*	X	Х	Χ	Х	G	G	G	Χ	Χ	Х	F	Χ	Χ	_	Χ	G	Χ	G	G	G
Carbonic Acid	G	G	G	G	G	G	G	G	_	G	G	G	Х	G	Χ	G	G	G	G	Χ	Χ	F
Castor Oil	G	G	G	G	G	F	G	G	_	F	G	Х	F	F	G	Χ	Χ	G	G	G	G	G
Cellosolve Acetate	G	G	Х	Х	Х	Х	G	G	_	F	F	Х	Χ	Х	Χ	Х	_	G	G	Х	Х	G
Chlorinated Solvents	G*	G*	Х	Х	Χ	Х	G	G	G	Χ	Χ	Χ	Χ	Χ	Χ	_	Х	F	Χ	G	G	F

^{***}Use Propane Approved Hose Only

F - Fair

X - Not Recommended

G - Good

— - Insufficient Information

 $[\]diamondsuit$ Use Pinpricked Hose for Gas Applications

^{**}Use Approved Freon Hose

Fluid	Hos	se an	d Tul	bing l	Vlatei	rial														Meta	als	
	UHIMW	XLPE	PVC	Nitrile	Vinyl Nitrile	Neoprene	Teflon (PTFE)	Teflon (FEP)	Nylon 6/66	EPDM	Hypalon	Natural Rubber/SBR	Hytrel	Polyurethane	CPE	EVA	LLDPE	Nylon 11	PVC / PU Blends	Brass	Steel	316 Stainless
Chloroacetic Acid	G	G	X	X	X	X	G	G	X	F	X	X	X	X	X	X	X	X	F	X	X	F
Chloro- benzene	G*	G*	X	X	X	X	G	G	X	X	X	X	X	X		X	X	X	X	F	F	G
Chlorine Gas (Dry)	Х	Х	Х	Х	Х	Х	G	Х	Х	X	Х	Х	Х	Х	Х	Х	Х	Х	G	F	F	G
Chlorine Gas (Wet)	Х	Х	Х	Х	Х	Х	G	Х	X	Х	Х	Х	Х	Х	Х	Х	Х	Х	F	Х	Х	X
Chloroform	G*	G*	Χ	Χ	Χ	Χ	G	G	G	Χ	Χ	Χ	Χ	Χ	Χ	Χ	Χ	F	U	G	G	G
Chlorosul- fonic Acid	F*	F*	Х	Х	Х	Х	G	G	Х	Х	Х	Х	Х	Х	Х	Х	Х	Х	Х	Х	F	X
Chromic Acid (under 25%	G	Х	F	Х	Х	Х	G	G	Х	G	G	Х	Х	Х	Х	G	F	Х	G	Х	Х	G
Chromic Acid (25-40%)	G	Х	Х	Х	Х	Х	G	G	Х	G	G	Х	Х	Χ	Х	F	Х	Х	F	Х	Х	F
Citric Acid	G	G	G	F	F	G	G	G	F	G	G	G	G	Χ	Χ	G	G	Χ	G	Χ	Χ	G
Coke Oven Gas	Χ	Χ	Χ	Х	Χ	Χ	G	G	_	Χ	Χ	Χ	_	Χ	Χ	_	G	_	G	F	G	G
Copper Chloride	G	G	G	G	G	F	G	G	Χ	G	G	G	G	G	Χ	G	G	Х	G	Χ	Χ	G
Copper Cyanide	G	G	G	G	G	F	G	G	G	G	G	G	_	G	_	G	G	G	G	Χ	Χ	G
Copper Sulfate	G	G	G	G	G	G	G	G	G	G	G	G	G	G	G	G	G	G	G	Χ	Χ	G
Corn Syrup (Non-food)	G	G	G	G	G	F	G	G	_	G	F	F	G	G	_	G	G	G	G	_	G	G
Cottonseed Oil	G	G	F	G	G	Х	G	G	_	F	F	Χ	G	G	G	G	G	G	G	G	G	G
Creosote	G	G	Χ	F	F	Χ	G	G	Χ	Χ	F	Χ	Χ	F	F	Χ	Χ	Χ	Χ	F	_	G
Cresol	G	G	Χ	Χ	Χ	Χ	G	G	Χ	Χ	Χ	Χ	Χ	Χ	G	Χ	Χ	Χ	_	_	G	G
Cyclohexanol	G	G	Χ	F	F	F	G	G	G	G	G	F	_	_	G	G	F	G	Χ	G	F	G
Dextrose (Food Grade)	G	Χ	Χ	Χ	Χ	Χ	G	G	Χ	Χ	Χ	Χ	Χ	Χ	Χ	G	G	Χ	_	_	_	G
Dichloro- benzene	G*	G*	Χ	Χ	Χ	Χ	G	G	_	Χ	Χ	Χ	Χ	Χ	Χ	Χ	Χ	G	Χ	_	_	G
Diesel Fuel	G	G	Χ	G	G	Χ	G	G	_	Χ	F	Χ	F	F	G	_	Χ	G	_	G	G	G
Diethanol- amine	G	G	Χ	F	Χ	Χ	G	G	_	G	Χ	F	Χ	Χ	_	_	_	G		Χ	G	G
Diethylene- triamine	G	G	Х	F	Х	Χ	G	G	Х	G	Х	F	_	Χ	_	_	G	Х		_	_	_
Dowtherm A	_	_	Χ	Χ	Χ	Χ	G	G	Χ	Χ	Χ	Χ	Χ	_	Χ	Χ	Χ	Χ	Χ	Χ	F	G
Enamel (Solvent Base)	G	G	Χ	F	F	Χ	G	G	_	Χ	Χ	Χ	G	_	G	_	G	G	_	G	_	G
Ethanolamine	G	G	Χ	F	F	Χ	G	G	_	G	Χ	G	_	Χ	_	_	G	G	_	Χ	G	G
Ethers (Ethyl Ether)	G	G	Х	Х	Х	Χ	G	G	_	Χ	Х	Χ	Х	Х	G	Χ	Х	G	X	G	G	G
Ethyl Alcohol	G	G	F	G	G	G	G	G	G	G	G	G	G	G	G	F	G	G	G	F	G	G

G - Good

F - Fair

X - Not Recommended

^{— -} Insufficient Information

^{*}For Intermittent Transfer Only

^{**}Use Approved Freon Hose

^{***}Use Propane Approved Hose Only

[♦] Use Pinpricked Hose for Gas Applications

Fluid	Hos	e and	d Tub	ing N	lateri	ial														Meta	als	
	UHMW	XLPE	PVC	Nitrile	Vinyl Nitrile	Neoprene	Teflon (PTFE)	Teflon (FEP)	Nylon 6/66	EPDM	Hypalon	Natural Rubber/SBR	Hytrel	Polyurethane	CPE	EVA	LLDPE	Nylon 11	PVC / PU Blends	Brass	Steel	316 Stainless
Ethyl Acetate	G	G	Χ	Χ	Χ	Χ	G	G	G	G	Χ	Χ	F	Χ	F	F	G	G	Χ	G	G	G
Ethyl Acrylate	G	G	Χ	Χ	Χ	Χ	G	G		F	Χ	Χ		Χ	F	_		Χ	Χ	_	G	G
Ethyl Methacrylate	G	G	Х	Х	Х	Х	G	G	_	F	Х	Х	_	Χ	F	_	_	Χ			G	G
Ethylamine	G	G	Χ	Χ	Χ	Χ	G	G	Χ	F	Χ	Χ		Χ	_	_	G	Χ		G		G
Ethyl Cellulose	G	G	Χ	F	F	F	G	G	_	F	F	G	_	F	G	_	G	F	_	F	G	F
Ethyl Chloride	G*	G*	Χ	Χ	Χ	Х	G	G	_	Χ	Χ	Χ	Χ	F	Χ	Χ	Χ	G	Χ	F	F	G
Ethylene- diamine	G	G	Χ	F	Χ	G	G	G	Χ	G	F	G	_	Χ	_	_	G	Χ	_	G	G	G
Ethylene Dibromide	G	G	Χ	Х	Χ	Х	G	G	_	Χ	Х	Х	_	Χ	_	_	_	F	_	_	_	_
Ethylene Dichloride	G*	G*	Χ	Х	Χ	Х	G	G	_	Χ	Х	Х	Х	Х	Χ	Χ	Χ	F	Χ	G	Χ	Х
Ethylene Glycol	G	G	G	G	G	G	G	G	G	G	G	G	G	F	G	G	G	G	G	F	G	G
Ethylene Oxide	G	G	Χ	Х	Χ	Х	G	G	_	Χ	Х	Х	G	Х	Χ	Χ	Χ	G	Χ	Χ	F	F
Fatty Acids	G	G	G	F	F	Х	G	G	G	F	Χ	Χ	G	_	F	F	G	G	G	F	F	G
Ferric Chloride 5%	G	G	G	G	G	G	G	G	G	G	G	G	_	F	G	G	G	G	G	Х	Χ	Χ
Ferric Sulfate	G	G	G	G	G	G	G	G	G	G	G	G	G	_	G	G	G	G	G	Χ	Χ	F
Fertilizer Salts Solution	G	G	G	F	F	F	G	G	_	G	G	G	_	_	_	_	F	G	-	_	_	G
Formaldehyde	G	G	Χ	F	F	F	G	G	G	G	Χ	F	F	Χ	G	G	G	Χ	G	F	Χ	G
Formic Acid	G	G	Χ	F	F	F	G	G	Χ	G	Χ	Χ	Χ	Χ	G	G	G	Χ		F	Χ	G
Freon 12**	_				_	_	G				_	_				_	_	_		G	G	G
Freon 134a**	_						G														G	G
Fuel Oil	G	G	F	G	G	F	G	G		X	X	Х		F	G	Х	Х	G	G	F	G	G
Furfural	G	G	X	X	X	X	G	G	X	F	F	Х			F	Х	X	X	X	F	G	G
Gasoline (Refined)	G	G	Х	F	F	Х	G	G	G	Х	X	Х	G	F	G		Х	G	X	G	G	G
Gasoline (Unleaded)	G	G	Х	G	G	Х	G	G	G	Х	F	Х	Х	Х	G	_	Х	G	F	G	G	G
Gasoline (10% Ethanol)	G	G	Х	G	G	Х	G	G	G	Х	Х	Х	Х	Х	_	_	Х	G	F	G	G	G
Gasoline (10% Methanol)	G	G	Χ	F	F	Х	G	G	G	Χ	Χ	Χ	Χ	Χ	_	_	Х	G	F	G	G	G
Glucose (Non-food)	G	G	G	G	G	G	G	G	G	G	G	G	G	G	G	G	G	G	G	G	G	G
Glycerine, Glycerol (Non-food	G d)	G	G	G	G	G	G	G	G	G	G	G	G	Χ	G	G	G	G	G	G	G	G
Greases	G	G	G	G	G	F	G	G	G	Χ	F	Χ	G	G	G		G	G	G	G	G	G
Green Sulfate Liquor	G	G	G	F	F	F	G	G	Х	G	G	G	Х	G	Х	G	G	Х	F	Χ	Χ	G
Heptane	G	G	Χ	G	G	F	G	G	G	Χ	F	Χ	G	F	G	Χ	Χ	G	G	G	G	G
																						_

G - Good

F - Fair

X - Not Recommended

^{— -} Insufficient Information

^{*}For Intermittent Transfer Only

^{**}Use Approved Freon Hose

^{***}Use Propane Approved Hose Only

 $[\]diamondsuit$ Use Pinpricked Hose for Gas Applications

Fluid	Hos	e and	l Tub	ing M	ateria	al														Meta	als	
	UHMW	XLPE	PVC	Nitrile	Vinyl Nitrile	Neoprene	Teflon (PTFE)	Teflon (FEP)	Nylon 6/66	EPDM	Hypalon	Natural Rubber/SBR	Hytrel	Polyurethane	CPE	EVA	LLDPE	Nylon 11	PVC / PU Blends	Brass	Steel	316 Stainless
Hexane	G	G	X	G	G	F	G	G	G	Х	F	Х	G	F	G	Х	Χ	G	Χ	G	G	G
Houghto Safe 273 to 640	G	G	F	G	G	G	G	G	_	G	_	F	_	Х	G	_	G	G	_	G	G	G
Houghto Safe 5046, 5047F	G	G	G	G	G	G	G	G		Х	Х	Х	G	Х	G	_	G	G	_	G	G	G
Houghto Safe 1000 Series	G	G	Х	Χ	Χ	Χ	G	G	_	G	Χ	Χ	_	Χ	_	_	Χ	G	_	G	G	G
Hydraulic Oils:																						
Straight Petroleum Base	G	G	G	G	G	F	G	G	G	Χ	F	Χ	G	G	G	F	G	G	G	G	G	G
Water Petro- leum Emulsion	G	G	_	G	G	F	G	G	_	Χ	F	Χ	G	Χ	G	_	F	G	_	G	G	G
Water Glycol	G	G	Χ	G	G	G	G	G	G	G	Χ	F	Χ	Χ	G	_	_	G	_	G	G	G
Hydraulic Oils:																						
Straight Phosphate Ester	G	G	Χ	Χ	Χ	Χ	G	G	G	G	Χ	Χ	_	Χ	G	_	Χ	G	_	G	G	G
Phos. Ester/ Petroleum Blend	G	G	Χ	Χ	Χ	Χ	G	G	G	Χ	Χ	Χ	_	Χ	G	_	Χ	G	_	G	G	G
Polyol Ester	G	G	_	G	G	Χ	G	G	_	Χ	_	Χ	_	G	G	_	_	G	_	G	G	G
Hydrobromic Acid (under 48%)	G	G	G	Х	Χ	Χ	G	G	Χ	G	G	Χ	Χ	Χ	G	G	G	Χ	G	Χ	Χ	Χ
Hydrochloric Acid	G	G	G	Х	Х	Х	G	G	Χ	G	G	Χ	Х	Χ	G	G	G	Х	G	Χ	Χ	Χ
Hydrocyanic Acid	G	G	G	F	F	Х	G	G	Х	F	G	Χ	Х	_	Χ	G	G	Х	F	Χ	F	G
Hydrofluoric Acid (under 50%)	G	G	F	Х	Х	Χ	G	G	Х	F	G	Χ	Х	Χ	Χ	G	F	Χ	G	Χ	Χ	G
Hydrofluoric Acid (over 50%)	G	G	Х	Х	Х	Х	G	G	Х	Х	G	Χ	Х	Χ	Χ	G	Х	Х	G	Χ	Χ	G
Hydrofluo- silicic Acid	G	G	G	F	F	Χ	G	G	Χ	G	G	Χ	_	_	G	_	G	Χ	_	Χ	Χ	Χ
Hydrogen	_	_			_	_	_					_				F	_	_	F	_	_	G
Hydrogen Peroxide	F	F	_	Χ	Х	Χ	G	G	Χ	F	Х	Χ	_	_	G	Х	G	Χ	F	Χ	Χ	G
Hydrogen Sulfide	G	G	G	Χ	Х	Х	G	G	Χ	Χ	F	Χ	G	_	Χ	G	G	Х	G	F	F	F
Hydrolube	G	G	G	G	G	F	G	G	_	G	_	_	F	Χ	_	_	G	G	_	G	G	G
lodine	F	F	Χ	F	Χ	Χ	G	G	Χ	G	G	Χ		Χ	G	Χ	Χ	Χ	Χ	Χ	Χ	Χ
Isocyanates	G	Χ	Χ	Χ	Χ	Χ	G	_	Χ	Χ	Χ	Χ	Χ	Χ	Χ		Χ	Χ	_		_	_
Isopropyl Alcohol, Isopropand	G ol	G	G	G	G	G	G	G	G	G	G	G	G	Χ	G	_	G	G	G	G	G	G
Isopropyl- amine	G	G	Χ	Χ	X	F	G	G	_	F	Χ	F	_	_	_	_	_	Χ	-	G	_	G
Iso-Octane	G	G	Χ	G	G	F	G	G	G	Χ	F	Χ	G	Χ	G	_	Χ	G	Χ	G	G	G
Jet Fuel (Transfer Only)	G	G	Χ	G	G	F	G	G	G	X	Х	Х	G	F	G	_	X	G	Х	G	F	G

G - Good

F - Fair

X - Not Recommended

^{— -} Insufficient Information

^{*}For Intermittent Transfer Only

^{**}Use Approved Freon Hose

^{***}Use Propane Approved Hose Only

[♦] Use Pinpricked Hose for Gas Applications

Fluid	Hos	e and	l Tub	ina N	/lateri	ial														Meta	als	
	пним	XLPE	PVC	Nitrile	Vinyl Nitrile	Neoprene	Teflon (PTFE)	Teflon (FEP)	Nylon 6/66	EPDM	Hypalon	Natural Rubber/SBR	Hytrel	Polyurethane	CPE	EVA	LLDPE	Nylon 11	PVC / PU Blends	Brass	Steel	316 Stainless
Kerosene	G	G	Χ	G	G	F	G	G	G	Χ	F	Х	F	G	G	Χ	Χ	G	Χ	G	G	G
Lacquer	G	G	Х	Х	Х	Х	G	G	G	X	Χ	Χ	Х	Х	F	Χ	F	G	Χ	G	Х	G
Lacquer Solvents	G	G	Х	Х	Х	Х	G	G	G	Х	Х	Х	F	Х	F	Х	F	G	X	G	Х	G
Lactic Acid	G	G	G	Х	Х	G	G	G	G	F	G	Χ	Χ	Х	Х	G	G	G	G	F	F	G
Lime Sulfur	G	G	G	Х	Х	G	G	G	F	G	F	F			_	G	G	G	G	Χ	_	- <u>G</u>
Lindol	G	G		X	X	Х	G	G	G	G	X	Χ		Χ				G	X	F	G	G
Linseed Oil	G	G	G	G	G	X	G	G	G	X	F	X	F	F	G	X	G	G	G	F	G	G
Lubricating Oils	G	G	G	G	G	F	G	G	G	Х	F	Х	G	F	G	Х	G	G	G	G	G	G
Lye	G	G	G	F	F	G	G	G	F	G	G	G		X	F		G	G	_	F	Χ	G
Magnesium Chloride	G	G	G	G	G	G	G	G	G	G	G	G		G	G	G	G	G	G	F	F	G
Magnesium Hydroxide	G	G	G	F	F	G	G	G	G	G	F	G		Х	G	G	G	G	G	G	G	G
Magnesium Sulfate	G	G	G	G	G	G	G	G	G	G	G	G	_	_	G	G	G	G	G	F	G	G
Mercuric Chloride	G	G	F	F	F	G	G	G	Χ	G	G	F	_	_	Χ	G	G	Χ	G	Χ	Χ	Χ
Mercury	G	G	F	G	G	G	G	G	G	G	G	F	G	G	G	G	G	G	G	Χ	G	G
Methyl Alc., Methanol	G	G	Χ	G	G	G	G	G	G	G	G	G	G	F	G	G	G	G	Х	F	G	G
Methyl Acrylate	G	G	Х	Х	Χ	Х	G	G	Χ	F	Х	Χ	_	Х	Χ	_	_	Х	_	G	G	G
Methyl Bromide	Х	Χ	Х	Χ	Χ	Х	G	G	F	Χ	Χ	Χ	Х	Х	Χ	Χ	Х	G	Х	G	G	G
Methyl Chloride	G*	G*	Χ	Χ	Χ	Х	G	G	G	Χ	Χ	Χ	Х	Х	F	Χ	Χ	G	Х	G	G	G
Methylene Chloride	G*	G*	Х	Χ	Χ	Χ	G	G	F	Χ	Х	Χ	Х	Χ	Χ	Χ	Χ	F	Х	G	G	G
Methyl-t-Butyl Ether (MTBE)	G	G	Х	F	F	Х	G	G	G	Χ	Χ	Х	_	_	G	_	_	G	_	_	G	G
Methyl Ethyl Ketone	G	G	Х	Χ	Х	Х	G	G	G	F	Х	Χ	G	Х	Χ	Χ	G	G	Х	G	G	G
Methyl Iso- butyl Ketone	G	G	Χ	Χ	Χ	Χ	G	G	G	F	Х	Χ	_	Χ	Χ	Χ	G	G	X	G	G	G
Methyl Iso- propyl Ketone	G	G	Χ	Χ	Χ	Χ	G	G	G	F	Х	Χ	_	Χ	Χ	_	G	G	X	G	G	G
Methyl Methacrylate	G	G	Х	Χ	Χ	Χ	G	G	_	Χ	Χ	Χ	_	Х	Χ	_	_	G	_	_	G	G
Mineral Oil	G	G	F	G	G	F	G	G	G	Χ	F	Χ	G	G	G	Χ	Χ	G	G	G	G	G
Mineral Spirits	G	G	Х	G	G	F	G	G	G	Χ	Χ	Χ	G	F	G	_	G	G	_	G	G	G
Naphtha	G	G	Χ	F	F	F	G	G	G	Χ	Χ	Χ	G	F	G	Χ	G	G	Χ	F	G	G
Napthalene	G	G	Χ	Χ	Χ	Χ	G	G	G	Χ	Χ	Χ	F	F	G	Χ	Χ	G	Χ	F	G	G

G - Good

F - Fair

X - Not Recommended

^{— -} Insufficient Information

 $[\]hbox{\rm *For Intermittent Transfer Only}$

^{**}Use Approved Freon Hose

^{***}Use Propane Approved Hose Only

 $[\]diamondsuit \, \mathsf{Use} \, \mathsf{Pinpricked} \, \mathsf{Hose} \, \mathsf{for} \, \mathsf{Gas} \, \mathsf{Applications}$

Charts

Fluid	Hos	e and	l Tub	ing N	lateri	al														Meta	als	
	пним	XLPE	PVC	Nitrile	Vinyl Nitrile	Neoprene	Teflon (PTFE)	Teflon (FEP)	Nylon 6/66	EPDM	Hypalon	Natural Rubber/SBR	Hytrel	Polyurethane	CPE	EVA	LLDPE	Nylon 11	PVC / PU Blends	Brass	Steel	316 Stainless
Nickel Acetate	G	G	G	Χ	Χ	G	G	G	G	G	G	G	_	Χ	_	G	G	G	G	G	G	G
Nickel Chloride	G	G	G	G	G	F	G	G	G	G	G	G	Х	Χ	G	G	G	G	G	Х	Χ	F
Nickel Sulfate	G	G	G	G	G	F	G	G	G	G	G	G	_	F	G	G	G	G	G	Χ	Χ	G
Nitric Acid (under 35%)	G	F*	G	Χ	Χ	Χ	G	G	Χ	F	F	Χ	Χ	Χ	Χ	G	F*	Χ	G	Χ	Х	G
Nitric Acid (35% to 60%)	F	Χ	F	Χ	Χ	Χ	G	G	Χ	Χ	Χ	Χ	Χ	Χ	Χ	Χ	Χ	Χ	G	Χ	Χ	G
Nitric Acid (over 60%)	Χ	Χ	Χ	Χ	Χ	Χ	G	G	Χ	Χ	Χ	Χ	Χ	Χ	Χ	Χ	Χ	Χ	G	Χ	Χ	G
Nitrobenzene	G	G	Χ	Χ	Χ	Χ	G	G	_	Χ	Χ	Χ	Χ	Χ	Χ	Χ	Χ	Χ	Χ	F	G	G
Nitrogen Gas ♦	G	G	G	G	G	G	G	G	G	G	G	G	_	G	G	_	G	G	_	G	G	G
Nitrous Oxide	G	G	Χ	Χ	Χ	Χ	G	G	F	Χ	Χ	G	Χ	Χ	Χ	_	Χ	F	G	G	G	G
Oleic Acid	G	G	F	F	F	Χ	G	G	G	F	F	Χ	G	F	G	Χ	G	G	G	F	F	G
Oleum (Fuming Sulfuric Acid)	Χ	Χ	Χ	Х	Χ	Х	G	G	Χ	Χ	Χ	Χ	Х	Χ	Χ	Χ	Χ	Χ	Х	Χ	F	G
Oxalic Acid	G	G	G	Χ	Χ	Χ	G	G	Χ	G	Χ	Χ	Χ	_	G	G	G	Χ	G	F	Χ	G
Oxygen (non-breathing, non-welding) ♦	G	G	G	F	F	G	G	G	G	G	G	F	G	G	G	G	G	G	G	G	G	G
Ozone (300 pphm)	F	F	Х	Х	Х	Х	G	G	Х	G	G	Х	Х	G	G	Х	Х	Χ	X		· F	G
Paint (Solvent Base)	G	G	Х	F	F	Х	G	G	G	Χ	Χ	Х	_	Χ	_	_	F	G	_	G	G	G
Palmitic Acid	G	G	F	F	F	F	G	G	G	F	Χ	Χ	G	Χ	G	F	G	G	F	Χ	F	F
Paper Mill Liquors	G	G	Х	F	F	F	G	G	Х	G	F	F	Х	Χ	_	_	Х	Χ	_			· —
Pentane	G	G	Χ	G	G	F	G	G	_	Χ	F	Χ	G	Χ	G	_	Χ	G	Χ	G	G	G
Perchloro- ethylene	G*	G*	Х	Χ	Х	Х	G	G	G	Х	Х	Χ	Х	Χ	Х	_	F	Χ	F	F	G	G
Petroleum Ether	G	G	Х	G	F	Х	G	G	G	Х	Х	Χ	_	G	G	Х	Χ	G	F	G	G	G
Petroleum Oils	G	G	G	G	G	F	G	G	G	Х	F	Χ	G	G	G	_	G	G	_	G	G	G
Phenol	G	G	Χ	Χ	Χ	Χ	G	G	Χ	Χ	Χ	Χ	Χ	_	G	Χ	Χ	Χ	Χ	F	Χ	F
Phosphoric Acid (to 85%)	G	G	G	X	Х	F	G	G	Χ	G	G	F	Х	Χ	Х	G	G	Х	G	Х	Х	F
Picric Acid (Molten)	Χ	Х	Χ	Х	Χ	Χ	G	G	Χ	Х	F	Χ	Х	Χ	Х	G	Χ	Χ	Х	Х	Χ	F
Picric Acid (Solution)	G	G	Χ	F	F	Χ	G	G	Χ	F	G	Χ	Х	F	Χ	G	Χ	Χ	X	Х	Χ	F
Potassium Chloride	G	G	G	G	G	G	G	G	G	G	G	G	_	G	G	G	G	G	G	F	Х	G

— - Insufficient Information

*For Intermittent Transfer Only

**Use Approved Freon Hose

X - Not Recommended

G - Good F - Fair X - Not \diamondsuit Use Pinpricked hose for gas applications

Fluid	Hos	e and	d Tub	ing N	lateri	al														Met	als	
	UHMW	XLPE	PVC	Nitrile	Vinyl Nitrile	Neoprene	Teflon (PTFE)	Teflon (FEP)	Nylon 6/66	EPDM	Hypalon	Natural Rubber/SBR	Hytrel	Polyurethane	CPE	EVA	LLDPE	Nylon 11	PVC / PU Blends	Brass	Steel	316 Stainless
Potassium Cyanide	G	G	G	G	G	G	G	G	G	G	G	G	G	G	G	F	G	G	F	Х	G	G
Potassium Dichromate	G	G	G	Х	Х	Х	G	G	_	G	Х	Χ	_	G	G	G	G	F	G	Х	G	G
Potassium Hydroxide	G	G	G	F	F	F	G	G	F	G	G	G	F	Χ	G	G	G	G	G	F	Χ	G
Potassium Permanganate	G	G	G	Х	Х	Х	G	G	Х	G	G	G	Х	Х	_	Х	G	Х	G	_		
Potassium Sulfate	G	G	G	G	G	G	G	G	G	G	G	G	_	G	G	G	G	G	G	F	F	G
Propane Liquid***	_	_	_	G	_	_	_	G	_	_	_	_	_	_	_	Χ	_	_	_	G	G	G
Propylene Glycol	G	G	F	G	F	G	G	G	_	G	G	G	G	_	G	G	G	G	_	F	G	G
Pyridine	G	G	Χ	Χ	Χ	Х	G	G	Χ	F	Χ	Χ	Χ	Χ	Χ	_	G	Χ		F	G	G
Sea Water	G	G	G	G	G	G	G	G	G	G	G	G	G	Χ	G	G	G	G	G	G	F	G
Silver Nitrate	G	G	G	G	G	G	G	G	G	G	G	G	_	G		G	G	G	G	Χ	Χ	F
Skydrol	G	G	Х	Χ	Х	Х	G	G	G	G	Χ	Χ		Χ	G	_	Χ	G	_	G	G	G
Soap Solution	G	G	G	G	G	F	G	G	G	G	G	Х	G	G	G	G	Χ	G	G	G	G	G
Sodium Bicarbonate	G	G	G	G	G	G	G	G	G	G	G	G	G	G	G	G	G	G	G	F	F	G
Sodium Bisulfate	G	G	G	G	G	G	G	G	G	G	G	G	Х	G	G	G	G	G	G	F	F	F
Sodium Bisulfite	G	G	G	G	G	G	G	G	G	G	G	G	G	G	G	G	G	G	G	F	Х	G
Sodium Borate	G	G	G	G	G	G	G	G	G	G	G	G	G	G	_	_	G	G	_	G	G	G
Sodium Carbonate	G	G	G	G	G	G	G	G	G	G	G	G	G	G	G	G	G	G	G	Х	G	G
Sodium Chloride	G	G	G	G	G	G	G	G	G	G	G	G	G	G	G	G	G	G	G	Χ	F	G
Sodium Cyanide	G	G	G	G	G	G	G	G	G	G	G	G	G	G	G	G	G	G	G	Χ	F	G
Sodium Hydroxide	G	G	G	F	F	G	G	G	F	G	G	G	_	Χ	F	G	G	G	F	F	Χ	G
Sodium Hypochlorite	G	G	G	Χ	Х	Х	G	G	Χ	G	G	Χ	G	Χ	F	G	G	Х	G	Χ	Χ	F
Sodium Nitrate	G	G	G	G	G	F	G	G	G	G	G	G	G	F	G	G	G	G	G	F	G	G
Sodium Perborate	G	G	G	G	G	Х	G	G	F	G	Х	G	G	Χ	Х	_	G	G	-	F	F	G
Sodium Peroxide	G	G	Х	F	F	F	G	G	Χ	G	F	Х	G	Χ	Х	_	Χ	G	-	Х	F	G
Sodium Phosphates	G	G	G	G	G	F	G	G	G	G	G	G	G	G	Х	G	G	G	G	F	F	F
Sodium Silicate	G	G	G	G	G	G	G	G	G	G	G	G	G	G	G	G	G	G	G	F	F	G

^{***}Use Propane Approved Hose Only

[♦] Use Pinpricked Hose for Gas Applications

Charts

Fluid	Hos	e and	d Tub	ing N	lateri	al														Meta	als	
	UHIMW	XLPE	PVC	Nitrile	Vinyl Nitrile	Neoprene	Teflon (PTFE)	Teflon (FEP)	Nylon 6/66	EPDM	Hypalon	Natural Rubber/SBR	Hytrel	Polyurethane	CPE	EVA	LLDPE	Nylon 11	PVC / PU Blends	Brass	Steel	316 Stainless
Sodium Sulfate	G	G	G	G	G	G	G	G	G	G	G	G	G	G	G	G	G	G	G	F	F	G
Sodium Sulfide	G	G	G	G	G	G	G	G	G	G	G	G	G	G	G	G	G	G	G	Х	Х	G
Sodium Thiosulfate	G	G	G	G	G	G	G	G	G	G	G	G	_	G	G	G	G	G	G	Χ	Χ	G
Soybean Oil	G	G	F	G	G	F	G	G	_	F	G	Х	G	G	G	_	G	G	_	G	G	G
Stannic Chloride	G	G	G	G	G	Χ	G	G	Χ	G	G	G	G	G	G	G	G	F	G	Χ	Χ	Χ
Steam 450°F	Χ	Χ	Χ	Χ	Χ	Χ	G	G	Χ	G	Χ	Χ	Χ	Χ	Χ	_	Χ	Χ	_	F	F	G
Stearic Acid	G	G	F	F	F	F	G	G	G	F	F	Χ	G	G	G	G	G	G	F	Χ	Χ	G
Stoddard Solvent	G	G	Χ	G	G	F	G	G	G	Χ	Χ	Χ	G	G	G	Χ	Χ	G	G	G	G	G
Styrene	G*	G*	Χ	Χ	Χ	Χ	G	G	G	Χ	Χ	Χ	Χ	Χ	Χ		Χ	G	Χ	G	G	G
Sulfur 70°F	G	G	F	Χ	Χ	G	G	G	G	G	G	Χ	G	F	G	G	G	G	G	Χ	Χ	G
Sulfur 200°F	Χ	Χ	Χ	Χ	Χ	Χ	G	G	Χ	Χ	G	Χ	Χ	Χ	Χ	_	Χ	Χ	_	Χ	Χ	G
Sulfur Chloride	G	G	Χ	Χ	Χ	Х	G	G	Χ	Χ	F	Χ	Χ	Χ	G	_	G	Χ	_	Χ	Χ	X
Sulfur Dioxide	Χ	Χ	Χ	Χ	Χ	Χ	G	G	Χ	G	Χ	Χ	Χ	Χ	Χ	Χ	Χ	Χ	F	Χ	_	G
Sulfuric Acid (under 50%)	G	G	G	Χ	Χ	Х	G	G	Χ	G	G	Χ	Χ	Χ	Χ	G	G	Χ	G	Χ	Χ	Χ
Sulfuric Acid (51% to 70%)	G	G	G	Χ	Х	Х	G	G	Χ	F	G	Х	Х	Χ	Χ	Χ	Х	Χ	F	Χ	Χ	X
Sulfuric Acid (71% to 95%)	G	F	Χ	Х	Χ	Х	G	G	Х	F	F	Χ	Х	Χ	Χ	Χ	Х	Χ	G	Χ	Χ	X
Sulfuric Acid (96% to 98%)	G	Χ	Χ	Х	Χ	Х	G	G	Х	Χ	Χ	Χ	Х	Х	Χ	Χ	Х	Χ	Χ	Χ	Χ	X
Tannic Acid	G	G	G	F	F	F	G	G	Χ	G	G	G	G	G	G	G	G	Χ	G	F	Χ	G
Tar	Χ	Χ	Χ	F	F	F	G	G	G	Χ	Χ	Χ	G	F	F	_	Χ	Χ	_	F	F	G
Tartaric Acid	G	G	G	G	G	F	G	G	G	G	G	G		G	G	G	G	G	G	F	Χ	F
Tetrachloro- ethane	G*	G*	Χ	Χ	Χ	Х	G	G	_	Χ	Χ	Χ	Χ	Χ	Χ	_	F	F	Χ	_		G
Tetrahydro- furan (THF)	G	G	Х	Х	Χ	Х	G	G	_	Χ	Χ	Χ	_	Χ	_	Х	Χ	G	Χ	_	_	G
Toluene	G*	G*	Χ	Χ	Χ	Χ	G	G	G	Χ	Χ	Χ	Χ	Χ	Χ	Χ	G*	G	Χ	G	G	G
Transmission Oil (Petrol. Base)	G	G	G	G	G	F	G	G	G	Χ	F	Χ	G	G	G	Χ	G	G	_	G	G	G
Trichloro- ethane	G*	G*	Χ	Х	Χ	Χ	G	G	G	Χ	Χ	Χ	Χ	Χ	Χ	_	G*	F	_	G	G	G
Trichloro- ethylene	G*	G*	Χ	Х	Χ	Χ	G	G	G	Χ	Χ	Χ	Х	Χ	Χ	Χ	G*	F	_	G	G	G
Tung Oil	G	G	_	G	G	F	G	G	_	Χ	F	Χ	G	F	Χ	_	_	G	_	F	G	G
Turpentine	G	G	Χ	F	F	Χ	G	G	G	Χ	Χ	Χ	F	Χ	F	Χ	G	G	G	F	G	G
Urea (Water Solution)	G	G	G	Х	Χ	G	G	G	G	G	G	G	G	G	G	G	G	G	G	_	G	G

^{***}Use Propane Approved Hose Only

F - Fair

- - Insufficient Information

G - Good

X - Not Recommended

 $[\]diamondsuit$ Use Pinpricked Hose for Gas Applications

^{*}For Intermittent Transfer Only

^{**}Use Approved Freon Hose

Fluid	Hos	e and	l Tub	ing N	lateri	al														Meta	als	
	UHMW	XLPE	PVC	Nitrile	Vinyl Nitrile	Neoprene	Teflon (PTFE)	Teflon (FEP)	Nylon 6/66	EPDM	Hypalon	Natural Rubber/SBR	Hytrel	Polyurethane	CPE	EVA	LLDPE	Nylon 11	PVC / PU Blends	Brass	Steel	316 Stainless
Uric Acid	G	G	G	_	_	_	G	G	G	_	_	_	Χ	Χ	_	G	G	G	G	_	_	· F
Varnish	G	G	Χ	Χ	Χ	Χ	G	G	G	Χ	Χ	Χ	_	Χ	F	Χ	G	G	Χ	G	G	G
Vegetable Oil (Non-food)	G	G	F	G	G	Χ	G	G	G	Χ	G	Х	_	G	_	Χ	G	G	G	G	G	G
Vinegar	G	G	G	F	F	G	G	G	Χ	G	G	F	_	Χ	F	G	G	G	_	Χ	F	G
Vinyl Acetate	G	G	Χ	Χ	Χ	Χ	G	G	_	F	Χ	Χ	_	Χ	_	Χ	_	G	Χ	F	G	G
Water (non-potable)	G	G	G	G	G	G	G	G	G	G	G	G	G	G	G	G	G	G	G	F	F	G
Water— Glycol Mixture	G	G	Χ	G	G	G	G	G	G	G	Χ	F	Χ	Χ	G	G	_	G	G	G	G	G
Water— Petroleum Mixture	G	G	_	G	G	F	G	G	G	Χ	F	Х	G	Χ	G	G	F	G	G	G	G	G
Xylene	G*	G*	Χ	Χ	Χ	Χ	G	G	G	Χ	Χ	Χ	F	Χ	Χ	Χ	G*	G	Χ	G	G	G
Zinc Chloride	G	G	G	G	G	G	G	G	Χ	G	G	G	Χ	G	Χ	G	G	Χ	G	Χ	Χ	Χ
Zinc Sulfate	G	G	G	G	G	G	G	G	G	G	G	G	_	G	Χ	G	G	G	G	Χ	Χ	G

G - Good F - Fair

X - Not Recommended

^{- -} Insufficient Information


^{*}For Intermittent Transfer Only

^{**}Use Approved Freon Hose

^{***}Use Propane Approved Hose Only

 $[\]diamondsuit$ Use Pinpricked Hose for Gas Applications

Eaton Industrial Hose Reminder Proper Hose Storage



Proper Storage of Hose Product

Proper storage conditions can enhance and extend substantially the ultimate life of hose product. Rubber hose products in storage can be affected adversely by temperature, humidity, ozone, sunlight, oils, solvents, corrosive liquids and fumes, insects, rodents and radioactive materials. The appropriate method of storing hose depends to a great extent on its size (diameter and length), and the way in which it is packaged. Hose should not be piled or stacked to such an extent that the weight of the stack creates distortions on the bottom. Since hose products vary considerably in size, weight and length, it is not practical to establish definite recommendations on this point. Hose having a very light wall will not support as much load as would a hose having a wire reinforcement. Hose which is shipped in coils or bales should be stored so that the coils are in a horizontal plane.

Notes			

General Hose Information	0-2 - 0-11
Index	0-20



Hose Construction

Hose Construction

A hose consists of three components including the tube, reinforcement, and cover. Each component serves an important function in contributing to the overall performance of the hose.

Components of a hose:

Tube functions:

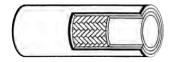
- Convevs media
- Temperature resistant
- Protects reinforcement and cover
- Dissipates static electricity

Reinforcement functions:

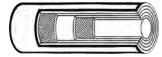
- Supports pressure/ vacuum
- Supports tube
- Controls elongation/ shrinking of hose OD/ID
- Helps fitting retention

Reinforcement types:

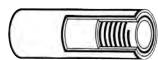
- 1) Braid carbon steel or fiber
- 2) Spiral carbon steel or fiber
- 3) Helical carbon steel



Braid reinforcement



Spiral reinforcement



Helical reinforcement

Cover functions:

- Protects reinforcement from external environment
- Provides weather, abrasion, chemical, temperature, and ozone resistance

Hose Selection

Selecting the proper hose for an application is critical to ensure safety of people and property, as well as long hose life. Therefore, it is important to understand the factors involved.

Factors include:

- Application
- Pressure and/or suction
- Environment
- Compatibility with material conveyed
- Temperature
- Size
- Flexibility
- Bend radius
- Weight

Application

The first step in properly selecting a hose is to identify the application and material to be transferred. Then consider the hoses available for that type of service. Eaton Industrial hose is intended for specific applications and materials.

WARNING Hose use and care:

Never use a hose to transfer material it is not specifically meant to transfer. Doing so could deteriorate the hose and result in leaking, hose bursting, or end blow-offs. This could lead to serious personal injury or death. Always transfer material in a hose that is designed specifically to transfer that material.

A special application consideration, especially in gases, petroleum-based liquids, volatile solvents, and dry material transfer applications, is whether the velocity of the material being transferred will cause static buildup. This, in turn, can cause an explosion.

According to ARPM Hose Handbook 8th edition 2009:

Electrical engineers differ in opinion on the effects of static electricity and the means of dissipating it. In handling gasoline and other petroleum-based liquids, recognized national associations and companies have conflicting opinions on the need for conductive hoses

Until a consensus is reached among all associations, laboratories and users and a standard practice is established, it is essential that the user determine the need for a static bonded hose based on (a) the intended use of the hose, (b) instructions from the company's Safety Division, (c) the ensurer, and (d) the laws of the states in which the hose will be used.

Some types of hose include a body reinforcing wire. This wire can be used for electrical continuity provided that proper contact is made between it and the hose coupling. This can be done by extending the body wire to the ends of the hose, or by attaching a light static wire to the outermost coils of the body wire. This lighter wire is led through the ends of the hose and attached to the couplings. In nonwire reinforced hose, a static wire can be included in the hose body.

The tendency has been toward a grounding connection completely separate from the hose or to have the tube or cover of the hose conducting. Examples would be sand blast hose with conducting tube or aircraft fueling hose with a conducting cover.

An internal static wire could break or lose contact with the couplings and not be detected visually. This could occur from an unusual stress imposed on the hose.

Finally, be aware that many industries have governing agencies that issue mandatory or suggested guidelines for the use of hose in certain applications.

Hose Construction

Pressure & Suction

The selected hose and coupling must be able to continually withstand the maximum pressure that will be generated in the application.

WARNING Hose use and care: Consider both working pressure and pressure surges when determining "maximum" pressure. Failure to select a hose that meets both these requirements could lead to end blow-offs, hose leakage, and hose bursting. The result could be serious injury or death. The Eaton Industrial hose you choose must meet or exceed the required working pressure, and must have a safety factor to allow for surge pressure.

It may be reassuring to know that every length of Eaton Industrial chemical transfer hose is pressure tested to 1-1/2 times the working pressure before it is packaged and shipped. CAUTION In suction applications, suction (or vacuum) considerations are as

considerations are as critical to hose life as pressure considerations. Hoses in these applications are vulnerable to crushing forces because the atmospheric pressure outside the hose is greater than the pressure inside the hose. A hose not having the proper suction rating for your applications may collapse and result in equipment failure.

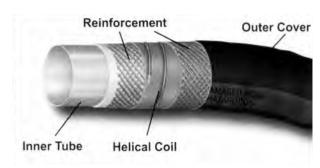
Eaton Industrial suction hoses have helical wire reinforcement and are rated for full vacuum. "Inches of mercury" is the standard of measurement for vacuum. Full vacuum is equal to 29.92 inches of mercury.

Environment & Compatibility

Environment refers to both the external environment and the internal environment in which the hose will be working. Different components of the hose will be affected by these two types of environment.

Most hoses consist of three components: an inner tube, a reinforcement, and an outer cover.

Elastomers are the basic ingredient of all rubber compounds. However, be aware that when specifying tube and cover compounds, significant application differences may exist between two compounds listed as having the same basic elastomer.



For example, Eaton Industrial's Tiger and Otter hoses list inner tubes made from EPDM, but recommended use for each of these hoses is quite different.

These differences occur because compounds contain many materials in addition to elastomers. Some of these materials include processing aids, carbon black, vulcanization agents, accelerators, age resistors, and other ingredients. Before making assumptions about the suitability of a particular hose for a given application, always read the "Applications" information for each specific hose listed in this catalog.

The first hose component, the inner tube, conveys the material being transferred. The tube must be compatible with these materials. This is the hose's internal environment. Whenever you specify a Eaton Industrial hose, refer to the chemical resistance chart in this catalog.

DANGER Never transfer material in an inner tube that is not compatible with that material. Likewise, never use hose at temperatures, pressures, or chemical concentrations above those recommended by Eaton. Doing so will weaken or deteriorate the hose, leading to leakage, hose bursting, or end blow-offs. Personal injury or death can result.

The next hose component, the reinforcement, is the strength member of the hose. Reinforcement usually consists of fiber, thermoplastic, carbon steel, or stainless steel spirals, braids and coils. The helical coil is used in all hardwall hoses and is required in vacuum and suction applications. The coil is necessary to help the hose withstand atmospheric pressure that is greater than the internal pressure of the hose to prevent the hose from collapsing. It is usually made of steel or thermoplastic monofilament.

Hose Construction

The final hose component is the outer cover. The outer cover protects the reinforcement from the external environment. It is usually rubber, thermoplastic, fiber, or metal. The hose outer cover must protect against weathering, abrasion, chemicals, extreme temperature ranges, ozone, and other adverse conditions.

The "Elastomers" chart in this catalog (page P-14) contains a listing of general characteristics of some common elastomers and their physical properties as they relate to specific service needs. When application questions arise, contact Eaton Technical Support:

- North America contact Eaton Technical Support 1-888-258-0222
- For global support contact your local Eaton technical representative.

Heat can be a catalyst for chemical reaction. When selecting a Eaton Industrial hose, consider both the ambient temperature and the temperature of the material being conveyed.

WARNING Do not use a hose at temperatures that exceed the hose temperature rating. Doing so could deteriorate the hose, leading to leaks, hose bursting, and end blowoffs. This could result in serious personal injury or death.

Cold temperatures are another consideration. Hose must be flexible and be able to withstand temperatures well below 0°F in some applications.

Be aware that rated hose temperatures do not imply that a hose can handle all materials within the listed temperature range and concentration.

For specific application information and hose temperature ratings, always follow the guidelines in this catalog, or contact Eaton Technical Support:

- North America contact Eaton Technical Support 1-888-258-0222
- For global support contact your local Eaton technical representative.

All chemicals listed in the chart are rated at 70°F unless otherwise stated.

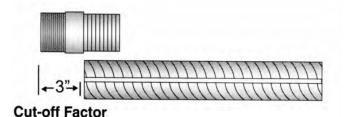
Size

Size can refer to the length of the hose, the inner diameter (I.D.), and the outer diameter (O.D.). To determine the correct length of hose for an application, always remember to subtract the cut-off factor for each end fitting or coupling from the overall length of the assembly. For example, if the total length of the assembly needs to be 20 feet, and each end extends past the hose three inches, the cut-off factor is three inches at each end, or six inches total. Twenty feet minus six inches yields a hose length of 19-1/2 feet.

Remember to subtract the cut-off factor for each end fitting when preparing hose.

Inner diameter is important in relation to volume transfer requirements. The larger the hose inner diameter, the greater the volume of material that can be transferred in a given time.

WARNING Be aware that if you replace a hose with one having a different I.D. than the original hose, material velocity could increase or decrease, possibly creating static electricity. This could lead to an explosion causing serious injury or death.



Hose Maintenance

Hose Maintenance

Hose has a limited life based on the severity and type of chemical contact, environment or exposure to heat and petroleum products. Eaton recommends the following maintenance procedure to determine when hose should be replaced.

General Test and Inspection Procedures for Hose

An inspection and hydrostatic test should be done periodically to ensure hose is suitable for continued service.

A visual inspection of the hose should be made for loose covers, kinks, bulges, or soft spots which might indicate broken or displaced reinforcement. The couplings or fittings should be closely examined and, if there is any sign of movement of the hose from the couplings, the hose should be removed from service.

The periodic inspection should include a hydrostatic test for one minute at 150 percent of the recommended working pressure of the hose. During the hydrostatic test, the hose should be straight, not coiled or in a kinked position. Water is the usual test medium and, following the test, the hose may be flushed with alcohol to remove traces of moisture. A regular schedule for testing should be followed and inspection records maintained.

Hose Inspection

Hose assemblies shall be inspected and tested immediately after the hose is subjected to abnormal abuse such as: severe end pull, flattening or crushing or sharp kinking. As you inspect a hose assembly, remember that most hose failures occur between the coupling and the first three feet along the hose length. Pay close attention to this area. Any hose that has been recoupled shall be prooftested for one minute at 150 percent of the recommended working pressure of the hose, and inspected before being placed in service.

SAFETY WARNING:
Before conducting any pressure tests on hose, provision must be made to ensure the safety of the personnel performing the tests and to prevent any possible damage to property. Only trained personnel using proper

tool

tools and procedures should conduct any pressure tests.

The following guidelines should be adhered to during testing and/or inspection:

1. Air or any other compressible gas must never be used as the test medium because of the explosive action of the hose should a failure occur. Such a failure might result in possible damage to property and serious bodily injury.

- Air should be removed from the hose by bleeding it through an outlet valve while the hose is being filled with the test medium.
- 3. Hose to be pressure tested must be restrained by placing steel rods or straps close to each end and at approximate 10 foot (3m) intervals along its length to keep the hose from "whipping" if failure occurs; the steel rods or straps are to be anchored firmly to the test structure but in such a manner that they do not contact the hose which must be free to
- 4. The outlet end of hose is to be bulwarked so that a blown-out fitting will be stopped.
- 5. Provisions must be made to protect testing personnel from the forces of the pressure medium if a failure occurs.
- Testing personnel must never stand in front of or in back of the ends of a hose being pressure tested.
- 7. If liquids such as gasoline, oil, solvent, or other hazardous fluids are used as the test fluid, precautions must be taken to protect against fire or other damage should a hose fail and the test liquid be sprayed over the surrounding area.

Visual Inspection

1. Hose

Any cuts, gouges or tears in the cover which do not expose the reinforcement should be repaired before the hose is returned to service. If the reinforcement is exposed, retire the hose from service.

Covers may show surface cracking or crazing due to prolonged exposure to sunlight, ozone, or high temperature during soak tank cleaning. Such deterioration, which does not expose reinforcing materials, is not cause for retirement.

Check for signs of soft spots, blisters, and kinking. If soft spots exist, pressure test the hose assembly and determine whether it is necessary to discard it.

WARNING If cover blisters exist, be careful not to pop them. If the hose was damaged in such a way that material was allowed to leak between the cover and inner tube, the

blisters may contain this material. If the material is hazardous and splatters when the blisters are popped, it could cause serious physical injury.

Hose Maintenance

Look for any indication of kinking or broken reinforcement as evidenced by any permanent distortion, longitudinal ridges, or bulges.

According to RMA IP-11-7 Chemical Hose Bulletin, crushed or kinked spots where the hose O.D. is reduced by 20 percent or more of the normal O.D. indicate the hose probably has internal damage. The hose assembly must be removed from service to ensure the safety of people in the work area.

WARNING: Kinks can cause hose to burst, leading to bodily harm.

Hose containing kinked or crushed spots where the hose O.D. is reduced by 20 percent may be used if the hose passes the hydrostatic tests. Use a caliper to measure the hose outer diameter at several places around the diameter to determine any O.D. reduction. An inspection mirror and a flashlight can be used to inspect the inner tube for abuse, wear, and/or chemical attack.





2. Couplings

All metals are subject to attack by various chemicals. Check with the manufacturer to make sure that suitable end fittings, appropriate to both the hose and the chemical being handled, are being used.

Exposed surfaces of couplings, flanges and nipples shall be examined for cracks or excessive corrosion. Either condition shall cause the hose assembly to be retired from service. Any evidence of coupling or nipple slippage on the hose is cause for removing the hose assembly from service.

The Rubber Manufacturers Association (RMA) has published a series of technical bulletins which detail maintenance, testing, and inspection recommendations.

Because the life expectancy of the hose is limited, the user must be alert to signs of impending failure, particularly when the conditions of service include high working pressures and/or the conveyance or containment of hazardous materials. The periodic inspection and testing procedures described here provide a schedule of specific measures which constitute a minimum level of user action to detect signs indicating hose deterioration or loss of performance before conditions leading to malfunction or failure are reached.

SAFETY WARNING:
Failure to properly
follow the manufacturer's
recommended procedures
for the care, maintenance
and storage of a particular
hose might result in its
failure to perform in the
manner intended and
might result in possible
damage to property and
serious bodily injury.

Hydrostatic Pressure Test

For large-bore hose being used in dock service, an inspection card which describes the hose, manufacturer, date received, purchase order number, and date of installation should be maintained for each hose. The inspection card should be used to record the test results and condition of the hose.

Eaton recommends that new hose assemblies be hydrostatically tested before being placed in service. Hydrostatic testing should be done at periodic intervals to determine if a hose is suitable for continued service. The hydrostatic test and examination shall be conducted in the following manner.

Hose to be pressure tested must be restrained by placing steel rods or straps close to each end and at approximate 10 foot (3m) intervals along its length to keep the hose from "whipping" if failure occurs; the steel rods or straps are to be anchored firmly to the test structure but in such a manner that they do not contact the hose which must be free to move.

- Hose shall lie in a straight and horizontal position supported on rollers to permit easy movement when under the test pressure.
- Water should be used as the test liquid. Never pressure test with solvents, corrosive liquids, or with compressed gases.
- 3. Fill the hose with water with the outlet end raised and the outlet valve open to ensure the complete removal of air. When all the air has been expelled, close the outlet valve and lower the raised end.
- 4. For new hose, raise the pressure to 2 times the rated working pressure of the hose and hold for 5 minutes. During this hold period, the hose shall be examined for leaks at the couplings, fitting slippage, or for any indication of weakness in the hose structure.
- For used hose, test with a pressure of 1-1/2 times the rated working pressure of the hose for one minute and examine as above.
- Completely relieve test pressure from the system prior to releasing hose from test equipment.
- Thoroughly drain the water from the hose after completion of the hydrostatic test.

Electrical Continuity

When required by the user, electrical continuity between the fittings shall be tested using an ohm meter. The hose must be clean and dry for this test.

Hose Maintenance

General Care and Maintenance of Hose

Hose should not be subjected to any form of abuse in service. It should be handled with reasonable care. Hose should not be dragged over sharp or abrasive surfaces unless specifically designed for such service. Care should be taken to protect hose from severe end loads for which the hose or hose assembly was not designed. Hose should be used at or below its rated working pressure; any changes in pressure should be made gradually so as to not subject the hose to excessive surge pressures. Hose should not be kinked or be run over by equipment. In handling large size hose, dollies should be used whenever possible; slings or handling rigs, properly placed, should be used to support heavy hose used in oil suction and discharge service.

Hose Repair

There are some circumstances in which chemical hoses can be repaired. For example, if a hose has been kinked near the coupling and a close inspection of the assembly reveals that this is the only damage, the assembly can be repaired.

WARNING Wear safety glasses, gloves, and protective clothing when cutting hose. They will help protect your eyes and skin from flying debris. When recoupling a used hose assembly, begin by cutting

the hose far enough beyond the shank to eliminate the possibility of cutting into the shank. When cutting out a kink, cut behind the kink far enough so that the ID/OD of the remaining hose is round. Use calipers to confirm roundness. Make sure to cut the hose squarely. Next wipe the inner tube of the cut end with a clean rag.

Before recoupling the hose, make sure to carefully inspect the tube. This is important because it is easy to see the condition of the tube and reinforcement of the hose when the coupling is cut off. Look for any evidence of deterioration of the hose tube. If there are signs of deterioration, remove the hose assembly from service. If after close inspection none of these signs is present, the hose may be recoupled.

Any hose that has been used to convey an abrasive material, such as plastic pellets and powders, should not be recoupled due to the inherent thickness reduction that results from the transfer of abrasive materials.

Finally, pressure test and tag any recoupled assembly as recommended.

Storage

Proper storage conditions can enhance and extend substantially the ultimate life of hose products. Rubber hose products in storage can be affected adversely by temperature, humidity, ozone, sunlight, oils, solvents, corrosive liquids and fumes, insects, rodents and radioactive materials. The appropriate method

for storing hose depends to a great extent on its size (diameter and length), the quantity to be stored, and the way in which it is packaged. Hose should not be piled or stacked to such an extent that the weight of the stack creates distortions on the lengths stored at the bottom. Since hose products vary considerably in size, weight, and length, it is not practical to establish definite recommendations on this point. Hose having a very light wall will not support as much load as would a hose having a heavier wall or hose having a wire reinforcement. Hose which is shipped in coils or bales should be stored so that the coils are in a horizontal plane.

Storage Do's:

- Whenever feasible, rubber hose products should be stored in their original shipping containers which provide some protection against the deteriorating effects of oils, solvents, and corrosive liquids; shipping containers also afford some protection against ozone and sunlight.
- Certain rodents and insects will damage rubber hose products, and adequate protection from them should be provided. Be sure ends are capped to keep out insects, rodents, and other contaminants that can damage the hose.
- Hose shipped in coils or bales should be stored so the coils are in a horizontal plane.

- Store items on a first-in, first-out basis. Remember that even under the best of conditions, an unusually long shelf life will deteriorate certain rubber products. Inspect and test the hose assembly before placing it in service. Usually, any wear or damage will be apparent during inspection or testing.
- The ideal temperature for the storage of rubber products ranges from 50° to 70°F (10-21°C) with a maximum limit of 100°F (38°C). If stored below 32°F (0°C), some rubber products become stiff and will require warming before being placed in service.
- Storage areas should be relatively cool and dark, and free of dampness and mildew. Items should be stored on a first-in, first-out basis, since even under the best of conditions, an unusually long shelf life could deteriorate certain rubber products.

Storage Don'ts:

 Don't pile or stack hose to such an extent that the weight of the stack distorts the lengths stored on the bottom. Remember that hose having a very light wall will not support as much load as a hose having a heavier wall or wire reinforcement.

Hose Maintenance

- Don't store rubber products near heat sources such as radiators and base heaters, or near electrical equipment that might generate ozone. Also do not store hose for long periods in geographical areas of known high ozone concentration. Ozone ages rubber.
- Don't expose hose to direct or reflected sunlight during storage. This ages rubber.
- Don't store uncovered hose under fluorescent or mercury lamps. They generate light waves harmful to rubber.
- Don't hang hose assemblies on hooks, nails, or other devices which could cut or damage hose.

The Rubber Manufacturers Association has published separately a series of Hose Technical Information bulletins describing hoses designed for different applications which detail Maintenance, Testing and Inspection recommendations. Refer to the ARPM Catalog of Publications, issued annually, to determine the availability of the latest edition. Bulletins published include the following:

Publication No.

IP 11—1— Steam Hose

IP 11—2 — Anhydrous Ammonia Hose

IP 11—4— Oil Suction and Discharge Hose

IP 11-5- Welding Hose

IP 11-6- Fire Hose

IP 11—7— Chemical Hose

ARPM

1400 K Street, N.W. Washington, D.C. 20005

RMA Publications order desk: (800) 325-5095

Proper Used Hose Storage

Before placing used hose in storage, completely drain it and flush out any potentially explosive vapors or corrosive residues.

Also make sure you dispose of waste in a manner that complies with federal, state, and local environmental regulations.

WARNING: Take extreme care when flushing out a chemical hose with water. Some chemicals, such as concentrated acids, may react with water and cause spattering. These materials can cause serious personal injury or death if they get into eyes or onto skin. Wear safety glasses, gloves and other protective clothing to help guard against this.

Continue by laying the hose assembly on a solid support, allowing air to circulate through it. This helps extend the hose life. Further, store the hose in a cool, dark, dry place at a temperature ideally between 50°F and 70°F.

Proper Hose Handling

Proper hose handling can help preserve hose assembly life and work environment safety. Therefore, consider the following points when handling hose assemblies.

- Avoid crushing or kinking the hose. This can cause severe damage to the reinforcement that isn't always obvious when looking at the cover.
- Do not drag the hose or lift a large bore hose from the middle of its length with the ends hanging down. Doing so can cause kinking, cover cuts, hose reinforcement damage, and coupling damage.
- Limit the curvature of the hose to the minimum bend radius recommended by the manufacturer.
 Also avoid sharp bends at the end fittings and at manifold connections.
- Do not exceed pressure and temperature limits because this could damage the hose and ultimately result in serious bodily injury or property damage. Monitor pressure and temperature during hose use.
- Never allow chemicals, solvents, or any other hazardous materials to drip onto ground.
 Always comply with environmental laws.

- Never allow chemicals to drip on the exterior of a hose or allow hose to lay in a pool of chemicals. The hose cover may not have the chemical resistance of the tube. If a corrosive material comes into contact with the hose reinforcement, the result could be early hose failure.
- Avoid extreme flexing of the hose near the coupling. If necessary, use elbows in the piping system to assure a straight line connection with the hose.
- Protect hose from heat, flame, cutting, and twisting. Use shields or clamps to do this.
- Support hose to avoid mechanical strain on couplings.
- Be aware that dropping or dragging the assembly, chemical incompatibility, exposure to temperature extremes, or extensive internal coupling abrasion can cause leaks and reduce coupling retention.

WARNING: Do not use damaged hose. Doing so could result in serious personal injury or death.

Hose Maintenance

Cleaning Hose Assemblies

Cleaning of hose assemblies should be done at a facility with the means of disposing of wastes and hazardous materials properly. All water and/or cleaning solutions used should be retained and disposed of in a way that complies with applicable laws

Eaton Industrial does not recommend that distributors handle hose assemblies that have not been cleaned properly.

When you clean a tank or change the materials to be transferred, clean the hose assemblies. Three methods can be used: the soak tank, the closed loop system, or the rotating brush. The most appropriate method will depend on the hose use and location.

WARNING: Use of pressure wands to clean hose is not recommended. The high concentration of heat and pressure in a confined area can damage the hose inner tube and lead to hose bursting, leakage, spraying, or end blow-offs. This could cause serious personal injury or death.

WARNING: Always wear safety glasses, gloves, and protective clothing when cleaning hose, no matter which hose cleaning method you use. Otherwise, burns, blisters, eye damage or other injuries could occur.

If you choose the soak tank method, the cleaning solution usually caustic soda and water- should be no more than 150°F. Gently lay the hose in the cleaning solution to prevent it from splashing.

Soak the hose no more than 15 minutes to prevent the hose from becoming brittle with a shortened service life. Flush the hose thoroughly with clean water. After making sure that all the water is drained from the hose, store the hose in a cool, dry place. Once the hose has cooled (approximately 45 minutes), cap the ends to keep contaminants out.

The second method of cleaning is the closed-loop system. With this method, the caustic solution used to clean the tank is also pumped through the hose and back to the tank. Typically, fluid is 180°F and is pumped through the system until the tank is clean.

When the cleaning process is complete, flush the hose thoroughly with water. Store the hose in a cool, dry place. Cap the ends to keep contamination out.

WARNING: Strong acids should be thoroughly drained prior to and after cleaning to avoid an exothermic reaction.

Class Oil Resistance

Rubber hose is used to convey petroleum products both in the crude and refined stages. The aromatic content of refined gasoline is often adjusted to control the octane rating. The presence of aromatic hydrocarbons in this fuel generally has a greater effect on rubber components than do aliphatic hydrocarbons. Aromatic materials in contact with rubber tend to soften it and reduce its physical properties. For long lasting service, the buyer of gasoline hose should inform the hose manufacturer of the aromatic content of the fuel to be handled so that the proper tube compound can be recommended for the specific application.

The effects of oil on rubber depend on a number of factors that include the type of rubber compound, the composition of the oil, the temperature and time of exposure. Rubber compounds can be classified as to their degree of oil resistance based on their physical properties after exposure to a standard test fluid. As a guide to the user of the hose in contact with oil, the oil resistance classes and a corresponding description are listed.

Physical Properties After Exposure to Oil


	Volume Change Maximum	Tensile Strength Retained
Class A (High oil resistance)	+25%	80%
Class B (Medium-High oil resistance)	+65%	50%
Class C (Medium oil resistance)	+100%	40%

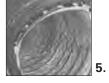
Troubleshooting




















WARNING: Selection of the proper hose for the application is essential to the proper operation and safe use of the hose and related equipment. Inadequate attention to selection of hose for the application can result in serious bodily injury or property damage. In order to avoid serious bodily injury or property damage resulting from selection of the wrong hose, you should carefully review the information in this catalog.

Hose failures can be caused by conditions such as excessive pressures, fluid incompatibility, extreme temperatures and many more. Eaton has illustrated below some of the more common failures. If the conditions you are experiencing are not listed, please contact **Eaton Technical Support** for North America at 1-888-258-0222 for global technical support contact your local Eaton technical representative.

1. Problem: The hose has exposed reinforcement and a loose cover. This could be caused by an abrasive environment or the life of the hose has been exceeded.

Solution: Route hose properly to avoid excessive abrasion. Some hoses are made with materials that handle abrasion better.

2. **Problem:** Cracks in the hose cover can be caused by prolonged exposure to sunlight, ozone or high temperatures.

Solution: Store hose in cool dark areas when possible. Do not store or use the hose where the recommended temperature rating is exceeded.

3. Problem: Cuts, gouges, or tears in hose tube can be caused by improper cleaning with high-pressure water wand.

Solution: Do not use high pressure water wand to clean hoses. Instead, three cleaning methods are commonly used: the soak tank, the closed loop system or the rotating brush. The most appropriate method will depend on the hose use and location.

4. Problem: Bubbling and flaking of the tube material caused by the tube not being compatible with the chemical being conveyed.

Solution: Check the chemical resistance guidelines to make sure the hose you are using is compatible with the chemical(s) being transferred. Also, make sure the hose can handle the application temperatures.

5. Problem: Deterioration of the hose tube has caused the reinforcement to be exposed. This may be caused by abrasive material being conveyed through a hose not made for this abrasive material or hose life has been exceeded.

Solution: Make sure that the hose can handle the material being conveyed. Possibly use a hose with a thicker tube.

6. Problem: Hose is kinked due to exceeding the minimum bend radius of the hose. The result is damaged reinforcement.

Solution: To avoid this problem, check the minimum bend radius of the hose and route the hose so the minimum bend radius is not exceeded.

7. Problem: Improperly banded shank may create a possible leak path.

Solution: Make sure the coupling is secured tightly and according to manufacturer's specifications. Bands should be placed inside of the barbs on the coupling shank, toward the coupling side. The band farthest from the hose end should be tightened first. If two bands are present, Eaton suggests rotating the clamp buckles 180° from each other.

8. Problem: Overtightened band could cause leaks, spraying and end blowoffs. Band was applied with excessive pressure and cut the cover of the hose causing reinforcement to be exposed.

Solution: Do not attach bands at pressures that are too high. Apply the bands to the manufacturer's recommended settings.

9. Problem: The steam hose has developed cracks in the cover due to heat in the application.

Solution: Steam hose has a limited service life. It should be inspected before every use. Any crack that exposes the reinforcement is a reason for the hose to be removed from service.

Flow Rate, Pressure Drop and Flow Capacity

There are several factors which affect selection of a hose sized such that it will provide the desired rate of flow at the required pressure; these are:

- Hose size
- Hose length
- · Hose fittings
- Material conveyed
- Bends
- Static head pressure

Hose Size

Undersized pressure lines produce excessive pressure drop with attendant energy loss and heating, and undersized suction lines cause cavitation at the pump inlet. Oversized hose assemblies, on the other hand, are excessively costly and generally too heavy.

In selecting hose for hydraulic systems, the following empirical values can be used to achieve minimum pressure drop consistent with reasonable hose size (see Chart 2):

Velocity of pressure lines 7 to 15 ft./sec. Velocity of short pressure lines to 20 ft./sec. Velocity of suction lines 2 to 5 ft./sec. To use Chart 2, lay a straight-edge across the chart as shown by the dotted line. To minimize pressure drop, always use the next larger size hose shown if the line passes between sizes listed.

Hose Length

Chart 1 gives the pressure drop in different-sized hoses based on hoses of 100-foot length, and is based on water as the material conveyed. For hoses of a different length, these values must be corrected. For example, a 100-foot length of 1/2" hose causes a pressure drop of 100 lbs./in.2 at a flow rate of 10 gal./min. If the hose in question is 50 feet long, the pressure drop derived from Chart 1 must be corrected by multiplying the value by the ratio of the actual length to 100 feet, or 50/100, or 0.5. Therefore, the actual

pressure drop caused by a 50-foot length of 1/2" hose, at a flow rate of 10 gal./min. is 50 lbs./in.² (0.5 x 100 = 50 lb./in.²).

Hose Fittings and Fluid Conveyed

In most cases, the end fitting openings are slightly smaller than the hose itself. However, this varies widely with hose fitting designs from 'full-flow' ends which have the same I.D. as the hose, down to as much as 1/8" smaller I.D. than the hose bore. To allow for this, assume a 10-to-15% greater flow rate than actually measured in the system when determining pressure drop.

Chart 1 is based on water as the material conveyed. and for other fluids it is necessary to correct for the difference in specific gravity and viscosity. Chart 3 lists common fluids, their specific gravities, viscosities, and corresponding correction factors. To determine the pressure drop for a specific fluid, first determine the pressure drop from Chart 1 for the hose length then divide this by the correction factor found in Chart 3. For example, the 50-foot length of 1/2" hose just described had a pressure drop of 50 lbs./in.2 at a flow of 10 gal./ min. of water. To determine the pressure drop if #2 fuel oil is the material conveyed, divide by 0.752 (from Chart 3) $50 \div 0.752 = 66.5$ lbs./ in.2 pressure drop. If, on the other hand, the material conveyed is Type #3 gasoline, the pressure drop would be $50 \div 1.19 = 42$ lbs./in.2

CHART 1. Hose Flow Rate vs. Pressure Drop

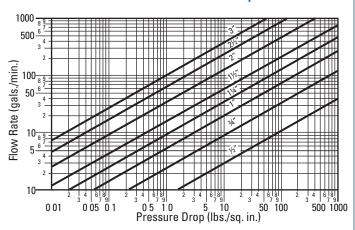
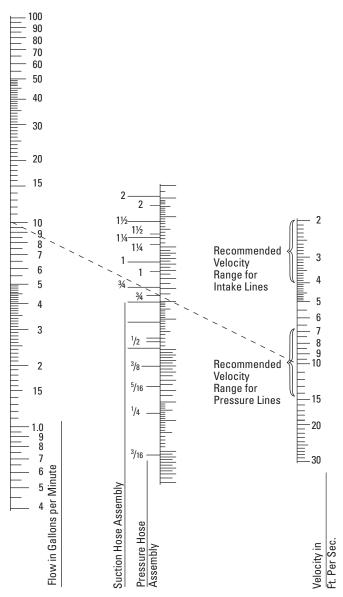


CHART 2. Hose Flow Capacity



Hose Replacement Worksheet

Eaton recommends using the STAMPED process to aid in determining the correct hose and coupling for your

When selecting a hose, always use this worksheet in conjunction with this catalog. Read all instructions concerning the hose you are selecting. If any questions arise contact Eaton Technical Support at 1-888-258-0222.

- S Size (I.D., O.D. and length)
- T Temperature of material conveyed and environmental
- A Application, the conditions of use
- M Material being conveyed, type and concentration
- **P Pressure** to which the assembly will be exposed
- E Ends; style, type, orientation, attachment methods, etc.
- **D Delivery** testing, quality, packaging, and delivery requirements

application. This worksheet
is designed to help you orga
nize information for deter-
mining the best hose for a
given application. The ques-
tions are based on the hose
selection factors described
earlier in this catalog.

earlier in this catalog.
1. Size
Flow (cubic feet per minute) requirements?
See RMA Water Discharge table.
Hose I.D. requirements given the flow requirements?
Pressure drop?
Length requirements (excluding hose ends)?
2. Temperature
Temperature range of material to be transferred?
Min Max Average
Year-round external environment temperature range?
Cleaning temperature?
3. Application
If the application is new, what service is to be performed?
If it is an existing application, do not replace a failed hose without finding out the cause of the failure. The hose may have been specified incorrectly originally. Ask the following questions:
What hose was in use?
Why did it fail?
How long did the hose last?
Have the service conditions changed since the failed hose was installed?
Any movement during loading or unloading process such as flexing or other repetitive motion?
What other hose conditions exist in addition to the one at the failure point?
Was hose cleaned and dried prior to transferring the next material?
Examine other hoses in similar service to avoid unexpected failures.
4. Material: Compatibility & Environment
Internal and external environment consideration. Internal environment relates to the material being conveyed. External environment relates to anything originating from outside the hose.
Check all that apply. Ozone
Abrasive materials (conveyants and external) Acids/caustics
Petroleum products (aromatics, aliphatics, etc.) Animal fats (oils)
☐ Materials that could cut or gouge hose ☐ Sparking or flames ☐ Cleaning with steam
Material to be transferred?
Material concentration (%)?
What hose cleaning solution(s) will be used?

S-	Size	5. Pressure & Suction							
т.	(I.D., O.D. and length) Temperature of	What working pressure is required?							
	material conveyed and environmental	Are pressure surges involved in this application? How high?							
A -	Application,	What safety factor is required?							
M -	the conditions of use Material being	Is this a suction application? What vacuum rating is required?							
	conveyed, type	6. Ends							
Р.	and concentration Pressure to which	End							
•	the assembly will be exposed	Material							
E -	Ends; style, type, orientation, attachment	Attachment Method							
	methods, etc.	7. Delivery							
D -	Delivery testing, quality, packaging, and	Oty. required Date required Pkg. requirements							
	delivery requirements	Testing Required - No Yes If Yes, Type:							
		Certification Required - No Yes If Yes, Type:							
Spe	cial Requirements/Other	Information							
Will	the selected hose need to	possess any of the following features:							
Brai	nding information needed o	n the hose?							
Cold	or coding?								
Any	special designations requir	ed by agencies or associations?							
Will	any regulatory agency appr	rovals be required? If yes, which one(s)?							
Nor	-conductive rubber needed	to prevent transmittal of electricity?							
Stat	ic wire or static-dissipating	tube to prevent static electricity buildup and discharge sparks?							
Pinp	pricked cover to resist bliste	ering when transferring hot materials or air/gases under pressure?							
Abra	asion sleeve or guard?								
Hea	t shield?								
Sub	-zero exposure resistance?								
Spe	cial assembly requirements	.?							
Con	tinuous transfer service or	intermittent service?							
Flex	sibility: Do space restrictions	s exist where the hose will be used?							
Ben	d Radius: of the hose relati	ve to space in which hose will be used?							
Con	-	of the hose, how flexible will it need to be (check one)?							
Wei	Extremely flexible aht: How will the hose be	Slightly flexible Not an issue							
	v important is the weight o Very important	f the hose going to be in this application (check one)? Slightly important Not an issue							
		s starting on page N-1–N-11. Support at 1-888-258-0222.							

Steam Temperatures

Temperatures of Saturated Steam at Various Pressures

Lbs. Per Sq. Inch Pressure	Degrees Fahrenheit	Degrees Centigrade	Lbs. per Sq. Inch Pressure	Degrees Fahrenheit	Degrees Centigrade
0	212.0	100.0	110	344.1	173.4
 5	227.1	108.4	115	347.2	175.1
10	239.4	115.2	120	350.1	176.7
15	249.8	121.0	125	352.9	178.3
20	258.8	126.0	130	355.6	179.8
22	261.2	127.8	135	358.3	181.3
24	265.3	129.6	140	360.9	182.7
26	268.3	131.3	145	363.4	184.1
28	271.2	132.9	150	365.9	185.5
30	274.1	134.5	155	368.2	186.8
32	276.8	136.0	160	370.6	188.1
34	279.3	137.4	165	373.9	189.4
36	281.8	138.8	170	375.3	190.7
38	284.4	140.2	175	377.4	191.9
40	286.7	141.5	180	379.6	193.1
42	289.0	142.8	185	381.7	194.3
44	291.2	144.0	190	383.7	195.4
46	293.5	145.3	195	385.9	196.6
48	295.5	146.4	200	387.9	197.7
50	297.7	147.6	205	398.8	198.8
52	299.9	148.7	210	391.6	199.8
54	301.6	149.8	215	392.9	200.5
56	303.6	150.9	220	395.4	201.7
58	305.4	151.9	225	397.2	202.9
60	307.4	153.0	230	399.0	203.9
62	309.2	154.0	235	400.7	204.8
64	310.8	154.9	240	402.5	205.8
66	312.6	155.9	245	404.2	206.8
68	314.2	156.8	250	406.1	207.8
70	316.0	157.0	255	407.7	208.7
72	317.7	158.7	260	409.4	209.7
74	319.3	159.6	265	411.0	210.6
76	320.9	160.5	270	412.6	211.4
78	322.3	161.3	275	414.2	212.3
80	323.8	162.1	280	415.7	213.2
 85	327.6	164.2	300	421.0	216.1
90	331.2	166.2	350	436.5	224.7
95	334.6	168.1			
100	337.8	169.9	WARNING Steam heat	is hotter than 212°F (boil	ing water) and increases in temperature
105	341.1	171.7	as pressure increases.	(22	Part of the second of the seco

Flow Capacities

Flow Capacities of Hose Assemblies at Suggested Flow Velocities

The chart below is designed and provided as an aid in the determination of the correct hose size.

Example: At 13 U.S. gallons per minute, what is proper hose size within the suggested velocity range for pressure lines?

Solution: Locate 13 U.S. gallons per minute in the left hand column and 10 feet per second in the right hand column (the center of the suggested velocity range for pressure lines). Lay a straightedge across the two points. The inside diameter is shown in the center column nearest the straight edge.


For suction hose, follow the same procedure except use suggested velocity range for pump inlet lines in the right hand column.

Based on Formula

AREA (SQ. IN.) =
$$\frac{\text{G.P.M.} \times 0.3208}{\text{VELOCITY (FT./SEC.)}}$$

*Suggestions are for oils having a maximum viscosity of 315 S.S.U. at +100°F (+38°C) and operating at temperatures between +65°F and +155°F (+54°C to +69°C). Under certain conditions, velocities in pressure lines can be increased up to 25 feet per second. Contact Aeroquip with specific information on your application.

To convert U.S. gallons into Imperial gallons multiply U.S. gallons by 0.83267. Imperial gallons into U.S. gallons multiply Imperial gallons by 1.20095. U.S. gallons to litres multiply by 3.785. Litres to U.S. gallons, multiply by 0.2642.



Elastomer Chart

The chart below shows the general characteristics of some of the common rubber compounds. Elastomers are mixed with various chemicals to provide a wide range of physical properties for specific service needs.

ASTM Designation	Common Name	Composition	General Properties
CR	Neoprene	Chloroprene	 Good abrasion Good weathering resistance Good oil resistance Flame retarding
NBR	Nitrile (Buna-N)	Acrylonitrile-butadiene	Excellent oil resistanceModerate resistance to aromatics
IIR	Butyl	Isobutylene-isoprene	 Excellent ozone resistance Good resistance to fire resistant fluids Good heat resistance Low permeability Poor resistance to petroleum fluids
CIIR	Chlorinated Butyl	Chloro-isobutylene isoprene	Same as Butyl
SBR	SBR	Styrene-butadiene	Good abrasion resistancePoor resistance to petroleum fluids
EPDM	EPDM	Ethylene-propylene diene terpolymer	 Excellent ozone resistance Good chemical resistance Good temperature resistance Poor resistance to petroleum fluids
KLPE	Cross-Linked Polyethylene	Polyethylene & cross linking agents	• Excellent chemical resistance
EVA	EVA	Ethylvinylacetate	Excellent flexibilityChemical resistance
LLDPE	Linear, low density Polyethylene	Linear, low density Polyethylene	Excellent ESCR resistantFDA Approved NSF 51 material available
Nylon 11	Nylon 11	Nylon 11	Good chemical resistance
PVC/PU Blend	PVC/PU Blend	Polyvinyl flouride/polyurethane Blend	Excellent chemical resistance
PVDF	KYNAR®	Polyvinylidene flouride	• Excellent Chemical resistance.
PA	Nylon	Polyamide	 Good abrasion resistance Good chemical resistance Low coefficient of friction
CSM	Hypalon	Chloro-sulfonated Polyethylene	 Excellent ozone resistance Good abrasion resistance Good heat resistance Fair petroleum qualities
NR	Natural Rubber	Polyisoprene	Excellent abrasion resistance Acid resistance Not oil resistant
V-NBR	Vinyl Nitrile	PVC/NBR	Good ozone resistance Good resistance to animal fats & oils Good petroleum resistance
UHMWPE	Ultra-high molecular weight polyethylene	Polyethylene	 Excellent chemical resistance Moderate heat resistance Excellent abrasion resistance FDA-accepted material
СМ	CPE	Chlorinated Polyethylene	 Excellent ozone resistance Excellent weathering resistance Good abrasion resistance Good heat resistance Good resistance to petroleum oils
XNBR	Carboxylated Nitrile	Carboxylated Acrylonitrile-butadiene	Excellent abrasion resistance Excellent oil resistance Excellent weather resistance
PTFE	Teflon	Polytetrafluoroethylene	Excellent temperature resistance Excellent chemical resistance FDA accepted material Low coefficient of friction for high flow rates and easy cleaning Excellent resistance to thermocycling
PVC	PVC	Polyvinylchloride	Resistant to many chemicals Good Flexibility
FEP KYNAR is a registered tradem	Teflon	Fluorinated Ethylene Propylene	Excellent temperature resistance Excellent chemical resistance FDA accepted material Low coefficient of friction for high flow rates and easy cleaning Excellent resistance to thermocycling

Mass Equivalents Chart

Pounds (lb)	Grams (g)	Kilograms (kg)	Tons	Ounces (oz)		
1	453.5930	0.4536	0.0005	16		
10	4,535.9300	4.5359	0.0050	160		
20	9,071.8600	9.0719	0.0100	320		
30	13,607.7900	13.6078	0.0150	480		
40	18,143.7200	18.1437	0.0200	640		
50	22,679.6500	22.6797	0.0250	800		
60	27,215.5800	27.2156	0.0300	960		
70	31,751.5100	31.7515	0.0350	1,120		
80	36,287.4400	36.2874	0.0400	1,280		
90	40,823.3700	40.8234	0.0450	1,440		
100	45,359.3000	45.3593	0.0500	1,600		
120	54,431.1600	54.4312	0.0600	1,920		
130	58,967.0900	58.9671	0.0650	2,080		
140	63,503.0200	63.5030	0.0700	2,240		
150	68,038.9500	68.0390	0.0750	2,400		
160	72,574.8800	72.5749	0.0800	2,560		
170	77,110.8100	77.1108	0.0850	2,720		
180	81,646.7400	81.6467	0.0900	2,880		
190	86,182.6700	86.1827	0.0950	3,040		
200	90,718.6000	90.7186	0.1000	3,200		
210	95,254.5300	95.2545	0.1050	3,360		
220	99,790.4600	99.7905	0.1100	3,520		
230	104,326.3900	104.3264	0.1150	3,680		
240	108,862.3200	108.8623	0.1200	3,840		
250	113,398.2500	113.3983	0.1250	4,000		
260	117,934.1800	117.9342	0.1300	4,160		
270	122,470.1100	122.4701	0.1350	4,320		
280	127,006.0400	127.0060	0.1400	4,480		
290	131,541.9700	131.5420	0.1450	4,640		
300	136,077.9000	136.0779	0.1500	4,800		
310	140,613.8300	140.6138	0.1550	4,960		
320	145,149.7600	145.1498	0.1600	5,120		
330	149,685.6900	149.6857	0.1650	5,280		
340	154,221.6200	154.2216	0.1700 5,			
350	158,757.5500	158.7576	0.1750	5,600		
360	163,293.4800	163.2935	0.1800	5,760		
370	167,829.4100	167.8294	0.1850	5,920		
380	172,365.3400	172.3653	0.1900	6,080		
390	176,901.2700	176.9013	0.1950	6,240		
400	181,437.2000	181.4372	0.2000	6,400		

 $Mass = 1 \text{ kg} = 0.001 \text{ metric ton} = 2.20462 \text{ lb}_m = 35.27392 \text{ oz}$

 $1 lb_m = 16 oz = 5 \times 10^{-4} ton = 453.593 g = 0.53593 kg$

Length =1 m = 100 cm = 1000 mm = 10 6 microns (μ m) = 10 10 angstroms (\mathring{A})

= 39.37 in = 3.2808 ft = 1.0936 yd = 0.0006214 mile

Temperature and Pressure Conversion Chart

Temperature Conversions Chart

Degrees	Degrees	Degrees	Degrees	Degrees	Degrees
F (Fahrenheit)	K (Kelvin)	C (Celsius)	F (Fahrenheit)	K (Kelvin)	C (Celsius)
-40	233.15	-40.00	240	513.15	115.56
-20	253.15	-28.89	260	533.15	126.67
0	273.15	-17.78	280	553.15	137.78
20	293.15	-6.67	300	573.15	148.89
40	313.15	4.44	320	593.15	160.00
60	333.15	15.56	340	613.15	171.11
80	353.15	26.67	360	633.15	182.22
100	373.15	37.78	380	653.15	193.33
120	393.15	48.89	400	673.15	204.44
140	413.15	60.00	420	693.15	215.56
160	433.15	71.11	440	713.15	226.67
180	453.15	82.22	460	733.15	237.78
200	473.15	93.33	480	753.15	248.89
220	493.15	104.44	500	773.15	260.00

Pressure Conversions Chart

psi (lbs/ square inch)	kPa (kilo pascals)	bar	atm	mm Hg	psi (lbs/ square inch)	kPa (kilo pascals)	bar	atm	mm Hg
0	0.00	0.00	0.00	0.00	250	1,723.68	17.25	17.01	12,928.69
10	68.95	0.69	0.68	517.15	260	1,792.63	17.93	17.69	13,445.84
20	137.89	1.38	1.36	1,034.30	270	1,861.58	18.62	18.37	13,962.98
30	206.84	2.07	2.04	1,551.44	280	1,930.53	19.31	19.05	14,480.13
40	275.79	2.76	2.72	2,068.59	290	1,999.47	19.99	19.73	14,997.28
50	344.73	3.45	3.40	2,585.74	300	2,068.42	20.68	20.41	15,514.43
60	413.68	4.14	4.08	3,102.89	310	2,137.37	21.37	21.09	16,031.57
70	482.63	4.83	4.76	3,620.03	320	2,206.31	22.06	21.77	16,548.72
80	551.58	5.52	5.44	4,137.18	330	2,275.26	22.75	22.46	17,065.87
90	620.53	6.21	6.12	4,654.33	340	2,344.21	23.44	23.14	17,583.01
100	689.47	6.89	6.80	5,171.48	350	2,413.16	24.13	23.82	18,100.16
110	758.42	7.58	7.49	5,688.62	400	2,757.89	27.58	27.22	20,685.90
120	827.37	8.27	8.17	6,205.77	450	3,102.63	31.03	30.62	23,271.64
130	896.31	8.96	8.86	6,722.92	500	3,447.37	34.47	34.02	25,857.38
140	965.26	9.65	9.53	7,240.07	1,000	6,894.73	68.95	68.05	51,714.75
150	1,034.21	10.34	10.21	7,757.21	1,250	8,618.41	86.18	85.06	64,643.44
160	1,103.16	11.03	10.89	8,274.36	1,500	10,342.10	103.42	102.07	77,572.12
170	1,172.10	11.72	11.57	8,791.50	1,750	12,065.78	120.66	119.08	90,500.81
180	1,241.05	12.41	12.25	9,308.66	2,000	13,789.47	137.90	136.09	103,429.50
190	1,309.99	13.10	12.93	9,825.80	2,250	15,513.15	155.13	153.10	116,358.19
200	1,378.95	13.79	13.61	10,342.95	2,500	17,236.83	172.37	170.11	129,286.88
210	1,447.89	14.48	14.29	10,860.10	2,750	18,960.52	189.60	187.13	142,215.57
220	1,516.84	15.17	14.98	11,377.25	3,000	20,684.20	206.84	204.14	155,144.26
230	1,585.79	15.86	15.66	11,894.39	4,000	27,578.93	275.79	272.18	206,859.01
240	1,654.74	16.55	16.33	12,411.54	5,000	34,473.67	344.74	340.23	258,573.76

Pressure

= 1 atm = 1.01325 x 10 5 N/m 2 (Pa₂) = 101.325 kPa = 1.01325 bars

= 1.01325 x 10 ⁶ dynes/cm ²

^{= 760} mm Hg at 0° C (torr) = 10.333 m H₂O at 4° C

⁼ $14.696 \text{ lbf/in.}^2 \text{ (psi)} = 33.9 \text{ ft H}_2\text{O} \text{ at } 4^{\circ}\text{C}$

^{= 29.921} in Hg at 0°C

Flow Capacities Pressure Drop

Pressure drop in psi (pounds per square inch)/gpm (gallons per minute) for 10 feet of hose (smooth bore) without fittings.

Fluid specification:

Specific gravity = .85; Viscosity = v = 20 centistokes (C.S.), (20 C.S. = 97 S.S.U.).

Hose Pressure Drop

Hose Dash	ı Size →	-0)4	-0)5	-0)6	-0	8	-1	0	-1	2	-16	6	-2	:0	-2	:4	-3	2	-40	-48
Hose I.D. (inches) 🗻	.19	.25	.25	.31	.31	.38	.41	.50	.50	.63	.63	.75	.88	1.00	1.13	1.25	1.38	1.50	1.81	2.00	2.38	3.00
<u> </u>	.25	10	3.1	3.1																			
	.50	19	6	6	2.7	2.7																	
	1	40	12	12	5.5	5.5	2.4																
	2	95	24	24	10	10	4.8	3.5															
	3	185	46	46	17	17	7	5	2.2	2.2													
	4		78	78	29	29	12	8	3	3	1.2	1.2											
	5		120	120	44	44	18	12	4.5	4.5	1.6	1.6	.72										
	8				95	95	39	26	10	10	3.6	3.6	1.4	.60									
	10						59	40	15	15	5.7	5.7	2	1	.55								
	12						80	52	20	20	7.2	7.2	2.6	1.5	.75	.43							
	15							75	30	30	10	10	4.2	2.2	1.2	.67	.38						
	18							107	40	40	15	15	6.3	3	1.5	.70	.55	.35					
te	20								49	49	19	19	8	3.4	2	1.1	.65	.43	.27				
inu	25								72	72	26	26	11	5.5	3	1.6	1	.64	.40	.17			
Gallons per minute	30										34	34	14	7	3.6	2.2	1.3	.80	.52	.22	.14		
s be	35										47	47	19	9.5	5	2.8	1.7	1.1	.70	.27	.18		
lol	40												25	12	6.5	3.4	2.2	1.4	.90	.38	.24		
G	50												36	17	9	5.3	3.3	2	1.3	.54	.35	.15	
U.S.	60												50	23	12	7.5	4.4	2.8	1.8	.75	.45	.20	
	70													31	17	9.3	6	3.8	2.4	1	.65	.30	
	80													38	21	12	7.1	4.6	3	1.2	.76	.34	.11
	90													49	27	15	9	5.9	3.8	1.5	1	.45	.13
	100												<u> </u>		33	19	12	7	4.7	1.9	1.3	.55	.18
	150												<u> </u>		60	36	22	13	8.5	3.4	2.2	1	.33
	200																36	23	15	6	3.9	1.7	.55
	250												<u> </u>				54	33	22	8.5	5.3	2.5	.75
	300												<u></u>					45	29	12	7.5	4	1.1
	400																		51	21	14	6.5	2.2
	500																			32	20	10	3
	800												<u></u>									18	5
	1000																						10

^{*}Pressure drop values listed are typical of many petroleum based hydraulic oils at approximately +100°F (+38°C).

Differences in fluids, fluid temperature and viscosity can increase or decrease actual pressure drop compared to the values listed.

To Convert

U.S. gallons into Imperial gallons multiply U.S. gallons by 0.83267. Imperial gallons into U.S. gallons multiply Imperial gallons by 1.20095. U.S. gallons to litres multiply by 3.785. Litres to U.S. gallons, multiply by 0.2642.

Page	Part Series
J-11	EH066
K-7	EH080 & EH081
K-6	EH084
L-8	EH360
F-5	EH920
B-7	EHA500
B-11	EHA501
B-10	EHA502
E-9	EHB502 & EHB503
D-17	EHC001
D-16	EHC002
D-11	EHC004
D-10	EHC005
G-17	EHC502
E-6	EHF002
E-10, H-10	EHF006
E-8	EHF020
E-7	EHF021
G-11	EHK001
C-7 & G-8	EHK002
G-7	EHK003
G-6	EHK004
C-6	EHK006
C-4	EHK007
C-5	EHK007 Coupling
G-9	EHK010
C-8, G-10	EHK016
G-5	EHM001
G-4	EHM001-Coupling
J-5	EHN004
H-4	EHP001
H-8	EHP002
H-9	EHP003
H-6	EHP007
H-7	EHP009

I-14 EHP500 I-17 EHP501 I-8 EHP502 I-13 EHP503 I-16 EHP504 I-4 EHP506 & EHP507 I-10 EHP519 I-9 EHP521 I-6 EHP522 K-11 EHS001 L-9 EHT005 L-17 EHT301 L-16 EHT303 L-15 EHT305 & EHT306 L-12 EHW001 L-11 EHW003 L-7 EHW005 L-14 EHW012 B-23, L-19 EHW028 L-10 EHW029 L-5 EHW305 J-7 EHW505 J-7 EHW506 K-14 EJ SERIES L-21 FC701 L-23 FC701 & FC702 Fittings L-22 K-15 FK6496 & FK6500 G-16 H0034 D-6 H0060 K-8 H0084 <th>Page</th> <th>Part Series</th>	Page	Part Series
I-17		
I-13	I-17	
I-16	I-8	EHP502
I-4 EHP506 & EHP507 I-10 EHP519 I-9 EHP521 I-6 EHP522 K-11 EHS001 L-9 EHT005 L-17 EHT301 L-16 EHT303 L-15 EHT305 & EHT306 L-12 EHW001 L-11 EHW003 L-7 EHW005 L-14 EHW012 B-23, L-19 EHW028 L-10 EHW029 L-5 EHW505 J-7 EHW506 K-14 EJ SERIES L-21 FC701 L-23 FC701 & FC702 Fittings L-22 FC702 K-15 FK6496 & FK6500 G-16 H0034 D-6 H0060 K-8 H0084 B-20 H0105 B-21 H0106	I-13	EHP503
I-10 EHP519 I-9 EHP521 I-6 EHP522 K-11 EHS001 L-9 EHT005 L-17 EHT301 L-16 EHT303 L-15 EHT305 & EHT306 L-12 EHW001 L-11 EHW003 L-7 EHW005 L-14 EHW012 B-23, L-19 EHW028 L-10 EHW029 L-5 EHW505 J-7 EHW506 K-14 EJ SERIES L-21 FC701 L-23 FC701 & FC702 Fittings L-22 FC702 K-15 FK6496 & FK6500 G-16 H0034 D-6 H0060 K-8 H0084 B-20 H0105 B-21 H0106	I-16	EHP504
I-9	I-4	EHP506 & EHP507
I-6	I-10	EHP519
K-11 EHS001 L-9 EHT005 L-17 EHT301 L-16 EHT303 L-15 EHT305 & EHT306 L-12 EHW001 L-11 EHW003 L-7 EHW005 L-14 EHW012 B-23, L-19 EHW028 L-10 EHW029 L-5 EHW505 J-7 EHW506 K-14 EJ SERIES L-21 FC701 L-23 FC701 & FC702 Fittings L-22 K-15 FK6496 & FK6500 G-16 H0034 D-6 H0060 K-8 H0084 B-20 H0105 B-21 H0106	I-9	EHP521
L-9 EHT005 L-17 EHT301 L-16 EHT303 L-15 EHT305 & EHT306 L-12 EHW001 L-11 EHW003 L-7 EHW005 L-14 EHW012 B-23, L-19 EHW028 L-10 EHW029 L-5 EHW505 J-7 EHW506 K-14 EJ SERIES L-21 FC701 L-23 FC701 & FC702 Fittings L-22 FC702 K-15 FK6496 & FK6500 G-16 H0034 D-6 H0060 K-8 H0084 B-20 H0105 B-21 H0106	I-6	EHP522
L-17 EHT301 L-16 EHT303 L-15 EHT305 & EHT306 L-12 EHW001 L-11 EHW003 L-7 EHW005 L-14 EHW012 B-23, L-19 EHW028 L-10 EHW029 L-5 EHW030 J-6 EHW505 J-7 EHW506 K-14 EJ SERIES L-21 FC701 L-23 FC701 & FC702 Fittings L-22 FC702 K-15 FK6496 & FK6500 G-16 H0034 D-6 H0060 K-8 H0084 B-20 H0105 B-21 H0106	K-11	EHS001
L-16 EHT303 L-15 EHT305 & EHT306 L-12 EHW001 L-11 EHW003 L-7 EHW005 L-14 EHW012 B-23, L-19 EHW028 L-10 EHW029 L-5 EHW505 J-7 EHW506 K-14 EJ SERIES L-21 FC701 L-23 FC701 & FC702 Fittings L-22 FC702 K-15 FK6496 & FK6500 G-16 H0034 D-6 H0060 K-8 H0084 B-20 H0105 B-21 H0106	L-9	EHT005
L-15 EHT305 & EHT306 L-12 EHW001 L-11 EHW003 L-7 EHW005 L-14 EHW012 B-23, L-19 EHW028 L-10 EHW029 L-5 EHW030 J-6 EHW505 J-7 EHW506 K-14 EJ SERIES L-21 FC701 L-23 FC701 & FC702 Fittings L-22 FC702 K-15 FK6496 & FK6500 G-16 H0034 D-6 H0060 K-8 H0084 B-20 H0105 B-21 H0106	L-17	EHT301
L-12 EHW001 L-11 EHW003 L-7 EHW005 L-14 EHW012 B-23, L-19 EHW028 L-10 EHW029 L-5 EHW030 J-6 EHW505 J-7 EHW506 K-14 EJ SERIES L-21 FC701 L-23 FC701 & FC702 Fittings L-22 FC702 K-15 FK6496 & FK6500 G-16 H0034 D-6 H0060 K-8 H0084 B-20 H0105 B-21 H0106	L-16	EHT303
L-11 EHW003 L-7 EHW005 L-14 EHW012 B-23, L-19 EHW028 L-10 EHW029 L-5 EHW030 J-6 EHW505 J-7 EHW506 K-14 EJ SERIES L-21 FC701 L-23 FC701 & FC702 Fittings L-22 FC702 K-15 FK6496 & FK6500 G-16 H0034 D-6 H0060 K-8 H0084 B-20 H0105 B-21 H0106	L-15	EHT305 & EHT306
L-7 EHW005 L-14 EHW012 B-23, L-19 EHW028 L-10 EHW029 L-5 EHW500 J-6 EHW5005 J-7 EHW506 K-14 EJ SERIES L-21 FC701 L-23 FC701 & FC702 Fittings L-22 FC702 K-15 FK6496 & FK6500 G-16 H0034 D-6 H0060 K-8 H0084 B-20 H0105 B-21 H0106	L-12	EHW001
L-14 EHW012 B-23, L-19 EHW028 L-10 EHW029 L-5 EHW030 J-6 EHW505 J-7 EHW506 K-14 EJ SERIES L-21 FC701 L-23 FC701 & FC702 Fittings L-22 FC702 K-15 FK6496 & FK6500 G-16 H0034 D-6 H0060 K-8 H0084 B-20 H0105 B-21 H0106	L-11	EHW003
B-23, L-19 EHW028 L-10 EHW029 L-5 EHW030 J-6 EHW505 J-7 EHW506 K-14 EJ SERIES L-21 FC701 L-23 FC701 & FC702 Fittings L-22 FC702 K-15 FK6496 & FK6500 G-16 H0034 D-6 H0060 K-8 H0084 B-20 H0105 B-21 H0106	L-7	EHW005
L-10 EHW029 L-5 EHW030 J-6 EHW505 J-7 EHW506 K-14 EJ SERIES L-21 FC701 L-23 FC701 & FC702 Fittings L-22 FC702 K-15 FK6496 & FK6500 G-16 H0034 D-6 H0060 K-8 H0084 B-20 H0105 B-21 H0106	L-14	EHW012
L-5 EHW030 J-6 EHW505 J-7 EHW506 K-14 EJ SERIES L-21 FC701 L-23 FC701 & FC702 Fittings L-22 FC702 K-15 FK6496 & FK6500 G-16 H0034 D-6 H0060 K-8 H0084 B-20 H0105 B-21 H0106	B-23, L-19	EHW028
J-6 EHW505 J-7 EHW506 K-14 EJ SERIES L-21 FC701 L-23 FC701 & FC702 Fittings L-22 FC702 K-15 FK6496 & FK6500 G-16 H0034 D-6 H0060 K-8 H0084 B-20 H0105 B-21 H0106	L-10	EHW029
J-7 EHW506 K-14 EJ SERIES L-21 FC701 L-23 FC701 & FC702 Fittings L-22 FC702 K-15 FK6496 & FK6500 G-16 H0034 D-6 H0060 K-8 H0084 B-20 H0105 B-21 H0106	L-5	EHW030
K-14 EJ SERIES L-21 FC701 L-23 FC701 & FC702 Fittings L-22 FC702 K-15 FK6496 & FK6500 G-16 H0034 D-6 H0060 K-8 H0084 B-20 H0105 B-21 H0106	J-6	EHW505
L-21 FC701 L-23 FC701 & FC702 Fittings L-22 FC702 K-15 FK6496 & FK6500 G-16 H0034 D-6 H0060 K-8 H0084 B-20 H0105 B-21 H0106	J-7	EHW506
L-23 FC701 & FC702 Fittings L-22 FC702 K-15 FK6496 & FK6500 G-16 H0034 D-6 H0060 K-8 H0084 B-20 H0105 B-21 H0106	K-14	EJ SERIES
Fittings L-22 FC702 K-15 FK6496 & FK6500 G-16 H0034 D-6 H0060 K-8 H0084 B-20 H0105 B-21 H0106	L-21	FC701
L-22 FC702 K-15 FK6496 & FK6500 G-16 H0034 D-6 H0060 K-8 H0084 B-20 H0105 B-21 H0106	L-23	FC701 & FC702
K-15 FK6496 & FK6500 G-16 H0034 D-6 H0060 K-8 H0084 B-20 H0105 B-21 H0106		Fittings
G-16 H0034 D-6 H0060 K-8 H0084 B-20 H0105 B-21 H0106	L-22	FC702
D-6 H0060 K-8 H0084 B-20 H0105 B-21 H0106	K-15	FK6496 & FK6500
K-8 H0084 B-20 H0105 B-21 H0106	G-16	H0034
B-20 H0105 B-21 H0106	D-6	H0060
B-21 H0106	K-8	H0084
	B-20	H0105
	B-21	H0106
G-14 H0319	G-14	H0319

D	Boot Costs
Page -7	Part Series H0327
D-18	H0345
D-20	H0346
G-12	H0347
G-12 G-15	H0349
G-13 E-4	H0350
L-4 -11	H0363
L-6	H0364
l-12	H0369
J-8	H0372
5-0 Н-5	H0377
D-15	H0378
L-13	H0378 & H0307
E-5	H0384
E-13	H0413
l-15	H0436
G-13	H0521
D-9	H0523
D-7	H0554
D-8	H0599
D-14	H0615
J-9	H0616
D-12	H0661
E-14	H1066
<u> </u>	H115 & H116
l-5	H1193
L-18	H1196
E-17	H1531
D-22	H1561
B-24	H1571
E-12	H160
B-13	H1776 & H177
B-18	H1812
D-21	H1941 & H1942

B-19

H1982 & H1981

Page	Part Series
B-22	H1987
B-15	H201
B-16	H265
B-17	H275
E-11	H285
L-20	H345
J-4	H5751 & H5752
B-9	H6002
B-6	H6008
B-5	H6009
K-12	H6027
D-13	H8359
J-13	H8811
F-4	H900
l-18	H901
K-9	H9568
J-10	H9603
E-16	H9610
B-8	H9622
E-15	H9673
K-10	H9682
J-12, K-13	H969
D-19	H9699
B-12	H9949

Eaton Terms and Conditions

Standard Terms and Conditions of Sale

These terms and conditions of sale are between the Buyer and the Eaton affiliate selling the products or services (hereinafter referred to as "products") to Buyer (hereinafter referred to as "Seller") 1. Quotations. Unless otherwise indicated on the quote, written quotations by Seller shall expire automatically 90 days after the date appearing on the quotation unless Seller receives and accepts Buyer's purchase order within that period. Prior to the expiration date any quotation is subject to change by Seller at any time upon verbal or written notice to Buyer.

- 2. Acceptance of Purchase Orders. Notwithstanding any contrary language in Buyer's purchase order, each purchase order shall be subject to acceptance by an authorized employee of Seller and each transaction shall be governed exclusively by these Terms and Conditions of Sale. Such acceptance is expressly limited to these Terms and Conditions of Sale, and any additional or different terms proposed by Buyer are automatically rejected unless expressly assented to in writing by an authorized employee of Seller. All purchase orders accepted by Seller are deemed to be sales for commercial Buyers and shall not, unless plainly and prominently stated on the face of the purchase order, be considered a sale to any federal, state, provincial or municipal governmental entity either domestic or foreign. No contract shall exist except as hereinabove provided.
- 3. Price Changes. Prices are subject to change to the prices in effect at the time of delivery. Seller reserves the right to make any corrections to prices quoted due to clerical errors or errors of omission. In the event of any design, specification or ordered quantity changes representing a price increase, Buyer will be notified and afforded an opportunity to confirm
- 4. Delivery. Lead times are for reference only and are subject to change. Design and/ or specification changes are subject to review for possible adjustments to delivery. Order quantities subject to scheduled delivery dates must be mutually agreed upon.
- 5. Taxes. Any and all sales, use, or other permissible taxes assessed upon any sale or products sold shall be added to the purchase price of the products.
- 6. Payment Terms. Payment terms are net 30 days from date of invoice if Seller has approved Buyer's credit.
- 7. Packaging. The cost of standard bulk packaging for shipment in the United States and Canada is included in Seller's price. Additional charges may be imposed for special domestic packaging, overseas packaging, or special marking performed at Buyer's request and agreed to by Seller.
- 8. Shipment Terms. Unless Seller agrees otherwise, all shipments shall be freight collect F.O.B. origin (shipping point). Seller shall also be entitled to impose additional charges for the completion, at Buyer's request, of forms with respect to shipping. Unless otherwise agreed, shipment may be made by lots of reasonable commercial size as Seller deems appropriate.
- 9. Title and Risk of Loss. Risk of loss or damage in transit shall be borne entirely by Buyer at all times after the products are delivered to the carrier for shipment. However, the right to stop delivery in transit shall remain with Seller until payment in full has been received by Seller.
- 10. Delays or Default in Delivery. Seller shall have no liability to Buyer for Seller's delay or default in delivery due to strikes, secondary boycotts, riots, wars, accidents, fires, floods, explosions, vandalism, government embargoes, priorities or regulations, transportation delays, shortages of labor, fuel, materials, supplies, power, transportation facilities or tooling capacity or other similar or dissimilar causes beyond Seller's reasonable control. Under no circumstances shall Seller have any liability for penalties or other consequential damages of any kind resulting in whole or in part from Seller's delay in delivering, or failure to deliver, any products to Buyer as agreed.
- 11. Intellectual Property Infringement. With respect to all products manufactured to Buyer's specifications, Buyer shall indemnify and hold Seller harmless from and against any and all loss, cost, expense, claims, demands, suits and judgments arising from actual or alleged infringement of any third party intellectual property right. With respect to all other products sold by Seller, Seller shall defend any suit or proceeding brought against Buyer on claim that such product, or any part thereof, directly infringes any third party intellectual property right, provided that Seller is notified promptly in writing and given all necessary information, assistance and authority to defend the same. Seller shall pay all damages and costs awarded against Buyer as a result thereof. If as the result of such direct infringement, the court enjoins the use of any product, or part thereof, in the manner intended by Seller, Seller

shall at its sole expense and option: (a) procure for Buyer the right to continue using said product or part; (b) replace such product or part with a non- infringing product or part; (c) modify said product or part so that it becomes non-infringing; or (d) remove said product or part and refund its purchase price and transportation costs. Seller shall have no further liability for actual or alleged patent infringement except as provided herein.

- 12. Design and Technical information. Seller claims proprietary rights in the items and information associated with this order. Drawings and technical information are issued in confidence for engineering information and mutual assistance only and may not be publicly disseminated, reproduced or used by Buyer without Seller's prior written consent and shall be returned upon the earlier of Seller's written request or when its purpose has been served.
- 13. Warranty. Seller's warranty is set forth in Seller's Warranty Policy Number M-HYOV-TB001-E, which can be accessed on the Eaton Hydraulics Product Literature website www.eaton.com/hydraulics/warranty. THE WARRANTY IS BUYER'S EXCLUSIVE REMEDY AND SELLER HEREBY EXPRESSLY DISCLAIMS ALL OTHER WARRANTIES, EXPRESS OR IMPLIED, INCLUDING THE IMPLIED WARRANTY OF FITNESS FOR A PARTICULAR PURPOSE. Seller's warranty shall constitute the sole remedy of Buyer and the sole liability of Seller.
- 14. Cancellation. Changes and/or cancellations to existing schedules or orders are subject to Seller's acceptance and any applicable cancellation charges (and possible increase in per piece price due to reschedules). Cancellation charges will be determined by the type of product and the stage of completion. Cancellation charges for special products will be based on the selling price less amounts saved at the time of cancellation. Seller will accept temporary holds on orders for rescheduling purposes for a period not to exceed 30 days. If at that time a reschedule is not received, Seller reserves the right to recommence shipments in accordance with the original schedule or cancel the order.
- 15. Returns. No products shall be returned to Seller, whether for inspection, repair, replacement, or any other reason, without prior written approval from Seller. Products and parts must be returned in new or like new condition with complete identification in accordance with Seller's instructions or the shipment may not be accepted. All returns must be sent to Seller freight prepaid F.O.B. destination unless otherwise instructed. Where written authorization has been obtained to return products and parts for reasons beyond warranty, a restocking charge of twenty five percent (25%) and any additional transportation charges are applicable.
- 16. Minimum Order. Minimum order amount is \$100.00.
- 17. Remedies. Any lawsuit or legal claim for breach of this order must be brought within one year after the breach occurs.
- 18. Currency. Unless otherwise indicated on the invoice, all payments are to be made in United States dollars.
- 19. Governing Law. The terms and conditions of this agreement shall be construed according to the laws of the state of Ohio.
- 20. Limitation of Liability. THE REMEDIES OF THE BUYER SET FORTH IN THESE TERMS AND CONDITIONS OF SALE ARE EXCLUSIVE AND ARE ITS SOLE REMEDIES FOR ANY FAILURE OF SELLER TO COMPLY WITH ITS OBLIGATIONS HEREUNDER. NOTWITHSTANDING ANY PROVISION IN THESE TERMS AND CONDITIONS OF SALE TO THE CONTRARY, IN NO EVENT SHALL SELLER BE LIABLE IN CONTRACT, WARRANTY, IN TORT (INCLUDING NEGLIGENCE OR STRICT LIABILITY) OR OTHERWISE FOR DAMAGE TO PROPERTY OR EQUIPMENT OTHER THAN PRODUCTS SOLD HEREUNDER, LOSS OF PROFITS OR REVENUE, LOSS OF USE OF PRODUCTS OR ANY ASSOCIATED EQUIPMENT, COST OF CAPITAL, COST OF SUBSTITUTE EQUIPMENT, FACILITIES OR SERVICES, DOWNTIME COSTS, DELAYS, CLAIMS OF CUSTOMERS OF THE BUYER OR OTHER THIRD PARTIES OR ANY SPECIAL, INDIRECT, INCIDENTAL OR CONSEQUENTIAL DAMAGES WHATSOEVER, REGARDLESS OF WHETHER SUCH POTENTIAL DAMAGES ARE FORESEEABLE OR IF SELLER HAS BEEN ADVISED OF THE POSSIBILITY OF SUCH DAMAGES. THE TOTAL CUMULATIVE LIABILITY OF SELLER ARISING FROM, CONNECTED WITH, RESULTING FROM OR RELATED TO THESE TERMS AND CONDITIONS OF SALE WHETHER THE CLAIMS ARE BASED IN CONTRACT, WARRANTY, IN TORT (INCLUDING NEGLIGENCE OR STRICT LIABILITY) OR OTHERWISE, SHALL NOT EXCEED THE PRICE OF THE PRODUCT ON WHICH SUCH LIABILITY IS BASED.

Eaton Industrial Hose 1750 Hardeman Lane Cleveland, TN 37312 Tel: 1-800-833-3837 FAX: 1-952-974-7513 www.eaton.com/hydraulics Eaton Hydraulics Group Europe Route de la Longeraie 7 1110 Morges Switzerland Tel: +41 (0) 21 811 4600 Fax: +41 (0) 21 811 4601

Eaton Hydraulics Group Asia Pacific Eaton Building No.7 Lane 280 Linhong Road Changning District, Shanghai 200335 China Tel: (+86 21) 5200 0099 Fax: (+86 21) 2230 7240

